## Bite Reporting and Rabies Control FAQ

A Manual for Animal Control Agencies and Shelters By Veterinary Public Health (2019)









# Let's keep in touch!

Los Angeles County Department of Public Health Veterinary Public Health



Veterinarian on call: Monday-Friday, 8am-5pm

Call us with your questions about rabies, bite reporting, animal diseases, disease reporting, etc.

Address: 313 N. Figueroa St., Room 1127, Los Angeles CA 90012

Email: vet@ph.lacounty.gov

Tamerin Scott, DVM, MPH, DACVPM

Website: http://publichealth.lacounty.gov/vet

Bookmark this page for quick access to all reporting forms: publichealth.lacounty.gov/vet/Forms.htm

<u>Veterinary staff:</u>	<u>Field staff:</u>	Office staff:		
Karen Ehnert, DVM, MPVM, DACVPM Director	Rosa Arredondo	Yulya Ghazaryan		
Jamie Middleton, DVM, MS, MPH	Cornelious Chisom	Thomas Baiz		
Associate Director	Stacy Christianson	Marlon Chavez-Campos		
Emily Beeler, DVM, MPH, DACVPM	Radhika Desai	Thelma Mitchell		
Cynthia Chan, DVM	Mark Rubalcava			
Michelle Chang, DVM, MPH	Rafael Sepulveda	Health Educator:		
Mellissa Jae, DVM	Donald Theus	Christina Johnson		



#### **TABLE OF CONTENTS**

BITE REPORTS (UPDATED 2019) – PLEASE DISCARD OLD VERSIONS AND USE THESE INST	EAD
Animal bites to humans	2
DOMESTIC VS. WILD MAMMAL	
BAT SUBMISSION FORM	
WHERE TO FIND ONLINE FILLABLE BITE REPORTS/DISEASE REPORTING FORMS	
EXAMPLE OF A COMPLETED ANIMAL BITE TO HUMAN REPORT FORM (HOME QT)	
EXAMPLE OF A COMPLETED ANIMAE BITE TO HOMAIN REPORT FORM (IMPOOND)	
EXAMPLE OF A COMPLETED BAT SUBMISSION FORM	
SPECIMEN COMMUNICATION LOG	10
BITE REPORTING AND RABIES CONTROL	11
HUMAN BITTEN BY AN ANIMAL FLOWCHART	14
DOMESTIC ANIMAL BITTEN BY ANOTHER MAMMAL	15
PREPARING A SPECIMEN FOR RABIES TESTING	16
FAQ ABOUT SPECIMENS FOR RABIES TESTING	17
ANIMAL BITES AND RABIES RISK IN LOS ANGELES COUNTY	18
FAQ ABOUT RABIES AND BITE REPORTING	19
REPORTABLE VS. NON-REPORTABLE INCIDENTS	20
FAQ ABOUT REPORTABLE ANIMAL BITES TO HUMANS	
FAQ ABOUT DOMESTIC VS. WILD MAMMAL INCIDENTS	
BATS AND RABIES IN LOS ANGELES COUNTY	
FAQ ABOUT BAT EXPOSURES TO HUMANS AND ANIMALS	25
ANIMAL QUARANTINE LENGTHS MADE EASY	27
FAQ ABOUT RABIES QUARANTINE OF ANIMALS	28
TRANSFER OF QUARANTINE PERMIT APPLICATION (180 DAY QUARANTINE)	31
CHECKLIST FOR APPLICANT	
CHECKLIST FOR SHELTER/VETERINARIAN	36
WHEN TO VACCINATE AN ANIMAL FOR RABIES	37
FAQ ABOUT RABIES VACCINATION	38
CDPH COMPENDIUM OF U.S. LICENSED ANIMAL RABIES VACCINES (UPDATED 2019)	40
CALIFORNIA COMPENDIUM OF RABIES CONTROL AND PREVENTION	43
TEST YOUR RABIES CONTROL KNOWLEDGE	63



#### VETERINARY PUBLIC HEALTH-RABIES CONTROL PROGRAM

TEL: (213)-288-7060 Email to: vet@ph.lacounty.gov



publichealth.lacounty.gov/vet

#### ANIMAL CONTROL AGENCIES

Use this form to report animals suspected of being rabid, even if no bite occurred. If there was no bite, write "None" in the PERSON BITTEN section.

	PERSON BITTEN													
Victim name (last	and firs	t)				Date o	f Birth		Addres	ss (numbe	er, street,	city and	zip)	
Victim phone num	nber			Reported	by:								Reporter	phone number
Date bitten	Date bitten Time bitten Address where bitten (if no addre							e to pu	t city aı	nd zip cod	le)		Body loc	cation bitten
Harris and American														
How bite occurre	d	(explain)	)											
Date Treated		Hamitali	nod.			Tweete	d be							Phone number
Date Treated		Hospitali  YES		0		Treate	eu by							r none number
Type of treatmen	<u> </u>													
Type of treatmen														
							ANIN	// A T						
Owner Name (las	t and fir	st)				1				ber, street	city and	zip)		
		,								,		1,		
Phone Number		Т	ype of	animal								Desc	ription of	'animal (sex, color)
			Dog Cat l	Breed Breed			Other	r						
Animal Impound	ed	Anima	l Shelte	er			Cage # Impound #							
☐ YES ☐ NO	<b>,</b>													
Was animal taker	ı to a cliı	nic for tre	atment	If yes,	provide clini	c addres	s in this	space	•					
☐ Yes ☐ No	)													
Current Rabies V	accinati	on?	]	Date Vaccin	nated		Animal sterilized?							
☐ Yes ☐ No							☐ Ye	es 🗌	No [	☐ Not ve	rified			
Animal licensed?			•	Licens	e number		Expira	ation d	ate		City	or coun	ty license	d in
☐ Yes ☐ No														
Animal Died?	Eu	ıthanized'	?			]	If Eutha	nized,	give rea	ason:				
☐ Yes ☐ No		Yes [	No	Date										
Specimen pre	Specimen prepared and ready for rabies testing?   Yes   No   Not applicable													
Remarks:														
Agency taki	Agency taking report:													
Date					Time			Fa	xed:	☐ ye	s $\square$	No	In	itials



#### **VETERINARY PUBLIC HEALTH – RABIES CONTROL PROGRAM**

Tel. (213) 288-7060 EMAIL TO: vet@ph.lacounty.gov

publichealth.lacounty.gov/vet



## DOMESTIC ANIMAL vs. WILD MAMMAL INCIDENT REPORT FORM

	DOMESTIC ANIMAL – PET INFORMATION									
Owner last name		(	Owner first name		Owner ad	ldress. Number	and street		City an	d zip code
Owner area code &	phone		Species		Breed			Sex	Age	
			□ Dog □ Ca	nt						
Date bitten	Time bitten		Reported by					Reporte	er area code & p	phone number
Address where bitte	en. Numb	er and	l street	Ci	ity and zip	code		Type of injury to domestic animal		
A	: T	loto r	assimated major to	aantaat rriith rriildi	1; fo.		· · · · · · · · · · · · · · · · · · ·		Determediate	1-6
	Animal vaccinated prior to contact with wildlife: Animal vaccinated after coming contact with wildlife? Animal vaccinated after coming contact with wildlife?							into contact w	ed after coming ith wildlife:	
☐ Yes ☐ No						☐ Yes ☐ No				
Domestic animal in	npounded? A	nima	1 Shelter							ıthanized?
$\square_{\mathrm{Yes}} \square_{\mathrm{No}}$	$_{ m os}$ $\square$ $_{ m No}$						$\square$ Yes $\square$	No		
Was animal taken to vet? Name of Veterinary Hospital Address, city and zip										
☐ Yes ☐ No										
Current location of	animal:									
Home address			eterinary clinic list			Other				
		W]	ILDLIFE IN	FORMATI	ON (aı	nimals other tha	ın dog or ca	at)		
Type of wild anima	1				V	Wild animal disposition	:			
Coyote Sl	cunk Raccoo	n 🗌	Bat Other (e	explain)		Left area/not locate	d Appeared	l sick	Captured/des	troyed/died
			_		-	_	_			
Wild animal specin	nen prepared for i	abies	testing?	Location of wil	d animal	specimen (clinic or she	lter)	Da	ate euthanized	Time
l les l No	☐ Not applicat	ne								
M. Cur			. 11			T 10 C 11	1 : 1/26 1	. 11 )		
Veterinary Clinic o	r Animal Control	Ager	ncy taking report:			Impound# of wil	d animal (if appl	icable)		
Address of Veterina	ary Clinic or Anii	nal C	ontrol Agency							
	,		,							
Comments:										
		Sul	bmit a copy	of the anima	al's ral	bies certificate(				_
							Initia			
Report by:					Da	ite taken:	Faxe	d by		Date:











## COUNTY OF LOS ANGELES - DEPARTMENT OF PUBLIC HEALTH VETERINARY PUBLIC HEALTH PROGRAM



313 N. Figueroa St, #1127, Los Angeles, CA 90012 Tel: (213) 288-7060 email: vet@ph.lacounty.gov Hours: Monday - Friday 8am to 5pm website: www.publichealth.lacounty.gov/vet

#### **BAT SUBMISSION FORM**

#### **INSTRUCTIONS:**

- ➤ All bats submitted to animal shelters/veterinary clinics must be reported to Public Health immediately. Complete form with as much information as possible.
- > DO NOT DECAPITATE bat specimen.
- > Refrigerate bat after it is deceased. DO NOT FREEZE.

Phone Date bat reported to Public Health								
Staff me	ember / ACO		В	at Impound	#			
Person	who found the ba	t. Name			_ Phone			
When /	where was the ba	t found? Date ba	at found					
Name o	f business (if applic	cable)						
Address								
Type of	location where bat	found (check one)	):					
		□ Park □	•					
	☐ Busines	ss 🗆 School 🗆	Other:					
Details o	of bat encounter. De	escribe how the bat v	was found, and	where on the	property			
Was the	e bat found (check capture/pickup	one) □ Indoors*	or 🗆 Outdo	oors?				
Was the	e bat found (check	one) □ Indoors* Method us	or □ Outdo	oors? bat				
Was the Time of When car	e bat found (check capture/pickup	one)   Indoors*  Method use  (check one)	or □ Outdo sed to capture Alive** or	oors? bat De	ad?			
Was the Time of When co	e bat found (check capture/pickupaptured, was the bat with bat. Did any	one) □ Indoors*  Method use at (check one) □ /	or □ Outdo sed to capture Alive** or s have potentia	oors? bat De	ad?			
Was the Time of When car	e bat found (check capture/pickupaptured, was the bat with bat. Did any	one)   Indoors*  Method use  (check one)	or □ Outdo sed to capture Alive** or s have potentia	oors? bat De	ad?			
Was the Time of When contact (check of *List all )	e bat found (check capture/pickup aptured, was the bat with bat. Did any one)	one) □ Indoors*  Method use at (check one) □ // people or animals es* □ No	or □ Outdo sed to capture Alive** or have potentia □ Unknown	oors? bat De	ad? ontact with bat	1?		
Was the Time of When contact (check of *List all )	e bat found (check capture/pickupaptured, was the bat with bat. Did any one)	one) □ Indoors*  Method use at (check one) □ // people or animals es* □ No	or □ Outdo sed to capture Alive** or have potentia □ Unknown	oors? bat De	ad? ontact with bat	1?		
Was the Time of When contact (check of	e bat found (check capture/pickup aptured, was the bat with bat. Did any one)	one) □ Indoors*  Method use at (check one) □ // people or animals es* □ No	or □ Outdo sed to capture Alive** or have potentia □ Unknown	oors? bat De	ad? ontact with bat	1?		
Was the Time of When contact (check of *List all )	e bat found (check capture/pickup aptured, was the bat with bat. Did any one)	one) □ Indoors*  Method use at (check one) □ // people or animals es* □ No	or □ Outdo sed to capture Alive** or have potentia □ Unknown	oors? bat De	ad? ontact with bat	1?		

# Need more forms?

All VPH reporting forms can be found online in fillable PDF format. Save time by typing in the fields, then email directly to <a href="mailto:vet@ph.lacounty.gov">vet@ph.lacounty.gov</a>.

Bookmark this page for quick access to all reporting forms: publichealth.lacounty.gov/vet/Forms.htm

\*\*\*Please note - all of the forms were updated in 2019. Discard all previous versions of the forms and ensure all staff are using the forms from the website or in this manual.\*\*\*

# EXAMPLE OF A COMPLETED FORM - DOG BITE TO HUMAN - HOME QUARANTINE



### VETERINARY PUBLIC HEALTH-RABIES CONTROL PROGRAM

TEL: (213)-288-7060 Email forms to: vet@ph.lacounty.gov publichealth.lacounty.gov/vet



#### ANIMAL CONTROL AGENCIES

Use this form to report animals suspected of being rabid, even if no bite occurred. If there was no bite, write "None" in the PERSON BITTEN section

Ose till	13 101111 (	ose this form to report animals suspected of being rabid, even in the occurred. If there was no bite, write in the renson bit ren section.										
						PERSO	N BIT	TEN				
Victim name (last	and fire	st)				Date of B	irth	Address (number, s	street, city an	nd zip)		
Doe, Ja	ane					7/4/20	010	1234 Americ	cana St,	Los An	geles, CA 90012	
Victim phone num	ıber			Reported	by:					Reporter	phone number	
323-55	5-0	000				er - Jennifer Doe 3					-555-0000	
Date bitten	_	bitten					_	ut city and zip code)		Body location bitten		
10/2/2019	9a			34 Am	ericana	St, Lo	s An	geles, CA 9	0012	Fac	е	
How bite occurred (explain)												
Victim wa	Victim was playing with dog unsupervised and the dog lunged and bit her in the face.											
Date Treated		Hospitali	zed			Treated by	y				Phone number	
10/2/201	9	X YES	□ N	0		Kais	er Pe	rmanente L	os Ang	eles	213-111-2222	
Type of treatment												
Wound	ca	re, s	titch	nes								
	ANIMAL											
Owner Name (last and first)  Address (number, street city and zip)												
Doe, Jennifer 1234 Americana St, Los Angeles, CA 9001												
Phone Number		T	ype of a	nimal Breed Chil	nuahua						animal (sex, color)	
323-555-	000		Cat I			🗆 o	ther		F	emal	e, White	
Animal Impounde	ed	Anima	l Shelte	r			Cage #			Impound #		
☐ YES 🗹 NO	ı											
Was animal taken  Yes No		nic for tre	atment	If yes,	provide clinic	address in	this spac	e.				
Current Rabies V	accinati	ion?		Date Vaccir		Aı	nimal ster	rilized?				
Yes 🗌 No				8/7/2	2018	×	Yes [	☐ No ☐ Not verifi	ed			
Animal licensed?			•		e number	Ez	xpiration	date		ınty licensed		
ĭ Yes □ No				Y2	2468	(	6/30	/2020	LAC	DAC	C	
Animal Died?	E	uthanized	?					l, give reason:				
☐ Yes 🔀 No		Yes 🔀	(No 1	Date		N	/A					
Specimen prepared and ready for rabies testing?   Yes   No   Not applicable												
Remarks:												
Agency taking report: LACDACC Baldwin Park												
Agency taki	ng re	port: L	.AC	DAC	C Bal	awın	Par	K		1		
Date 10/3	3/2	019			Time 1	0am	Fa	xed: yes	⊠ No	In	itials MJ	

Form (H-1561) agencies Rev. 3/2015 EB

2015

## **EXAMPLE OF A COMPLETED FORM -DOG BITE TO HUMAN - DOG IMPOUNDED AT SHELTER**



### VETERINARY PUBLIC HEALTH-RABIES CONTROL PROGRAM

TEL: (213)-288-7060 Email form to: vet@ph.lacounty.gov publichealth.lacounty.gov/vet



#### ANIMAL CONTROL AGENCIES

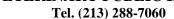
ose this form to report animals suspected of being fabild, even if no bite occurred. If there was no bite, write in one in the PERSON BITTEN section.														
						PERS	SON	BIT	TEN					
Victim name (last a	nd fir	st)				Date of	Birth	l	Address (number,	street, city	and zip)			
Doe, Jo	hn					5/15/	/200	0	5555 Alph	abet L	n, Do	wney, CA 90242		
Victim phone numb					rted by:						_	ter phone number		
562-444				Se								2-444-5555		
Date bitten		bitten						_	it city and zip code)	0046		Body location bitten		
10/2/19   10pm   4321 Muffin Ln, Downey, CA 90242   Right hand								ght hand						
How bite occurred (explain)														
Victim tried to pick up the dog who was hit by a car. The dog was painful and bit his hand.														
Date Treated		Hospital				Treated	d by					Phone number		
10/2/19		☐ YES	×Ν	0		Kai	iser	Pe	rmanente D	owne	y ER	562-111-0000		
Type of treatment														
Wound	ca	re												
						A	NIN	<b>IAL</b>	ı					
Owner Name (last a	and fir	rst)					A	Addre	ss (number, street ci	ty and zip)				
Stray														
Phone Number		7	Type of	animal	German Shephe	erd				]	Description	of animal (sex, color)		
			□ Cat		Johnan Griophi					Male, Brn/black				
Animal Impounded	1	Anima	al Shelte	er			Cage # Impound #							
X YES □ NO			owr	_					Q143		A18	97654		
Was animal taken t	to a cli	nic for tre	eatment		ves, provide clin			_		*				
XYes ☐ No					Downey	/ Ve	teri	ina	ry Clinic	ER				
Current Rabies Vac	ccinat	ion?	]	Date Va	ccinated		Anima	al ster	ilized?					
☐ Yes 🔀 No							☐ Y	es 🗆	No 🛛 Not verifi	ied				
Animal licensed?				Lic	ense number		Expir	ation o	date	City or o	county licer	nsed in		
☐ Yes 🔀 No														
Animal Died?	E	uthanized	?		10/0/40				, give reason:	_				
☐ Yes 🔀 No	Þ	₹ Yes □	No	Date	10/2/19	_   3	Sev	ver	e injuries	s fror	n HB	SC		
Specimen prep	ared	and rea	dy for	rabie	s testing?	Yes		No	☐ Not applie	cable				
Remarks: Dog was euthanized at Downey Vet Clinic and then transported to LACDACC Downey. Specimen is decapped and in VPH fridge.														
Agency taking report: DOWNey														
Date 10/3/19 Time 8						3am		Fa	xed: yes	N N	<b>o</b>	Initials MJ (#444)		

Form (H-1561) agencies Rev. 3/2015 EB

2015

# EXAMPLE OF A COMPLETED FORM - RACCOON VS. CAT - HOME QUARANTINE -RACCOON DIED AND IMPOUNDED/PREPARED FOR RABIES TESTING

**VETERINARY PUBLIC HEALTH – RABIES CONTROL PROGRAM** 



Email form to: vet@ph.lacounty.gov

publichealth.lacounty.gov/vet



## DOMESTIC ANIMAL vs. WILD MAMMAL INCIDENT REPORT FORM

			DOM	IESTIC ANIMA	4L – I	PET INFORMATION				
Owner last name			Owner first name		wner ad				City and	zip code
Smith		-	leff	45	567 C	andy Ln, Palmdale, C	A 93550			
Owner area code &	phone		Species		eed		Se	ex	Age	
661-444-5555	5		□ Dog ☑ Ca	t D	SH		M	1	5 yrs	
Date bitten	Time bitten		Reported by				R	eporter area c	ode & pl	none number
10/5/2019	10am		Owner				6	661-444-5555		
Address where bitte	en. Num	ber and	l street	City	and zip	code	T	ype of injury	o domes	tic animal
4567 Candy L	n, Palmdale	e, CA	93550				W	Vounds on	body	
Animal vaccinated contact with wildlif		Date v	accinated prior to o	contact with wildlife	e:	Animal vaccinated after com- contact with wildlife?	ing into			d after coming th wildlife:
Yes  No	e?	6/20	/2017 (3 yrs)			• Yes No		10/5/		in whame:
Domestic animal in	npounded?	Anima	l Shelter			Impound #		Was ar	nimal eu	thanized?
Yes • No								☐ Ye	s • 1	No
Was animal taken to	o vet?	Name	of Veterinary Hosp	oital		Address, city and zip				
Palmdale Vet Clinic 4880 Lucky Ave, Palmdale. CA 93350										
Yes    No  Current location of	animal:									
✓ Home address			eterinary clinic liste	od abaya		Other				
Figure 3 Home address					)N (2	nimals other than do	og or cat	)		
Type of wild anima	ıl	**.	ILD LII L II.			Vild animal disposition:	of or car	)		
☐ Coyote ☐ Sl	cunk 🗹 Racco	oon 🗌	Bat  Other (e	explain)		☐ Left area/not located ☐	Appeared sid	ck 🗹 Captu	red/dest	royed/died
Wild animal specin	nen prepared for	r rabies	testing?	Location of wild a	animal :	specimen (clinic or shelter)		Date euth	anized	Time
✓ Yes ☐ No			C							
				Palmdale sh	neiter					
Veterinary Clinic o	r Animal Contro	ol Ageı	ncy taking report:			Impound# of wild anima	al (if applica	ble)		
Palmdale she	elter					A6618877				
Address of Veterina	ary Clinic or Ar	nimal C	ontrol Agency							
38550 Sierra	Hwy, Palm	dale	93550							
Comments:			. 0	,						
Cat killed skun	к during alt	ercat	ion. Skunk im	pounded and	deca	oped - in VPH fridge.				
Submit a copy of the animal's rabies certificate(s), if available										
-	00.1					0/5/2019	Initials			10/5/2019
Report by:	CO MJ #44	14				te taken:	Faxed			Date:







2013

5/2013



### \*\*EXAMPLE OF A COMPLETED FORM\*\*



## COUNTY OF LOS ANGELES - DEPARTMENT OF PUBLIC HEALTH VETERINARY PUBLIC HEALTH PROGRAM

313 N. Figueroa St, #1127, Los Angeles, CA 90012 Tel: (213) 288-7060 email: vet@ph.lacounty.gov Hours: Monday - Friday 8am to 5pm website: www.publichealth.lacounty.gov/vet

#### **BAT SUBMISSION FORM**

#### **INSTRUCTIONS:**

- > All bats submitted to animal shelters/veterinary clinics must be reported to Public Health immediately. Complete form with as much information as possible.
- > DO NOT DECAPITATE bat specimen.
- > Refrigerate bat after it is deceased. DO NOT FREEZE.

\*\*EXAMPLE OF A COMPLETED FORM - BAT INSIDE OF A HOUSE WITH 2 PEOPLE AND 2 DOGS INSIDE

Reporting Agency. She	elter/Clinic NameCastai	С		
818-000-0000 Phone	Date bat repor	ted to Public Heal	7/ th	4/2019
Staff member / ACO	ACO Tom #007	Bat Impound #	#	A1888911
Person who found the	Bruce Wayne			040 444 4444
When / where was the	bat found? Date bat found_	7/3/201	19	
Name of business (if app	olicable)n/a			
1234 Address	56 Park Ave, Santa Clarita, 9	1384		
Type of location where b  √ Hom  □ Busi				
	Describe how the bat was found			Data can formal alimpia a to
	m in the morning and was not se		ргоропу _	
Was the bat found (chec	ck one) ✓ Indoors* or □	Outdoors?		
Time of capture/pickup _	8am Method used to ca	pture batSna	ake tongs	, thick gloves, bucket
When captured, was the	bat (check one)	or 🗆 Dea	ıd?	
	ny people or animals have po ′Yes* □ No □ Unkr		ntact with	bat?
*List all persons and pets	that had direct contact with the	bat <u>or that were in</u>	doors with	h the bat.
Names:	Addresses:		Phone:	
Jennifer Doe	123456 Park Ave, Santa Clarita	a, 91384	818-222	2-2222
Jane Smith (friend staying over)	7890 Elm St, San Francisco, 91	980	909-33	
2 dogs "Jack" & "Jill" - Dobermans	- sleep inside the house 123456 Park	Ave, Santa Clarita, 913	B4 Owne	er - Jennifer - 818-222-2222
·	aff who had contact with the ba	t (e.g. during eutha	nasia, if a 213-288-7	,
Nama(s).		Dhono:		

## COUNTY OF LOS ANGELES - DEPARTMENT OF PUBLIC HEALTH VETERINARY PUBLIC HEALTH PROGRAM

## **VPH/Shelter Rabies Control and Specimen Communication Logs**

SHELTER STAFF LOG					VPI	H STAFF OI	NLY			
Date	Shelter Staff Name	Impound Number	Impound Date	Species	5	Specimen prepared for rabies testing	Bite Report emailed to VPH	Date of pick up by VPH	VPH Staff Initials	VPH Site Visits
				☐ Dog ☐ Cat ☐ Bat	☐ Bird ☐ Other	☐ Yes ☐ No	☐ Yes ☐ No			□ VPH Site Visit Only
				□ Dog □ Cat □ Bat	☐ Bird ☐ Other	☐ Yes ☐ No	☐ Yes ☐ No			□ VPH Site Visit Only
				□ Dog □ Cat □ Bat	☐ Bird ☐ Other	☐ Yes ☐ No	☐ Yes ☐ No			□ VPH Site Visit Only
				□ Dog □ Cat □ Bat	☐ Bird ☐ Other	☐ Yes ☐ No	☐ Yes ☐ No			□ VPH Site Visit Only
				☐ Dog ☐ Cat ☐ Bat	☐ Bird ☐ Other	☐ Yes ☐ No	☐ Yes ☐ No			☐ VPH Site Visit Only
				□ Dog □ Cat □ Bat	☐ Bird ☐ Other	☐ Yes ☐ No	☐ Yes ☐ No			☐ VPH Site Visit Only
				□ Dog □ Cat □ Bat	☐ Bird ☐ Other	☐ Yes ☐ No	☐ Yes ☐ No			☐ VPH Site Visit Only
				□ Dog □ Cat □ Bat	☐ Bird ☐ Other	□ Yes □ No	☐ Yes ☐ No			□ VPH Site Visit Only

## **Bite Reporting and Rabies Control**

#### **POINTS TO REMEMBER**

- By law, the following must be reported to VPH immediately:
  - Animal bites to humans (except rodents, rabbits, birds, reptiles)
  - o Domestic animal bitten by wild mammal
  - All potential or confirmed bat exposures to humans or animals
  - o Animals suspected of being rabid
- Teach your staff how to properly submit a specimen for rabies testing
- Booster rabies vaccinations in pets exposed to wildlife (protocol below)

#### **BACKGROUND**

In the 1920s-1940s, hundreds of rabid dogs were diagnosed each year in LA County. The risk of rabies from dogs and cats is now far lower because of widespread vaccination and licensing of pets. However, rabies persists locally in bats. Bats are the main carrier of rabies in Southern California. Skunk variants of rabies are currently found in Santa Barbara County and Northern California. Bats, skunks, foxes, raccoons, coyotes, **and even opossums** are all considered potential sources of rabies, based on California and national rabies data. In addition, each year many dogs are imported into the US from countries where the canine variant of rabies still exists (see pg 20).

#### REPORTING BITES AND RABIES SUSPECT ANIMALS

- Anyone with knowledge of a bite is legally mandated to report to VPH, including veterinarians and their staff. Report the following to VPH immediately:
  - Mammals, domestic or wild, that bite a human (see form on pg 58)
  - Domestic mammals (pets or livestock) that come into contact with wildlife (see form on pg
     59)
  - Neurologic animals suspected of being rabid (use form on pg 58)
  - Bites from rabbits, squirrels, rats, mice, gophers and other rodents are NOT reportable

#### **RABIES VACCINATION**

- The State of California mandates rabies vaccination for dogs, but not for cats. However, some localities require rabies vaccination and/or licensing of cats. (See pg 24).
- The *minimum* age dogs may receive their first rabies vaccination in CA is **three** months of age.



#### **QUARANTINE**

- Quarantines of owned animals are usually overseen by VPH at the animal's home
- Quarantines may be completed at shelters or veterinary practices (costs may be incurred at owner's expense)
- Location transfers of quarantined animals are not allowed except in rare circumstances and with prior approval from VPH.

#### **QUARANTINE - MAMMALS BITING PEOPLE**

- Any DOMESTIC animal that bit a person must be quarantined and observed for clinical signs of rabies by VPH staff. This is true <u>regardless</u> of the rabies vaccination status of the biting animal. The animal is under quarantine until VPH staff issues a Quarantine Release Notice.
  - o For specific quarantine periods, please see the summary flowchart (pg 16)
  - If animal bit a human DO NOT vaccinate animal for rabies during the quarantine period
- Domestic biting animals **are not to be euthanized until after the quarantine period** without prior permission from VPH staff
- If the domestic animal is gravely ill or injured, it may be euthanized during the quarantine period for humane reasons without prior permission. In such cases, the head of the animal must be submitted appropriately for rabies testing (see pg 18).
- Captive exotic mammals that have bitten a human are quarantined at their facility for at least 30 days (e.g. zoo, marine mammals, etc.)

#### **QUARANTINE - DOMESTIC MAMMALS BIT BY WILDLIFE**

- Whenever possible, the wild animal should be humanely euthanized, prepared and submitted to VPH for rabies testing
  - o If the wild mammal tests negative for rabies, no quarantine of the domestic animal is required.
  - o If the wild mammal is not tested or tests positive for rabies, the domestic animal must be quarantined.
- Quarantine length of the animal depends on its rabies vaccine status at the time of the bite.
  - o For specific quarantine periods, please see summary flowchart (pg 17)
  - o If domestic mammal is bit by wildlife and is current on rabies vaccination at the time of the bite, booster immediately, even if the rabies vaccine is not due
  - If domestic mammal is bit by wildlife and is NOT current on rabies vaccination at the time of the bite, VPH recommends vaccinating immediately post-bite
  - If domestic mammal is bit by wildlife and has NEVER had a rabies vaccination, VPH recommends the Texas protocol: vaccinate immediately after bite, again at week 3 and again at week 8 post-bite.



#### **NEUROLOGIC ANIMAL SUSPECTED OF BEING RABID**

- Isolate the animal and contact our office immediately
- REPORT incident using a Bite Report Form (use form on pg 58 even if no bite occurred)

#### **RABIES TESTING**

- Rabies testing is conducted by the Public Health Lab
- For rabies specimen preparation instructions see pg 18
- Specimen preparation, including decapitation, must be performed by the facility submitting the sample. Only rabies-vaccinated staff should perform decapitations. Exception: Bats are NOT to be decapitated.
- Please complete the appropriate form and call our office to arrange a specimen pickup for rabies testing
- Whenever possible, any WILD mammal that has bitten a human shall be humanely euthanized, prepared and submitted for rabies testing.

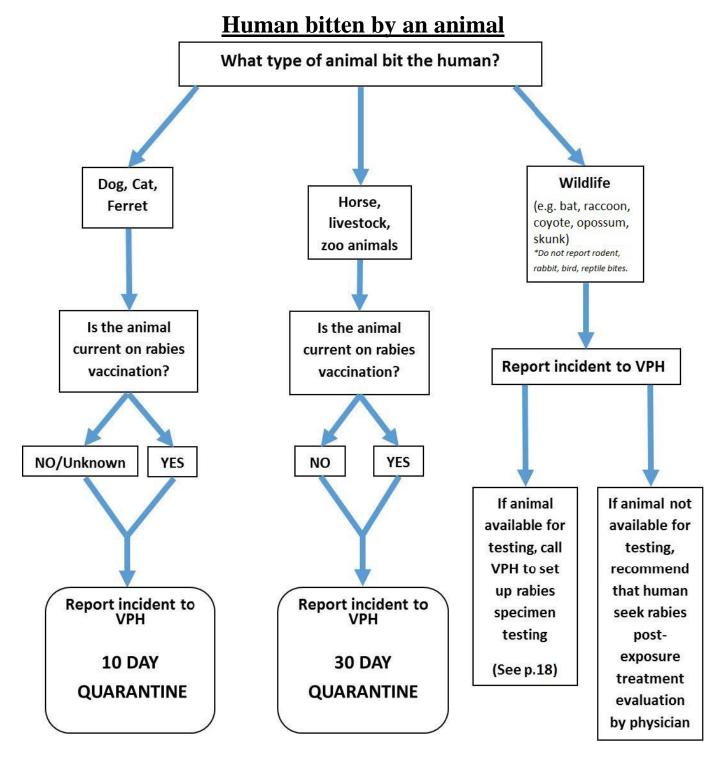
#### **BATS**

- Any bat that may have had a potential exposure to humans or animals must be reported and tested (e.g. on sidewalk, found in public area, outside a home or business)
- If a bat is found inside the home, near a child or sleeping person it must be reported and tested for rabies, even if a bite is not visualized (see form on pg 60)
- Bites from bats can be very small, painless and go unnoticed.
- If clients call to report a bat or bring in a bat to your clinic please collect their name and contact information because VPH will need to speak with them. Then provide them with the following information:
  - o If you see a dead, sick or injured bat OR there is a bat that may have bitten a person or animal, do not touch it or release it. Call your local animal control agency for assistance (see pg 19 for list of local animal control agencies).

#### **RESOURCES**

California Compendium of Rabies Control and Prevention, 2012 (see page 65)

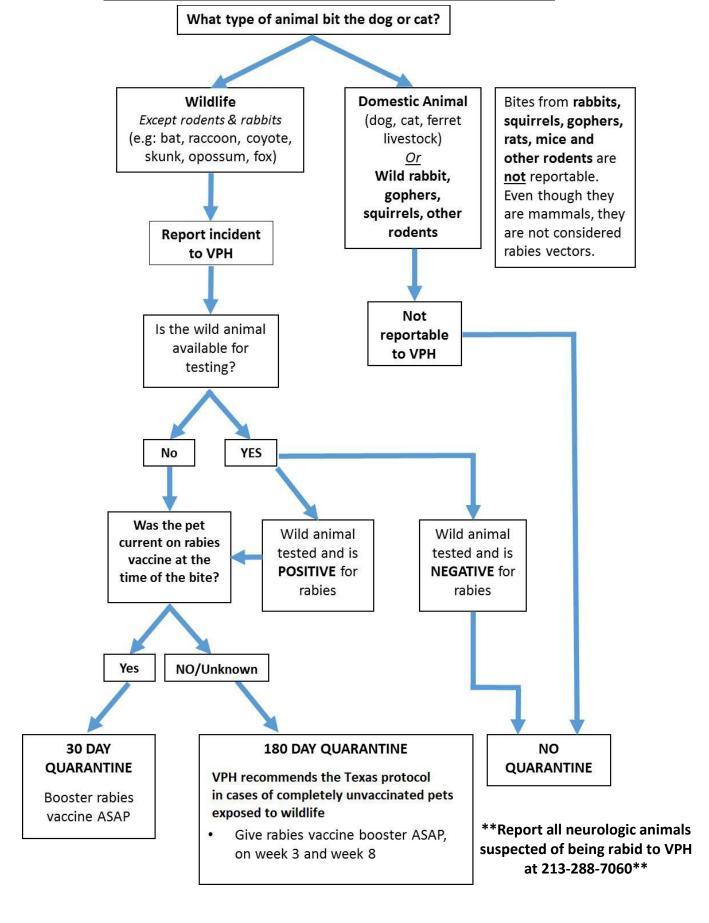




- Healthy animals that bit a human are not to be euthanized during the quarantine period.
- Gravely ill or injured animals that are euthanized during the quarantine period due to humane reasons must be tested for rabies.
- If a pet bit a human and was not up to date on the rabies vaccine at the time of the bite, do NOT vaccinate the pet until after the quarantine period.
- Bites from rodents, rabbits, birds and reptiles are not reportable to VPH
- Report all neurologic animals suspected for being rabid to VPH at (213) 288-7060



## Domestic animal bitten by another mammal





## PREPARING A SPECIMEN FOR RABIES TESTING

Note: Healthy animals may not be euthanized during the quarantine period.

Specimens that are inappropriately packaged or missing the appropriate reporting form will be rejected from the Public Health Lab. It will be the responsibility of the veterinary clinic to pick up the specimen and resubmit it immediately.

#### STEP 1 Dogs/cats/wildlife must be decapitated, except bats

• Do not decapitate a bat! Submit it as a whole body.

### STEP 2 Apply flea/tick spray to the specimen

#### STEP 3 Specimen must be wrapped in absorbent paper and double-bagged

- Only one specimen per bag (do not place more than one bat in a bag)
- The specimen and blood should not be visible through the bag
- Place into a box or an opaque container

### STEP 4 Securely affix appropriate reporting form to the specimen container

- Impound cards or cage cards are not acceptable
- Do not leave paperwork resting on top or beneath a specimen

## STEP 5 Place specimen into the fridge (do not freeze)

- Do not place specimens next to food/vaccines
- Check the fridge temperature to ensure that it is working (unrefrigerated/decomposed specimens may be untestable)

## STEP 6 Email/fax the reporting form to VPH (Note 'Pick up' in the top corner)

## STEP 7 Call VPH for pick-up

- If you notice a specimen in the fridge for a few days, please call again for pick-up
- Phone 213-288-7060
- Email vet@ph.lacounty.gov
- Fax 213-481-2375



## **Specimens for Rabies Testing**

## Why do I have to decapitate specimens for rabies testing?

Never decapitate a bat – always submit the whole body for testing. Do not handle a bat anymore than is necessary.

Specimens needs to be decapitated because the Public Health Lab does not have the capacity to store or handle entire bodies. Only the brain is tested for rabies.

### How do I properly prepare a specimen for rabies testing?

Follow the step-by-step process as shown in the document, "Preparing a specimen for rabies testing".

- Do not store specimens in the freezer
- Specimens go in the VPH fridge, not the general shelter fridge
- If you notice that we haven't picked up a specimen, call us to remind us

## Can I just attach an impound card to a specimen?

No. The full bite report or bat submission form must be attached to every rabies specimen in the fridge. Impound cards do not carry the information that VPH needs when testing and relaying the results to affected parties. Securely attach the correct form to the specimen (tape, staple, inside pocket) – do not leave the form resting on top of or below a specimen. An unlabeled specimen in the fridge is not acceptable.

## **ANIMAL BITES & RABIES RISK**

## **Recommendations for Los Angeles County**

Not all animal bites need to be reported to the Los Angeles County Department of Public Health. Bites from some animals pose greater risk for rabies infection than others.



## **HIGH RISK**

#### REPORT TO PUBLIC HEALTH IMMEDIATELY

**BATS: URGENT!** Report any bite or exposure immediately.

**SICK DOGS, CATS**: Report bite if animal has abnormal behavior consistent

with rabies (aggression, drooling, neurologic trouble).

**FOREIGN DOGS**: Report if bite occurred in a country where dog

rabies exists.

**SICK WILDLIFE**: Report bite if animal (coyotes, raccoons, skunks)

has abnormal behavior consistent with rabies.



### **MODERATE RISK**

These are not urgent cases — Report bite online to Vet Public Health. **WILDLIFE**: Healthy, with normal behavior (coyotes, raccoons, skunks).



## **LOW RISK**

These are not urgent cases — Report bite online to Vet Public Health. **LOCAL DOGS, CATS**: Healthy, with normal behavior.



### NOT REPORTABLE

**SQUIRRELS, RABBITS, RODENTS, BIRDS, SNAKES**: Bites from these animals are not reportable because they do not spread rabies.

## REPORTING ANIMAL BITES TO PUBLIC HEALTH

**Phone**: (213)288-7060 - Monday - Friday, 8am-5pm **Online**: Fill out and submit reporting form at

### www.publichealth.lacounty.gov/vet/biteintro.htm

- Always report details about the biting animal, including current location if known.
- If the biting animal is available, quarantine/testing it for rabies will help determine if the victim needs treatment.

The rabies risk in LA County may shift over time. Other counties may have different rabies risks.

## Rabies and Bite Reporting FAQ

## What needs to be reported to VPH?

These incidents are legally reportable to us:

- Animal bites to humans (except bites from squirrels, rabbits, rodents, birds, reptiles)
- Domestic animal bitten by wild mammal
- Bat exposures to humans/animals potential or confirmed
- Animals suspected of being rabid

# What is the best way to get in touch with VPH/ask questions/submit reports/ask for quarantine releases?

- Call us at 213-288-7060 to speak to someone in person M-F, 8am-5pm. Or email us at vet@ph.lacounty.gov.
- Emails sent directly to one inspector or veterinarian may not be answered if that person is not in the office.

## Where can I find copies of the reporting forms?

Blank forms are found inside this binder and are also available on our website at: <a href="http://publichealth.lacounty.gov/vet/Forms.htm">http://publichealth.lacounty.gov/vet/Forms.htm</a>

### Who is responsible for reporting bites?

The law says that anyone with knowledge of a bite should report it.



## Reportable vs. Non-reportable



## **REPORTABLE**

- Bites to humans, from:
  - Dogs
  - Cats
  - Wildlife
  - Ferrets
  - Any mammal... (except if listed in next column)
- Bites to pets from:
  - Wildlife
- Scratches (from tooth) from animals

## **NOT REPORTABLE**

- Bites to humans, from:
  - Rodents (mice, rats, squirrels,...)
  - Rabbits
  - Non-mammals: birds, snakes, etc.
- Bites between domestic animals:
  - Dogs vs dog
  - Cat vs cat
  - Dog vs cat
- Scratches (from paw) from animals

### **Animal Bites to Humans**

### If a rabid animal scratches me, should I be concerned?

Rabies is spread by bites that penetrate the skin. If a rabid animal scratches you with its tooth, that is considered to be a bite. However if an animal scratches you with its paw/nail, that is not how rabies is transmitted or spread.

### What should I do when an animal bites me?

- Wash the wound immediately with soap and water
- Then go seek medical attention if needed
- Report the bite to VPH
- Call VPH with questions about the rabies risk of the incident
- Seek rabies PEP if recommended by VPH/your doctor

### Are all animal bites reportable?

All animal bites to humans are reportable except for bites from rodents, squirrels, rabbits, birds and reptiles. Bites from opossums are reportable.

### If a bite happened more than 10 days ago, do I still need to report it?

Yes, no matter when the bite happened, all bites are to be reported. Even if the quarantine period has passed.

### If the victim of the bite is a minor/child, do I record their information?

Yes, always put accurate information for the victim. Information about the minor's parent/guardian can be placed in the 'Reporter' field or in the comments.

### **Domestic animals (pets) bitten by wild mammal**

My dog was not up to date with his rabies vaccination (it was late by just two days) when he got into a fight with a raccoon. How long is his quarantine period?

Domestic animals bitten by wild mammals that are <u>not up to date</u> with their rabies vaccination at the time of the incident are quarantined for 180 days.

Domestic animals bitten by wild mammals that are <u>up to date</u> with their rabies vaccination at the time of the incident are quarantined for <u>30 days</u>.

# The dog killed the raccoon during the fight and the raccoon's body is sitting in the owner's yard. What should animal control do?

If the wild mammal is available for testing, impound the raccoon body, decapitate the specimen and place it into the VPH fridge for pick-up. Attach the domestic v. wild mammal report form to the specimen. Call VPH for pick-up. VPH will have the raccoon specimen tested for rabies. If it comes back rabies negative, the dog does not have to be quarantined. If the raccoon come back rabies positive the dog will be quarantined for 180 days since he was not up to date with his rabies vaccination at the time of the fight.

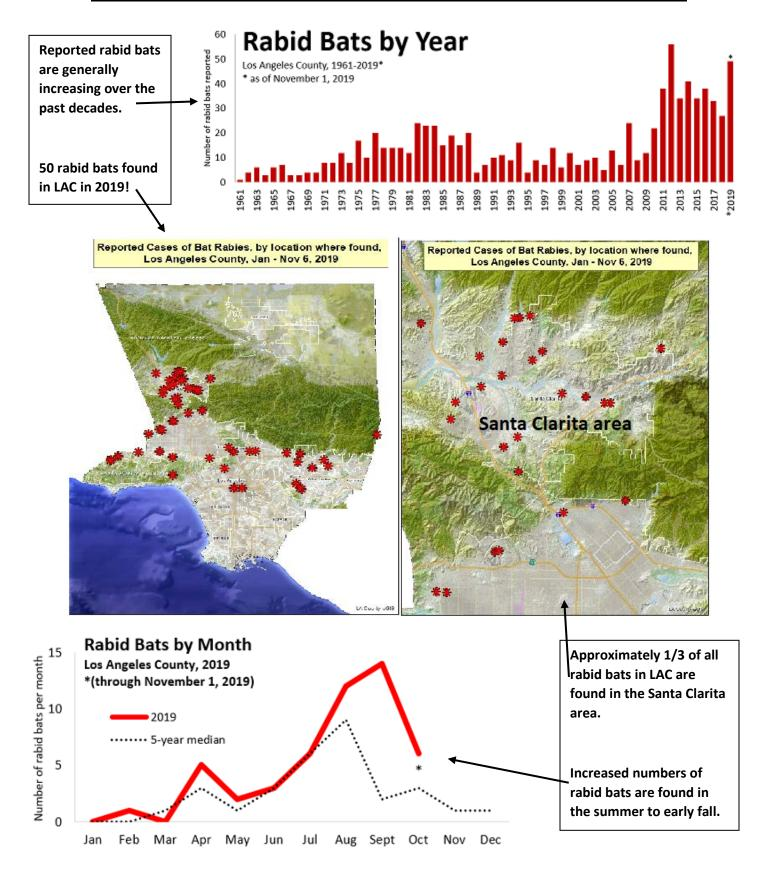
# I have a stray cat that was bitten by a coyote and needs to complete a 180 day quarantine at the shelter. What are my options?

If the cat has never had a rabies vaccination before, follow the Texas protocol: Booster the rabies vaccination immediately after the incident, then again 3 weeks post-incident, and again 8 weeks post-incident. After the Texas protocol has been completed, consider Medical Foster of the cat (foster out to a home to complete the remainder of the quarantine). Fill out the appropriate forms then contact VPH. An inspector will ensure the home is suitable for quarantine. The animal remains the property of the shelter and must always be transported by the shelter ONLY. After the quarantine period is complete, the cat can be released to the foster or adopted out.

# This owned dog was up to date with his rabies vaccination at the time of the fight with an opossum. The opossum ran away. What should I do?

- 1. Fill out the domestic vs wild mammal report form
- 2. Quarantine the dog for 30 days (at home or at shelter if owner surrenders it)
- 3. Booster the rabies vaccination after the incident (even in this case where the dog was up to date already).

### **Bats and Rabies in Los Angeles County - 2019**



For up-to-date information about rabid bats in LAC visit: <a href="http://publichealth.lacounty.gov/vet/">http://publichealth.lacounty.gov/vet/</a>

### **Bat Exposures to Humans and Animals**

### Why are bats so important in terms of rabies?

Bats are the number one source of rabies in Southern California. An encounter with a bat (finding one inside your house or handling one with bare hands) poses a high risk of contracting rabies in LA County. Pets may also play with or get bitten by bats and contract the disease – then risking the family or humans around that pet. Bat teeth are also very small and a bite may go unnoticed if someone is sleeping or incapacitated. Children may not always report that they found and/or touched a bat. The majority of deaths from rabies in the USA are caused by bat bites and exposures, particularly when a bat is inside the house and a bite was never reported.

# I received a call that a bat was found inside the house but appears healthy, should I let them release it?

No. A bat inside a house is a high rabies risk. You cannot tell if a bat has rabies just by observing it. Bats have very small teeth and bites are not always noticeable. Sleeping or incapacitated people or children may not be woken by a bat bite. A full interview should be completed to identify all persons or animals that could have been exposed. The bat should be safely collected by animal control and submitted to VPH for testing. If the bat is rabies negative then no further treatment is needed. If the bat is rabies positive, all people exposed will need rabies treatment, and all animals in the house will need to be quarantined. If rabies treatment is not started in a timely manner, the disease can be fatal.

# The bat was found dead outside of the house. Should the person just throw it away?

No. All bats that could have had exposure to people or animals or that are acting abnormally (out during the day time, not moving away from people/animals, sitting on the ground, found dead) should be collected by animal control and submitted to VPH for testing.

### How should I handle a bat?

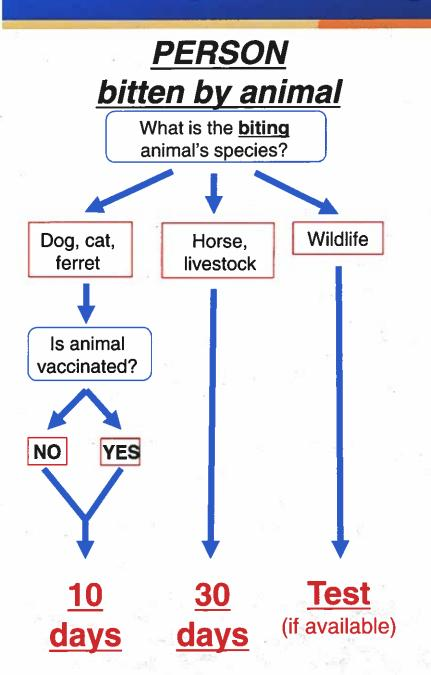
Never handle a bat with bare hands. Use tools, thick gloves or objects to safely move a bat into a box/bucket with a lid. After impounding it at the shelter, +/-humane euthanasia, package it up properly and place it into the VPH fridge immediately. Bats that are not properly refrigerated may be too decomposed for testing.

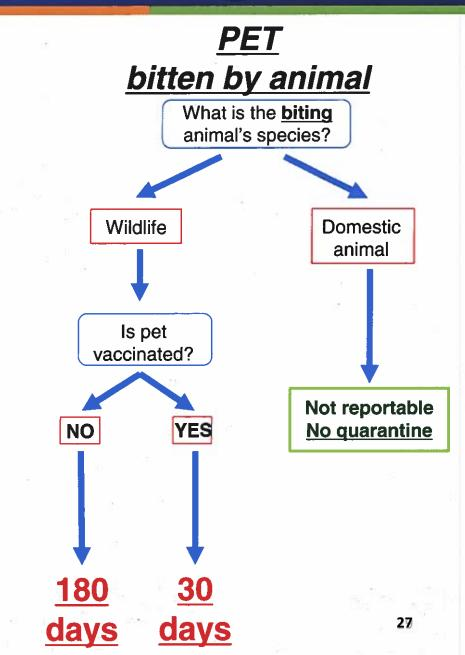
### Should all bats that people find be tested?

If a bat is outside and acting normally (flying, active at night) and did not have exposure to humans or animals, it does not need to be tested. Bats are protected wildlife and should not be harassed or harmed. Bats have roosts where the babies reside until they can fly away and leave the roost (usually in October). Often times, bats will roost in a tree or small opening around a house. Bats should never be exterminated since it is illegal to harm them. Instead, if bats are roosting around a home or business, a professional bat exclusion service should be used to exclude (close off) the roosting areas after the babies have flown away. Bats found in houses and those acting abnormally (out during the day, not flying away from humans, not moving on the ground, etc) that could have exposed humans or animals should be tested. Call VPH with questions if you are not sure.

# Animal quarantine lengths made easy







### **Rabies Quarantine**

### When does quarantine of an animal start?

It starts the day of the bite. Even if the day of the bite is a weekend or holiday.

### Where can animals be quarantined?

Most quarantines are done at home. Quarantines are done at the shelter if the animal was stray at the time of the bite or is surrendered by the owner. Quarantines can also be done at a vet clinic while under treatment.

### How do I know when an animal is released from quarantine?

The inspector covering your shelter will release it from quarantine either in person, on the phone or by email. If you have questions about an animal under quarantine, call VPH at 213-288-7060.

### How do I know that an animal is under quarantine?

A red sign is placed on the kennel to warn others that the animal is under rabies quarantine and should not be handled and should not have access to bite people or other animals.

### I noticed something odd with a dog/cat under quarantine. What should I do?

Notify VPH immediately if any of the following happens to an animal under quarantine:

- Animal dies or becomes ill
- Animal is euthanized
- Animal changes location (surrendered animal impounded changing it from home QT to shelter QT)

# If the dog or cat that bit someone is up to date with their rabies vaccination, do they still have to be quarantined?

Yes. All animals that bite humans, regardless of rabies vaccination status are to be quarantined. Except for non-reportable cases (birds, reptiles, rodents, rabbits, squirrels).

### When can I euthanize an animal that bit a human?

Healthy dogs/cats cannot be euthanized during the 10 day quarantine period after biting a human. VPH must grant permission for cases where the animal is to be euthanized early. Only gravely ill or injured animals may be euthanized during the quarantine period (eg – hit by car) without VPH permission. If the animal dies or is euthanized before the end of quarantine, the specimen must be decapitated and submitted for rabies testing.

### What is medical foster?

Some animals that are quarantined for long periods of time (180 days) may be eligible for medical foster (outside of the shelter). Pets should have received a rabies booster or the Texas protocol prior to being fostered out. Remember that fostered animals are still the responsibility of the shelter for transport, and cannot be adopted out until released from quarantine by VPH. See the package in this binder for the applicable forms. Call VPH with questions.

A stray dog is hit by car and a good Samaritan tries to pick up the dog but gets bit in the process. The dog is impounded by animal control but needs to be euthanized for irremediable suffering. What should I do?

- 1. Fill out the <u>animal bite to human</u> reporting form and email to VPH.
- 2. Be sure to <u>include the info that the dog was euthanized</u> the same day that it bit the person.
- 3. <u>Decapitate</u> the dog specimen that was euthanized and place into the <u>VPH</u> <u>fridge</u> for pick-up.
- 4. VPH will test the dog specimen for rabies. If it comes back rabies positive, VPH will contact the victim and let them know to start rabies treatment.

Any animal that dies or is euthanized DURING the quarantine period MUST be tested for rabies.

A stray cat bit someone that was petting him on the sidewalk. The cat was impounded and the 10 day quarantine was started from the date of the bite. The next day after impound, the cat's owner arrives at the shelter to claim her cat. Can you release this cat to the owner?

No. Animals under quarantine at the shelter cannot be released until the quarantine has been completed. They cannot be transferred to a home quarantine. A cat may be transferred to a vet clinic for care if needed but must remain at the vet clinic or return to the shelter immediately to finish out the quarantine.



# COUNTY OF LOS ANGELES DEPARTMENT OF PUBLIC HEALTH VETERINARY PUBLIC HEALTH PROGRAM

Tel. (213) 288-7060 Email: vet@ph.lacounty.gov



### TRANSFER OF QUARANTINE PERMIT APPLICATION

### SHELTER TO MEDICAL FOSTER FOR PET EXPOSURE 180 DAY QUARANTINE

Shelter requesting transfer of dog or cat in 180 day quarantine after potentially being exposed to rabies (e.g. wildlife contact) and has completed the required rabies vaccination schedule:

Animal Shelter Information	
Shelter Name:	
Address:	
Phone number:	
Shelter Manager:	
Animal To Be Transferred To Medical Foster Location For Remainder Of Quarantine	
Shelter Impound #:	
VPH Case #:	
Animal Description (species/breed/sex/color markings):	
Dog License # and City:	
Rabies Vaccination Date(s):	
Date of Proposed Transfer:	
Medical Foster Location	
Name of Medical Faster Individual.	
Name of Medical Foster Individual:	
Phone Number:	
Email:	
Name of Foster Facility (if applicable):	
Address Where Animal will be Housed During Entire Remainder of Quarantine:	

I	, the medical foster for which the above stated animal will
	(Medical Foster Name)
cor	tinue the established quarantine, understand and agree to the following:

- a) Prior to the transfer of said animal, this facility/home in which the animal will continue the established quarantine will be inspected by Veterinary Public Health staff to ensure that the facility is suitable to medically foster and maintain the established quarantine on said animal.
- b) During the established quarantine and at the end of the quarantine, the facility/home is subject to and will make itself available for multiple announced and unannounced inspections by Veterinary Public Health and the Animal Shelter.
- c) The Animal Shelter is responsible for the proper transportation of the said animal to the new medical foster quarantine location. The medical foster individual is not permitted to transport the animal to and from the Animal Shelter.
- d) Animals transferred to medical foster care facilities remain under the shelters authority during the quarantine period (e.g. transfer of ownership is not allowed).
- e) The designated medical foster individual shall abide by all state and local laws with respect to quarantined animals for rabies observation. This includes:
  - a. Quarantined animals must be confined to the premises indicated above at all times unless the animal must go to a veterinarian for medical care.
  - b. Shall have no contact with any other animal or the public during the quarantine period.
- f) The designated medical foster individual will immediately contact by phone (213-989-7060) and email if after hours (<a href="mailto:vet@ph.lacounty.gov">vet@ph.lacounty.gov</a>) Veterinary Public Health if the health status of the said animal changes anytime during the quarantine period.
- g) At any time if the designated medical foster individual cannot maintain the quarantine on the said animal, that individual will immediately contact Veterinary Public Health and the original Animal Shelter. The Animal Shelter is responsible for transporting the animal back to the original Animal Shelter to complete the established quarantine.
- h) This agreement may not be amended or modified without written approval of Veterinary Public Health management. If any of the above regulations are not followed, the medical foster individual and facility will no longer be approved for medical foster quarantine transfers in the future. In addition, legal action may be taken, depending on the circumstances.

I,, shelter manager of	•	
(Shelter Manager)	(Shelter Name)	
Understand and agree to the following:		

- a) Animals quarantined for 6 months must receive 3 rabies booster vaccines prior to the transfer. Rabies booster should be given at day 0, 3 weeks, and 8 weeks from the day of contact with wildlife. Quarantined animals must be quarantined in the Animal Shelter for a minimum of 10 weeks (2 weeks post the 3<sup>rd</sup> vaccine) to be considered for the option of being transferred to a different facility.
- b) Animals transferred to medical foster care facilities remain under the shelters authority during the quarantine period (e.g. transfer of ownership is not allowed).
- c) The Animal Shelter is responsible for the proper transportation of the said animal to the new quarantine facility.

- d) The Animal Shelter will abide by all state and local laws with respect to quarantined animals for rabies observation.
- e) This agreement may not be amended or modified without written approval of Veterinary Public Health management.
- f) If the new quarantine facility cannot maintain the quarantine or does not abide by the laws and regulations for rabies quarantine animals, this Animal Shelter will be required to return the animal for the remainder of the quarantine period. Depending on the circumstances, further such transfers may no longer be approved for animals at the shelter.

l, , vet	terinarian of				
(Shelter Veterinarian)	(Shelter Name)				
Understand and agree to the following:					
enderstand and agree to the rono wing.					
a) The quarantined animal has received weeks from the day of contact with	ived 3 rabies booster vaccines given at day ith wildlife.	0, 3 weeks, and 8			
•					
•	physically examined and is cleared to con				
Medical Foster Individual (Print Name)	Medical Foster Individual (Signature)	Date:			
Animal Shelter Manager (Print Name)	Animal Shelter Manager (Signature)	Date:			
Shelter Veterinarian (Print Name)	Shelter Veterinarian (Signature)	Date:			

For L	Local Health Department Use Only	
	Location inspection completed by VPH	
	Approved	
	Not approved	
	If not approved, provide reason:	
Veter	rinary Public Health Program Director Signature:	Date:

\*\*Completion of this checklist does not guarantee approval of a quarantine transfer by Veterinary Public Health. It is the responsibility of the shelter to submit the original application to VPH and wait for notification of approval/denial from VPH before transporting an animal under quarantine.\*\*

Animal	ID: Animal Name:	Species:	Sex:	Age:
Med	ical Foster Checklist for App	<u>licant</u>		
	Facility/home will be inspected by Veteri approval  O Homes not suitable to continue qu	•		
	Facility/home will be subject to and avail the end of quarantine  O Multiple announced and unannou done	able for regular ins	pection thr	oughout and at
	The shelter is responsible for all transport foster quarantine location)	tation of the anima	al (to and fr	om the medical
	The medical foster individual is not perm shelter	itted to transport t	he animal t	o and from the
	Animals transferred to medical foster fac (transfer of ownership/adoption is not al			r's authority
	The medical foster individual will abide b quarantine	y all state and loca	l laws with	respect to rabies
	Quarantined animals are confined to the veterinarian for medical care	premise at all time	es unless go	ing to the
	Quarantined animals will have no contac period	t with other anima	ls or the pu	blic during the Q1
	<ul> <li>This animal must be the only anim</li> <li>Do not take the animal to dog parl facilities, etc.</li> </ul>		daycare, gr	ooming/training
2	Medical foster individual will contact VPI vet@ph.lacounty.gov after hours) if the I during quarantine	• •		
;	Medical foster will contact VPH immedia animal. The shelter will transport the ani quarantine.	•		
	If any portion of quarantine is violated, t		ndividual wi	ll no longer be

\*\*Completion of this checklist does not guarantee approval of a quarantine transfer by Veterinary Public Health. It is the responsibility of the shelter to submit the original application to VPH and wait for notification of approval/denial from VPH before transporting an animal under quarantine.\*\*

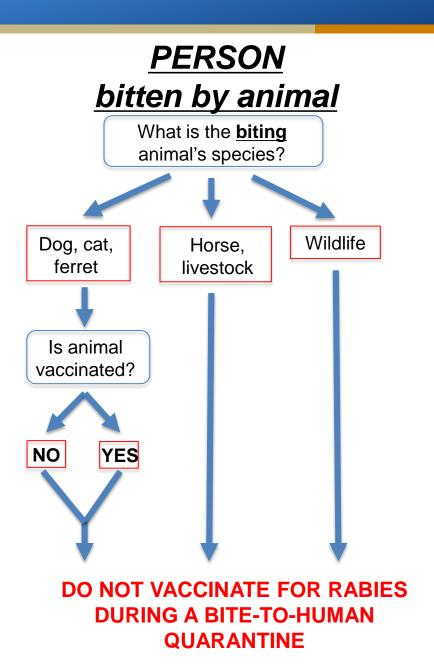
### **Medical Foster Checklist for Shelter**

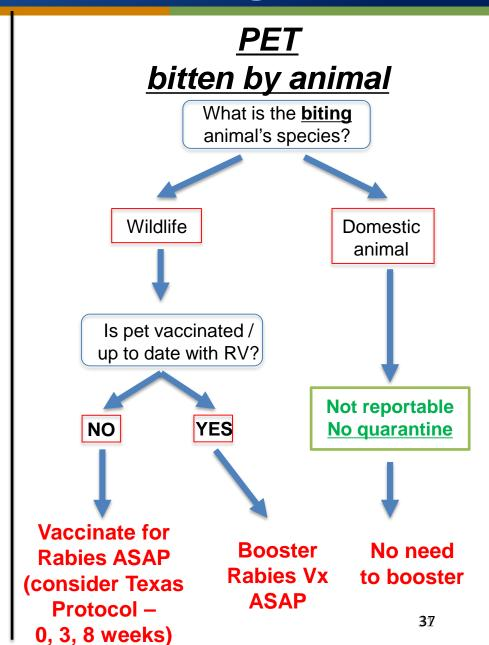
	3 rabies boosters given prior to transfer
	o 0 weeks
	o 3 weeks
	<ul> <li>8 weeks from the day of contact with wildlife/bite from wildlife</li> </ul>
	Complete 10 weeks of quarantine at the shelter (2 weeks past the 3 <sup>rd</sup> rabies vaccine)
	Transfer of ownership not allowed during quarantine (animal remains under shelter ownership)
	Transportation to and from shelter is the responsibility of the shelter (never the medical foster individual)
	Shelter will abide by all local and state laws with respect to rabies quarantine
	If the medical foster location is not suitable or does not maintain quarantine, the shelter is required to transport and return the animal back to the shelter for the remainder of quarantine
<u>Me</u>	dical Foster Checklist for Veterinarian
	Has received 3 rabies booster vaccinations
	o 0 week post-bite
	o 3 weeks post-bite
	o 8 weeks post-bite
	2 weeks has passed since the 3 <sup>rd</sup> rabies vaccine (10 weeks total quarantined at shelter)
	Animal has been physically examined by veterinarian and is fit to be transferred

## When to vaccinate the animal for rabies?









### **Rabies Vaccination**

### Is rabies vaccination mandatory in California?

Yes. Rabies vaccination in dogs is mandatory. Some cities in LAC have enacted rabies vaccination requirements for cats. VPH recommends that all dogs and cats, indoor and outdoor, are vaccinated for rabies and kept up to date.

### How do I know if a dog is exempt from a rabies vaccination?

VPH is the department that handles rabies vaccination exemptions for dogs only. If a dog is exempt from getting a rabies vaccination, we will send approved paperwork to the dog's veterinarian that will be passed on to the dog owner. If the owner or veterinarian does not have the approved paperwork from us, the dog is not exempt from the vaccination and must comply with local licensing laws. Call VPH if you want to check on the status of an exemption.

### Should I booster the rabies vaccine of all animals under rabies quarantine?

Animals that bite humans should be minimally handled during quarantine and should only be vaccinated for rabies AFTER the quarantine has passed.

Animals that are bitten by wild mammals should be boostered as soon as possible after the incident, even if they were up to date with the rabies vaccine. Start the Texas protocol (0, 3, 8 week post-bite rabies boosters) for animals that have never had a rabies vaccine before that are bitten by wildlife.

# If there hasn't been a local dog or cat with rabies in LA County since the 1960s, then why do we have to vaccinate dogs and cats for rabies?

The risk of rabies in local dogs and cats is low in LA County, however there are several ways that rabies can still be transmitted to our pets. Foreign dogs/pets being imported from other countries can bring rabies into our communities and dogs and cats can interact with bats and wildlife that carry rabies. If we stop

vaccinating animals against rabies, we are not protecting them from it, and we are increasing their risk of becoming rabid and exposing us to the disease as well.

# My dog/cat does not go outside, he stays strictly indoors, why do I have to keep him up to date with the rabies vaccine?

In California, rabies vaccination in dogs is mandatory. Also, even indoor dogs and cats can have exposure to bats. Rabid bats are consistently found inside houses and workplaces every year.

### What is the purpose of the rabies vaccine?

Every time you give a rabies vaccine to a pet, you are strengthening their own immunity and defenses against contracting rabies from another animal. Rabies is common in other parts of the world because there is no animal control or mandatory rabies vaccination for pets. Unprotected pets in these areas are running stray, biting other animals and biting humans, passing on the disease.

### Can I accept foreign rabies vaccination certificates for licensing?

Refer to the CDPH Compendium of U.S. Licensed Animal Rabies Vaccines in this manual to see a list of approved rabies vaccinations. Only rabies vaccines licensed by USDA and approved by the California Department of Public Health can be used in the California Rabies Control Program. If the rabies vaccine on the certificate is not approved, then the animal should be immediately re-vaccinated with a U.S. licensed rabies vaccine. If you are unsure, call VPH, or consider re-boostering the animal.

### What is the minimum age to vaccinate dogs and cats for rabies?

The minimum age for rabies vaccination in dogs and cats changed from 4 months to 3 months in January 2014.

### Part III.

### **California Department of Public Health**

# Compendium of U. S. Licensed Animal Rabies Vaccines - 2012, and Their Application in Animals Under the California Rabies Control Program

- continued -

### A) MONOVALENT – INACTIVATED

Product Name	Produced By	Marketed By	For Use In	Dosage/Route*	Minimum Age at Primary Vaccination	Booster Recommendation
DEFENSOR 1	Zoetis License No. 190	Zoetis	<b>Dogs</b> Cats	NOT APPROVED 1 ml SC	FOR USE IN 3 months	CALIFORNIA Annually
DEFENSOR 3 DEFENSOR 3 CA	Zoetis License No. 190	Zoetis	Dogs Cats Sheep Cattle	1 ml IM or SC 1 ml SC 2 ml IM 2 ml IM	3 months 3 months 3 months 3 months	1 year later & triennially 1 year later & triennially Annually Annually
NOBIVAC 1	Merck Animal Health License No. 190	Intervet Inc.	<b>Dogs</b> Cats	NOT APPROVED 1 ml SC	FOR USE IN 3 months	CALIFORNIA Annually
NOBIVAC 3 NOBIVAC 3 CA	Merck Animal Health License No. 190	Intervet Inc.	Dogs Cats Sheep Cattle	1 ml IM or SC 1 ml SC 2 ml IM 2 ml IM	3 months 3 months 3 months 3 months	1 year later & triennially 1 year later & triennially Annually Annually
EQUI-RAB	Merck Animal Health License No. 165A	Intervet Inc.	Horses	1 ml IM	4 months	Annually
RABVAC 1	Elanco License No. 196	Elanco	<b>Dogs</b> Cats	NOT APPROVED 1 ml IM or SC	FOR USE IN 3 months	CALIFORNIA Annually
RABVAC 3	Elanco License No. 196	Elanco	Dogs Cats Horses	1 ml IM or SC 1 ml IM or SC 2 ml IM	3 months 3 months 3 months	1 year later & triennially 1 year later & triennially Annually
IMRAB 3	Merial, Incorporated License No. 298	Merial, Incorporated	Dogs Cats Sheep Cattle Horses Ferrets	1 ml IM or SC 1 ml IM or SC 2 ml IM or SC 2 ml IM or SC 2 ml IM or SC 2 ml IM or SC 1 ml SC	3 months 12 weeks 12 weeks 12 weeks 12 weeks 12 weeks	1 year later & triennially 1 year later & triennially 1 year later & triennially Annually Annually Annually
IMRAB 3 TF	Merial, Incorporated License No. 298	Merial, Incorporated	Dogs Cats Ferrets	1 ml IM or SC 1 ml IM or SC 1 ml SC	3 months 12 weeks 12 weeks	1 year later & triennially 1 year later & triennially Annually
IMRAB Large Animal	Merial, Incorporated License No. 298	Merial, Incorporated	Cattle Horses Sheep	2 ml IM or SC 2 ml IM or SC 2 ml IM or SC	3 months 3 months 3 months	Annually Annually 1 year later & triennially

### Part III.

### California Department of Public Health

# Compendium of U. S. Licensed Animal Rabies Vaccines - 2012, and Their Application in Animals Under the California Rabies Control Program

- continued -

Product Name	Produced By	Marketed By	For Use In	Dosage/Route*	Minimum Age at Primary Vaccination	Booster Recommendation
IMRAB 1	Merial, Incorporated License No. 298	Merial, Incorporated	<b>Dogs</b> Cats	NOT APPROVED 1 ml SC	FOR USE IN 12 weeks	CALIFORNIA Annually
IMRAB 1 TF	Merial, Incorporated License No. 298	Merial, Incorporated	<b>Dogs</b> Cats	NOT APPROVED 1 ml SC	FOR USE IN 12 weeks	CALIFORNIA Annually

### B) MONOVALENT- RABIES GLYCOPROTEIN, LIVE CANARY POX VECTOR

Product Name	Produced By	Marketed By	For Use In	Dosage/Route*	Minimum Age at Primary Vaccination	Booster Recommendation
PUREVAX Feline Rabies	Merial, Incorporated License No. 298	Merial, Incorporated	Cats	1 ml SC	8 weeks	Annually

### C) COMBINATION - INACTIVATED RABIES

Product Name	Produced By	Marketed By	For Use In	Dosage/Route*	Minimum Age at Primary Vaccination	Booster Recommendation
EQUINE POTOMAVAC + IMRAB	Merial, Incorporated License No. 298	Merial, Incorporated	Horses	1 ml IM	3 months	Annually

### D) COMBINATION – RABIES GLYCOPROTEIN, LIVE CANARY POX VECTOR

Product Name	Produced By	Marketed By	For Use In	Dosage/Route*	Minimum Age at Primary Vaccination	Booster Recommendation
PUREVAX FELINE 3/ RABIES	Merial, Incorporated License No. 298	Merial, Incorporated	Cats	1 ml SC	8 weeks	Annually
PUREVAX FELINE 4/ RABIES	Merial, Incorporated License No. 298	Merial, Incorporated	Cats	1 ml SC	8 weeks	Annually

### Part III.

# California Department of Public Health Compendium of U. S. Licensed Animal Rabies Vaccines - 2012, and Their Application in Animals Under the California Rabies Control Program - continued -

ROUTES AND SITES OF INOCULATION IN DOGS: Approved canine vaccines must be administered to dogs according to the manufacturer's recommendations either intramuscularly (IM) or subcutaneously (SC). Administration via other sites or routes may reduce effectiveness or be unsafe. For species other than dogs, refer to the vaccine label.

Adapted from the Compendium of Animal Rabies Prevention and Control, 2011, National Association of State Public Health Veterinarians, Incorporated Rev. 10/15/13, 12/31/13, 4/25/17, 3/14/19

\* Intramuscularly (IM) Subcutaneously (SC)

# CALIFORNIA COMPENDIUM OF RABIES CONTROL AND PREVENTION

California Department of Public Health Veterinary Public Health Section, 2012



# CALIFORNIA COMPENDIUM OF RABIES CONTROL AND PREVENTION 2012

Veterinary Public Health Section
Infectious Diseases Branch
Division of Communicable Disease Control
Center for Infectious Diseases
California Department of Public Health
1616 Capitol Ave, MS 7308
P.O. Box 997377
Sacramento, CA 95899-7377

Phone (916) 552-9740, Fax (916) 552-9725

vetph@cdph.ca.gov

CDPH - VPHS website

(https://www.cdph.ca.gov/Programs/CID/DCDC/Pages/VPHS.aspx)

### Introduction

This publication of the California Department of Public Health (CDPH) provides information on rabies to California's public health officials, medical professionals, practicing veterinarians, animal control officers, and other parties concerned with rabies control in the State. The recommendations contained herein are reviewed and updated on a periodic basis to reflect the current status of rabies and rabies prevention activities in California. Updates are based on current rabies research and scientific literature, rabies prevention guidelines published by the federal Advisory Committee on Immunization Practices (ACIP)<sup>1, 2</sup> and by the National Association of State Public Health Veterinarians<sup>3</sup>, California state statute and regulations, and established rabies control practices and procedures.

Recommendations by state and federal experts and existing standards of practice outlined in this document are intended to provide guidance to individuals and agencies involved with rabies prevention and control in California. Except for statutes and regulations specifically cited, the information contained in this document are recommendations provided for informational purposes only and are not intended to be regulatory in effect.

# Part I. Animal Rabies Control

### A. Principles of rabies control

### 1. Human rabies prevention

Human rabies can be prevented by a) eliminating exposure to rabies virus, b) providing appropriate rabies pre-exposure prophylaxis, and c) prompt local treatment of bite wounds combined with appropriate rabies post-exposure prophylaxis. Human rabies pre- and post-exposure prophylaxis are addressed in Part II of the Compendium.

### 2. Domestic animal rabies control

The California Health and Safety Code (HSC), §121690, mandates that the governing body of each city, city and county, or county maintain or provide a rabies control shelter system and a rabies control program. The primary components of a rabies control program for companion animals are: immunization and licensing; stray animal control; reporting, investigation, and isolation of animals involved in bite incidents; and public education.

### 3. Wild animal rabies control

Rabies virus is maintained in populations of wild animals and occasionally spills over into domestic animals and humans. In California, skunks and bats comprise over 90 percent of animal rabies cases reported each year. Prevention and control of rabies in bats and terrestrial mammals pose considerable challenges. It is generally not possible or desirable to control rabies by reducing the size of wild carnivore or bat populations. Selective population reduction may be attempted in terrestrial rabies outbreaks of limited geographic scope, but these efforts can be labor and resource intensive and provide effective control only until immigration or reintroduction of the incriminated species. Immunization of wildlife by widespread distribution of vaccine-impregnated oral baits has shown variable success toward arresting the propagation of rabies in raccoons and coyotes in other states. The effectiveness of oral rabies vaccination programs has not been demonstrated for skunks and such programs would be infeasible for bats. Principles of rabies prevention should focus on excluding wild animals from areas of human and domestic animal habitation and activity, and avoidance of contact with possibly rabid wild animals. Public education on the risks of rabies transmission from wild animals is paramount to effective disease prevention.

### B. Rabies control methods for domestic and confined animals

1. Animal bite reporting (Title 17, California Code of Regulations [CCR], §2606)

The local health officer or designee shall be immediately notified of any person or animal

bitten by or potentially exposed to a rabid or suspected rabid animal. In addition, the local health officer or designee shall be notified when any person is bitten by a mammal. Potential human rabies exposures are then evaluated and rabies post-exposure prophylaxis (PEP) recommendations made.

### 2. Isolation of biting animals (17 CCR §2606)

### (a) General considerations

Dogs, cats, and ferrets that bite a human or another dog, cat, or ferret are subject to isolation and observation, or euthanasia and testing. If the bite is judged by the local health officer to be unusual or to represent an increased risk for rabies (e.g., unprovoked attacks, bites to the face, or considerable deep tissue damage), the animal should be euthanized and tested immediately. The National Association of State Public Health Veterinarians recommends that if an animal under isolation develops clinical signs suggestive of rabies, the animal should be humanely euthanized and the head submitted for rabies testing through the local public health laboratory. Any unclaimed or stray animal that bites a human may be euthanized and the head promptly submitted to the local public health laboratory for rabies testing. Protocols for submitting samples for rabies testing are available from the local public health laboratory. Rabies or other immunizations should not be administered to a dog, cat, or ferret during isolation because adverse reactions may be misinterpreted as clinical signs of rabies.

### (b) Dogs and cats (17 CCR §2606(b)(2))

Domestic dogs and cats that bite or otherwise expose humans must be isolated in strict confinement and in compliance with the local health officer's isolation order. The biting dog or cat must be either a) observed daily for signs of rabies for ten (10) days following the exposure date, regardless of the animal's vaccination status, or b) euthanized immediately and tested for rabies in a public health laboratory. If an isolated dog or cat is healthy at the end of the ten-day period, there is no risk of a rabies exposure from the original bite wound.

### (c) Ferrets

It is illegal in California to possess a ferret as a pet (California Fish and Game Code [FGC] §2118). Nevertheless, bites from these animals occur. If a ferret bites a human in California, it should be isolated in strict confinement and in compliance with the local health officer's isolation order. The biting ferret should be either a) observed daily for signs of rabies for ten (10) days following the exposure date, regardless of the animal's vaccination status, or b) euthanized immediately and tested for rabies in a public health laboratory. Biting ferrets should be confiscated by the animal control agency and isolations conducted under the direction of the local health officer in an animal control shelter or veterinary hospital. If an isolated ferret is healthy at the end of the ten-day period, there is no risk of a rabies exposure from the original bite wound. Because pet ferrets are illegal in California, any ferret isolated for a human bite should be reported to the California Department of Fish and Game for disposition following the isolation.

### (d) Other domestic and nondomestic species

The incubation period, clinical presentation, and pre-clinical period of rabies virus

shedding are well described only for dogs, cats, and ferrets. The period in which other domestic, non-domestic, and wild animals shed rabies virus prior to showing clinical signs of rabies is generally not known. Biting wild, nondomestic, or domestic animals other than dogs, cats, and ferrets should not be isolated for observation but should be euthanized and tested for rabies immediately.

While isolation of biting animals other than dogs, cats, and ferrets is not recommended for the reasons given above, local health officers have the prerogative to forego euthanasia and testing in rare special circumstances. If the biting animal has a comprehensive and reliable history that precludes opportunity for exposure to rabies virus, and the risk of rabies in the biting animal is judged by the health officer to be acceptably low, the health officer may institute a prolonged (30-day) isolation of the biting animal. Under the care of a physician, the bite victim could be started immediately on rabies PEP. This special allowance can be considered due to the low risk for exposure, the reliable efficacy of rabies PEP, and the low incidence of serious adverse reactions with that treatment.

### 3. Isolation of animals exposed to rabies (17 CCR §2606)

Any animal bitten by, scratched by, or having direct contact with a wild mammal (especially bats and skunks) that is not available for rabies testing should be regarded as having been exposed to rabies.

### (a) Dogs, cats, and ferrets

Dogs, cats, and ferrets that are currently vaccinated should be revaccinated immediately and placed in strict isolation for 30 days. While isolation provisions are at the discretion of the local health officer, "strict isolation" must preclude contact between the isolated animal and other animals and the public. Any other dogs, cats, or ferrets for which contact with the bitten animal cannot be absolutely prevented during the isolation period should be held to the same restrictions for the entire isolation period. Ferrets must be confiscated by the animal control agency and isolation conducted under the direction of the health officer in an animal control shelter or veterinary hospital. Because ferrets are illegal to possess as pets in California, any ferret must be reported to the California Department of Fish and Game for disposition following the isolation. Unvaccinated dogs, cats, and ferrets exposed to a rabid or suspect rabid animal should be euthanized immediately.<sup>3</sup> An alternative to euthanasia is immediate vaccination of the animal and placement in strict isolation for six months (180 days). Euthanasia is strongly recommended for unvaccinated juvenile animals due to their higher susceptibility to rabies infection. Protocols for the post-exposure vaccination of previously unvaccinated animals have not been validated, and there is evidence that the use of vaccine alone in a post-exposure setting may not prevent the disease.

### (b) Livestock

All livestock species--horses, cattle, sheep, goats, llamas/alpacas, swine--are susceptible to rabies infection. Cattle and horses are the livestock species most frequently diagnosed with rabies. Unvaccinated livestock bitten by or exposed to a rabid or suspect rabid animal should be euthanized.<sup>3</sup> If the animal is slaughtered within seven days after being exposed, the tissues may be consumed without risk of

infection, provided liberal portions of the exposed area are discarded. However, the slaughtered animal cannot be sold commercially as a source of food; federal (United States Department of Agriculture [USDA]) meat inspectors are required to reject for slaughter any animal known to have been exposed to rabies within the past eight months.<sup>3</sup> Neither tissue nor milk from a rabid animal should be used for human or animal consumption.<sup>3</sup> However, because heat inactivates rabies virus, persons who inadvertently drink pasteurized milk or eat fully cooked meat from an animal subsequently identified as rabid are not considered to have been exposed to rabies.

An alternative to euthanizing exposed livestock is to vaccinate the animal immediately with an approved vaccine and to place it in strict isolation for six months during which time the animal may not be transported, sold, or slaughtered unless approved by the local health officer and the California Department of Food and Agriculture. Livestock that are currently vaccinated should receive a rabies booster immediately and be placed in strict isolation for 30 days. In general, an isolation order for the entire herd is not indicated unless the animals have been held in close confinement that would allow for multiple animals exposed to the same rabies source (e.g., a wild animal). It is unusual to have more than one rabid animal in a herd. In such cases, it is more likely that multiple animals were exposed by a single rabid wild animal or dog than that rabies virus was transmitted from herbivore to herbivore. Animals in a herd where a rabies death has occurred should be examined immediately for evidence of bite exposures.

### (c) Wild, nondomestic, and other mammals

Wild, nondomestic, and other mammals bitten by or exposed to a rabid or suspect rabid animal should be euthanized immediately.<sup>3</sup>

### 4. Animal rabies vaccination

### (a) Rabies vaccine administration (HSC §121690, §121700)

Animal rabies vaccines are restricted for sale to licensed veterinarians, biological supply companies, and government agencies that conduct rabies control programs. All animal rabies vaccines are restricted to use by, or under the supervision of, a California-licensed veterinarian. The level of supervision shall be consistent with Title 16, CCR, §2034-2036.5 of the California Veterinary Medicine Practice Act. The veterinarian whose signature is on the rabies certificate retains legal responsibility that the person administering the vaccine is appropriately trained in vaccine storage, handling, administration, and management of adverse events.<sup>3</sup> Rabies vaccines should be administered in accordance with the specifications of the vaccine product label or package insert. Rabies vaccine should be administered in a new, sterile needle and syringe. The re-use of cleaned and sterilized needles and syringes is strongly discouraged. Single use of the needle and syringe is consistent with vaccine manufacturers' recommendations.

### (b) Accidental human exposure to rabies vaccine

Accidental human inoculation may occur during administration of an animal rabies vaccine. Such exposure to inactivated rabies vaccine does not constitute a risk for

rabies infection.

#### (c) Contraindications and adverse events

There are no absolute contraindications to administration of rabies vaccine to appropriate species. Veterinarians should, if possible, postpone vaccinating animals that are ill or immunocompromised to ensure a robust immune response. There is no epidemiologic association between a particular licensed vaccine product and adverse events, including vaccine failure. Adverse reactions to vaccination should be reported to the <a href="USDA">USDA</a>, <a href="Center for Veterinary Biologics">Center for Veterinary Biologics</a> (http://www.aphis.usda.gov/animal\_health/vet\_biologics/ vb\_adverse\_event.shtml, Tel: 800-752-6255, e-mail: <a href="CVB@usda.gov">CVB@usda.gov</a>).

Beginning in the 1990s, an association between the administration of certain vaccines, including rabies, and the development of cancer (sarcoma) in some cats was identified. However, this risk appears to be extremely low (1-2 cases per 10,000 vaccinated cats). The public health implications of rabies in domestic cats outweigh the low risk of a sarcoma developing at a vaccination site. To facilitate management of vaccine-associated sarcomas, to avoid injection of multiple vaccines at a single site (a putative risk factor for sarcoma formation), and to aid in documenting vaccine placement, the American Association of Feline Practitioners recommends that rabies vaccine be administered subcutaneously on the right hind limb distal to the stifle joint.

# (d) Canine rabies vaccination (HSC §121690; 17 CCR §2606.4, §2606.6)

The owner of every dog over the age of four months shall ensure that the dog is vaccinated for rabies by a licensed veterinarian and will secure a license for the pet as provided by local city or county ordinance. A current rabies vaccination certificate must accompany dogs over four months of age entering the state. Dogs less than four months of age must be confined at home or kept under close leash supervision by the owner when off property.

Twenty-eight days after primary vaccination peak rabies antibody level is reached and a dog is considered currently vaccinated for one year.<sup>3</sup>

Regardless of the age of the dog at primary vaccination, a booster vaccination should be given one year later. All vaccines approved for use in dogs in California follow a three-year booster schedule thereafter. There are no laboratory or epidemiologic data to support the annual or biennial administration of three-year vaccines following the initial immunization series. Because a rapid anamnestic response is expected, a dog is considered currently vaccinated immediately after receiving a booster vaccination. An animal that is overdue for a rabies booster should be vaccinated as soon as possible and the three-year booster schedule reestablished.<sup>3</sup>

Only canine rabies vaccines licensed by USDA and approved by the California Department of Public Health (CDPH) can be used in the California Rabies Control Program (17 CCR §2651). The rabies vaccines currently approved for use in California are listed in Part III of the Compendium.

#### (e) Feline rabies vaccination

Vaccination of domestic cats for rabies is not mandated by California statute. However, because cats are the domestic species that is most frequently reported as rabid in the United States, feline rabies vaccination is required by some local ordinances and is strongly recommended for all cats. A USDA-licensed feline rabies vaccine should be administered according to the vaccine label instructions (see Part III of the Compendium). Cats are considered currently vaccinated from 28 days to one year following primary vaccination, and 1, 3, or 4 years following booster vaccinations, depending on the vaccine used.<sup>3</sup>

# (f) Ferret rabies vaccination

It is illegal in California to possess a ferret as a pet (FGC §2118). Nevertheless, owners of illegally kept ferrets may occasionally seek veterinary care (California Business and Professional Code §4826.2). As a public health measure, veterinarians should vaccinate ferrets against rabies using a USDA-licensed rabies vaccine administered according to vaccine label instructions (see Part III of the Compendium). Ferrets are considered currently vaccinated from 28 days to one year following primary vaccination, and for one year following each booster.<sup>3</sup>

## (g) Livestock rabies vaccination

Routine vaccination of all livestock against rabies is economically impractical. However, vaccination of horses and livestock with a USDA-licensed vaccine (see Part III of the Compendium) should be considered in areas where wildlife rabies is highly endemic, for valuable individual animals, for horses kept in boarding stables or racetracks or traveling interstate, and for animals having frequent contact with humans (e.g., petting zoos).<sup>3</sup>

### (h) Wildlife and non-domestic rabies vaccination

No rabies vaccines are licensed for use in animal species other than dogs, cats, cattle, horses, sheep, and ferrets in the U.S. The effectiveness of rabies vaccination in other species is unknown. Because of their susceptibility to rabies, wild carnivores and bats should not be kept as pets.<sup>3</sup> Bats and certain species of carnivores may not enter California without an importation permit from CDPH (17 CCR §30070-86) and are subject to a 90–day rabies quarantine upon importation into California. Carnivores and bats must be housed in a manner that precludes direct contact with the public.<sup>3</sup> Due to the special rabies risk, the trapping, transport, sale, and exchange of skunks in California is prohibited (17 CCR §2606.8). Zoos and research institutions may establish vaccination programs intended to protect valuable animals, but these programs do not substitute for appropriate preventive measures to protect humans.

The effectiveness of rabies vaccination in the progeny of domestic dogs or cats bred to wild animals (e.g., wolf-dog hybrids, civet-cat hybrids) is unknown. Complete rabies vaccine challenge and viral shedding studies have not been conducted for these animals. There is no definitive evidence that the vaccine is protective in these animals. Vaccination may afford some rabies protection to the animal; however, there are no rabies vaccines currently licensed for use in wild animals or in domestic-wild animal hybrids. Vaccination of these animals is considered an extra-label use of a biologic.

State law does not prohibit the use of rabies vaccines in domestic-wild animal hybrids. However, it is illegal to license domestic-wild canine hybrids as "dogs" under the California Rabies Control Program because they are considered wild animals (14 CCR §671(c)(2)(K)). A rabies vaccine certificate issued for a vaccinated hybrid must identify the animal as a "domestic-wild animal hybrid." Local jurisdictions may institute domestic dog-wolf hybrid permitting programs and issue such permits in order to identify these animals in the community (HSC §121695). Canine or feline hybrids previously vaccinated are nonetheless considered "unvaccinated" for purposes of isolation/ observation in the event of a bite incident or contact with a rabid or suspect rabid animal. All hybrids are considered "wild animals" under these circumstances and managed according to sections 2(d) and 3(c) in this Compendium.<sup>3</sup>

# (i) Canine licensing and vaccination procedure (17 CCR §2606.4)

The vaccination of all dogs four months of age or older is required for licensure. Completion of the licensing procedure consists of issuing a license tag or vaccination tag bearing the license data only after presentation of a current valid official rabies vaccination certificate. Official rabies vaccination certificates must contain the following information:

- a) name, address, and telephone number of the dog's owner;
- b) description of the dog, including breed, color, age, and sex;
- c) date of immunization;
- d) type of rabies vaccine administered;
- e) name of the manufacturer, product, and lot number of the rabies vaccine used. Each certificate must bear the signature of the veterinarian administering the vaccination or a signature authorized by him or her. The certificate must be stamped, printed, or typed with the vaccinating veterinarian's name, address, and telephone number.

# (j) Rabies immunization exemptions (HSC §121690)

A veterinarian may request from the local health officer an exemption from rabies vaccination for a dog for which the veterinarian determines that vaccination would endanger the dog's life because of disease or other considerations. If approved by the local health officer, the exempted dog may be issued a license but is considered unvaccinated and confined to the premises of the owner. Licensure of an exempted dog may not extend beyond one year; at or before the end of the one-year license period, the dog must be vaccinated for rabies or a request for vaccination exemption must be resubmitted to and reapproved by the local health officer.

# (k) Rabies serologic testing

Serologic evidence of rabies neutralizing antibodies in an animal is not a substitute for current rabies vaccination in managing rabies exposures or determining the need for booster vaccinations.<sup>3</sup> Serum antibody titer is a measure of the animal's response to vaccine or infection and not a reliable indicator of protection. Elevated serologic titers do not necessarily indicate protection from rabies, nor do low or undetectable serologic titers reflect absence of protection. An ability to measure and interpret all the

immunologic factors that play a role in protecting against rabies is not well developed.

# 5. "Actual cost" rabies vaccination clinics (HSC §121690)

Each city, city and county, or county shall provide or arrange for canine rabies vaccination clinics in the community. No charge in excess of the actual cost may be made for vaccination administration. The CDPH establishes the actual cost that vaccination clinics may charge. Fees in excess of the CDPH-established actual cost require cost documentation and prior approval by CDPH.

# Part II. Human Rabies Prevention

# A. Rabies post-exposure prevention

Prevention of rabies following a possible exposure to rabies virus consists of two fundamental components: immediate cleaning and medical attention of the site of virus deposition, and post-exposure prophylaxis (PEP)--administration of human rabies immune globulin (HRIG) and rabies vaccine. Persons who have transdermal or mucous membrane contact with saliva or nervous tissue from a confirmed rabid animal, whether by bite or other means, should begin rabies PEP immediately. Persons exposed to a suspected rabid animal should begin PEP if rabies testing of the animal is not immediately available. To appropriately manage potential human exposure to rabies, the risk of infection must be accurately assessed. It is important to remember that rabies PEP is a medical urgency, not a medical emergency. With the exception of direct inoculation of rabies virus into the central nervous system (e.g., severe bite to the head that penetrates the neurocranium), there is time for information to be assembled and the risk to be rationally assessed. Nevertheless, decisions regarding PEP should not be delayed.

Extensive field experience from many parts of the world indicates that prompt wound treatment, passive immunization, and vaccination are uniformly effective in preventing development of clinical rabies when administered appropriately. However, rabies has developed in humans when recommended preventive protocols were not performed completely or correctly. Rabies PEP can be effective when initiated any time prior to onset of clinical disease. There have been many instances in which rabies PEP was not initiated until months after exposure due to delays in recognition of the exposure. Although onset of clinical rabies typically occurs between 60 and 90 days following exposure, incubation periods of one year or more have been reported. PEP should not be denied solely because a prolonged period of time has elapsed since the exposure event.

# 1. Rabies exposure

Rabies exposure is defined as transdermal or mucous membrane contact with saliva--or, rarely, nervous tissue--from a rabid animal. A break in the cutaneous barrier that permits virus access to subdermal tissue may be created concomitant with (e.g., classic animal bite) or prior to (e.g., open wounds, abrasions, or scratches) deposition of saliva or contact with nervous tissue. Contact with other tissues (e.g. skin, hair, blood), secretions (e.g., skunk spray), or excretions (e.g., urine, feces) of a rabid animal does not constitute an exposure. Rabies virus is inactivated by exposure to ultraviolet radiation and by

desiccation, though the exact time required to render the virus inactive varies according to environmental conditions. Dried saliva or neurologic tissue is generally considered noninfectious. Scenarios for secondary exposure or "contact-transfer" of rabies virus (e.g, dog bites a skunk and then licks a human) are hypothetical and very unlikely to transmit rabies.

# 2. Assessment of rabies exposure

Anti-rabies biologics are generally safe and in ready supply. Nevertheless, PEP should be allocated judiciously and reserved for individuals for whom exposure to rabies virus is likely. Decisions on PEP are ultimately made by the exposed individual and his/her health care provider, following a thorough assessment of the exposure incident and consultation with public health officials. No single set of criteria can determine the appropriateness of PEP for all situations. PEP decisions should be based on as much information about the exposure incident as can be assembled in a timely fashion. Factors that should be considered in PEP decisions include: species of biting animal, the physical and mental health of the biting animal, whether the bite was provoked, the severity of the bite, whether immediate wound care was implemented, the availability of the biting animal for isolation/observation or euthanasia/testing, and the bite victim's personal anxiety about rabies. Concerns about the bite victim's pre-existing medical conditions or ability to pay should never preclude initiation of PEP for an exposure incident in which PEP would be otherwise indicated (See Sections D and E).

Bats represent an important reservoir for rabies that deserves special consideration. Epidemiologic data suggest that transmission of rabies virus from bats can occur from very minor or even unrecognized bites. The limited injury inflicted by a bat bite (in contrast to wounds caused by carnivores) and equivocal recall of recognized exposure can hinder a health-care provider's ability to assess the risk of rabies resulting from an encounter with a bat.

Between 2000 and 2009, 18 human cases of rabies were identified in the U.S. with natural exposure to a bat variant virus. For only seven of these patients was a definite bat bite known; eight had known bat contact but no apparent bite, and for three no known contact with a bat was identified during the case investigation.

In all instances where a human is possibly exposed to a bat, the bat in question should be safely collected, if possible, and tested for rabies. Rabies PEP is recommended for all persons who experience a bite, scratch, or mucous membrane contact with a bat, unless the bat is available for testing and is negative for evidence of rabies. Rabies PEP may be appropriate even when a bite, scratch, or mucous membrane contact is not apparent if there is reasonable probability that such exposure might have occurred.

Rabies PEP should be considered when direct contact between a bat and a human has occurred, unless the exposed person can be certain that a bite, scratch, or mucous membrane exposure did not occur. In instances in which an apparently healthy bat is found indoors and there is no history of bat-human contact, the likely effectiveness of rabies PEP must be balanced against the low risk that such exposures appear to present. In this setting, rabies PEP can be considered for persons who were in the same room as the bat and are uncertain whether a bite or direct contact occurred (e.g., a sleeping

person awakens to find a bat in the room or an adult witnesses a bat in the room with a previously unattended child, mentally disabled person, or intoxicated person) and rabies cannot be ruled out by testing the bat. Rabies PEP would not be warranted for other household members.

### 3. Local treatment of wounds

Immediate and thorough washing of any bite or scratch wound with soap and water is an indispensable measure in preventing rabies. Animal experiments have shown that simple local wound cleaning and irrigation can markedly reduce the likelihood of rabies. Victims of animal bites should consult with their health care provider; medical or surgical attention, a tetanus toxoid booster, and antibiotic prophylaxis may be indicated independent of the assessed risk of rabies transmission.

#### 4. Passive immunization

Human Rabies Immune Globulin (HRIG) is administered only once, at the beginning of rabies PEP, to previously unvaccinated persons to provide immediate antibodies until the patient responds to rabies vaccination by actively producing antibodies. If HRIG is not given with the first dose of vaccine, it can be given up to Day 7 of the vaccine series. After Day 7, HRIG should be avoided due to possible interference with the developing vaccine immune response. HRIG is administered at a dose of 20 IU/kg body weight for all age groups. No more than the recommended dose of HRIG should be used due its potential to partially suppress active immunization. As much as possible of the calculated dose of HRIG should be infiltrated into the subcutaneous tissue and/or muscle around the wound site(s). Any remaining amount of HRIG should be administered intramuscularly at an anatomic site distant from vaccine administration. HRIG should never be administered in the same syringe or at the same anatomical site as vaccine and should never be administered in the gluteal area unless that is the site of exposure. In the absence of a bite or other known site of virus introduction, the full dose of HRIG should be administered at a site distant from vaccine administration (e.g., contralateral deltoid). Regardless of the interval between exposure and initiation of PEP, both HRIG and vaccine should be administered for both bite and nonbite exposures in persons not previously rabies immunized.

#### 5. Active immunization

Human Diploid Cell Vaccine (HDCV) or Purified Chick Embryo Cell Vaccine (PCEC) is administered in conjunction with HRIG at the beginning of postexposure treatment. A regimen of four 1-ml doses of HDCV or PCEC is given intramuscularly. The first dose should be given as soon as possible following an exposure (Day 0), with subsequent doses given on Days 3, 7, and 14. Vaccine should always be administered intramuscularly in the deltoid (lateral aspect of the upper arm). For pediatric patients, vaccine may be administered intramuscularly in the anterolateral aspect of the thigh. Rabies vaccine should never be administered in the gluteal region, as this may result in lower, possibly inadequate neutralizing antibody levels.

Rabies PEP should always include both vaccine and HRIG except in persons who have previously received complete immunization regimens (pre- or post-exposure prophylaxis) with a cell culture vaccine, or persons previously vaccinated with another type of vaccine who have documentation of adequate rabies virus neutralization antibody titers. These persons should immediately receive two 1-ml booster doses of HDCV or PCEC vaccine

administered intramuscularly on Days 0 and 3.

Because antibody response has been universally satisfactory in persons receiving the currently recommended rabies PEP schedule, routine post-treatment serologic testing is not recommended. Verification of adequate neutralizing antibody levels by serologic testing may be indicated in unusual circumstances, such as when the patient is known to be immunosuppressed. Immunosuppressive agents should not be administered during rabies PEP unless they are essential for the treatment of other conditions.

# B. Pre-exposure prophylaxis

Persons at frequent risk of exposure to rabies virus should consider pre-exposure prophylaxis (PreEP). Occupations considered to be in the "frequent risk" category include veterinarians, animal handlers, animal control officers, laboratory workers potentially exposed to rabies virus, and others who have frequent contact with mammals likely to have rabies. PreEP might be considered for other persons who are likely to come into contact with potentially rabid animals, such as wild mammal rehabilitators and persons traveling to foreign countries where canine rabies is endemic.

# 1. Primary or pre-exposure vaccination

Three 1.0 ml injections of HDCV or PCEC are administered intramuscularly in the deltoid (lateral aspect of the upper arm) on days 0, 7, and 21 or 28. Multiple studies have documented development of rabies antibodies that meet or exceed recommended neutralizing titers (>0.5 IU/ ml) in all persons vaccinated according to this regimen. Persons who are immunosuppressed due to medication or illness should postpone PreEP if possible. Immunosuppressed persons who are at risk of rabies exposure can be vaccinated and should have their antibody titers measured following completion of the regimen.

#### 2. Booster vaccination

Routine rabies booster vaccination is not indicated for any pre-immunized group. The need for booster vaccination should be individually assessed based on current rabies antibody levels and the person's risk of exposure to rabies virus. Persons classified as having "frequent risk" (see B above) should have a serum sample tested for rabies antibody every two years--or every six months for persons working with rabies virus in a laboratory setting-following PreEP. If the titer is less than complete neutralization at 1:5 by the Rapid Fluorescent Focus Inhibition Test (RFFIT), the person should receive a single booster dose of rabies vaccine.

Several laboratories offer RFFIT testing at a cost of approximately \$35-\$45 per sample. Instructions for submission of samples and pricing are available by calling the numbers below. (RFFIT testing may also be available through other laboratories.)

The Rabies Laboratory
Kansas State University
Manhattan, KS 66502
(785) 532-4483 Phone
(785) 532-4474 Fax
http://www.vet.ksu.edu/depts/dmp/service/rabies/index.htm

#### Maryland State Rabies Laboratory

Maryland Department of Health 201 W. Preston Street Baltimore, MD 21201 (410) 767-6177 Phone http://www.dhmh.state.md.us/labs

# Atlanta Health Associates, Inc.

309 Pirkle Ferry Road, Suite D300 Cumming, GA 30040 (770) 205-9091, (800) 717-5612 Phone (770) 205-9021 Fax http://www.atlantahealth.net

# C. Rabies immunizing products available in the United States

- 1. Human rabies vaccine stimulates an active immune response including production of neutralizing antibodies. These antibodies develop in approximately 7-10 days and usually persist for at least 2 years. The two vaccines currently available in the U.S. are considered equally efficacious and safe when used as indicated. The 1.0 ml dose of either HDCV or PCEC can be used for PEP or PreEP.
  - (a) Human Diploid Cell Vaccine (HDCV) Imovax® Rabies

    HDCV is prepared from the Pitman-Moore rabies virus strain grown in MRC-5
    human diploid cell culture. The vaccine is concentrated by ultrafiltration and
    inactivated with beta-propiolactone. A single-dose vial containing lyophilized vaccine
    is reconstituted with diluent to a volume of 1.0 ml just before administration.
    Imovax® Rabies is manufactured and distributed by Sanofi Pasteur, Inc. (phone
    800-VAC-CINE [800-822- 2463], http://www.vaccineplace.com/products).
  - (b) Purified Chick Embryo Cell Culture (PCEC) RabAvert®

PCEC is prepared by growing the Flury LEP fixed-virus strain in primary culture of chicken embryonic fibroblasts. The virus is inactivated with beta-propiolactone, and further processed with zonal centrifugation in a sucrose density-gradient to separate the final product from media and cell culture antigens. The vaccine is then lyophilized after addition of a stabilizer solution. RabAvert® is manufactured and distributed by <a href="mailto:GlaxoSmithKline">GlaxoSmithKline</a> (phone 866-475-8222,

https://www.gsksource.com/pharma/content/gsk/source/us/en/brands/rabavert.html).

2. Rabies Immune Globulin - Human (HRIG) provides immediate passive immunity that endures for only a limited time (half-life of approximately 21 days).

# Imogam® Rabies-HT, HyperRAB®, KEDRAB®

Human rabies immune globulin (HRIG) is an antirabies gamma globulin concentrated by cold ethanol fractionation from plasma of hyperimmunized human donors. Three preparations of HRIG are commercially available in the U.S.: Imogam® Rabies-HT (Sanofi Pasteur, Inc., phone 800-VAC-CINE [800-822-2463], https://www.vaccineshoppe.com/), HyperRAB® (Grifols Therapeutics, Inc., https://www.hypermunes.com/en/hcp/hyperrab-rabies), and KEDRAB® (Kedrion Biopharma, 1-855-353-7466, https://kedrab.com/). Rabies neutralizing

antibody content is 150 international units (IU) per ml for Imogam® Rabies-HT and KEDRAB®; both products are available in 2 ml and 10 ml vials for pediatric and adult use, respectively. HyperRAB® is super-concentrated to 300 IU/ml and available in 1 ml and 5 ml vials. All HRIG products are heat treated but contain no preservatives and should be kept refrigerated (2-8 °C) until use.

# D. Adverse reactions to rabies immunizing products

#### 1. Vaccine

Local reactions such as pain, erythema, and swelling or itching at the injection site were reported in approximately 30-75 percent of patients receiving HDCV or PCEC. Mild systemic reactions such as headache, malaise, dizziness, muscle aches, nausea, and abdominal pain have been reported in 5-50 percent of recipients. Anaphylactic, encephalitic, or neuroparalytic events have been rarely reported.

#### 2. HRIG

Local pain and tenderness at the injection site commonly occur following receipt of HRIG. A majority of recipients also experience mild systemic symptoms such as low grade fever and headache. No serious adverse events such as hypersensitivity or immune complex disease have been associated with HRIG.

HyperRab® and Imogam® Rabies-HT undergo multiple viral clearance procedures during preparation. There is no evidence that hepatitis B virus, human immunodeficiency virus, or other bloodborne pathogens have ever been transmitted by commercially available HRIG in the U.S.

# 3. Management of adverse reactions

Once initiated, rabies PEP should not be interrupted or discontinued because of local or mild systemic adverse reactions to rabies vaccine. Usually such reactions can be successfully managed with non-steroidal anti-inflammatory and antipyretic agents (e.g., ibuprofen or acetaminophen). For more severe reactions, consideration should be given to switching to another product. When a person with a history of hypersensitivity must be given rabies vaccines, pre-medication with antihistamines may be considered; epinephrine should be readily available to counteract anaphylactic reactions, and the person should be carefully observed immediately after administration.

Systemic anaphylactic or neuroparalytic reactions occurring during the administration of rabies vaccines, though rare, pose a serious dilemma for the attending physician. A patient's risk of developing rabies must be carefully considered before deciding to discontinue vaccination. The use of corticosteroids in the treatment of life-threatening neuroparalytic reactions carries the risk of inhibiting the development of active immunity to rabies. It is especially important in these cases that the patient's serum be tested for rabies antibodies following vaccination.

All serious systemic, neuroparalytic, or anaphylactic reactions to a rabies vaccine should be reported to the Vaccine Adverse Event Reporting System (VAERS) via a 24-hour toll-free telephone number (800-822-7967).

#### 4. Precautions and contraindications

# a. Immunosuppression

Persons with compromised immune function—whether by pre-existing medical condition (e.g., neoplasia) or exogenous immunosuppressives (e.g., corticosteroids)—may fail to develop complete and protective immunity after vaccination. Patients who are immunosuppressed should postpone PreEP if possible and consider avoiding activities for which rabies PreEP is indicated. Immunosuppressed persons for whom PreEP is critical should have their antibody titers checked following completion of the vaccine series. Failure to seroconvert after the third dose should be managed in consultation with appropriate public health officials. Immunosuppressive agents should not be administered during rabies PEP unless essential for the treatment of other conditions.

# b. Pregnancy

Because of the potential consequences of inadequate treatment of a rabies exposure, pregnancy is not considered a contraindication to rabies PEP. No increased incidence of abortion, premature births, or fetal abnormalities has been associated with rabies vaccination. If the risk of exposure to rabies is substantial, PreEP might also be indicated during pregnancy. Rabies vaccine given to a nursing mother does not affect the safety of breastfeeding for either mother or infant, and breastfeeding is not a contraindication to rabies vaccine.

#### c. Antimalarials

Concurrent use of antimalarial drugs may interfere with the immune response to rabies vaccination. In one study of persons undergoing PreEP with an intradermal rabies vaccine, individuals who were concurrently taking chloroquine had a lower geometric mean titer of anti-rabies antibodies at all test points compared to persons who were not taking antimalarials.<sup>4</sup> Nevertheless, all study subjects had serum antibody titers that exceeded the threshhold that is considered adequate for protection (complete neutralization at 1:5 on RFFIT). Data are not available as to whether this same immunosuppressive effect occurs with other antimalarial drugs or with rabies PreEP using an intramuscular vaccine.

# d. Allergies

Persons who have a history of serious hypersensitivity to rabies vaccine should be revaccinated with caution.

#### 5. Cost

Coverage for rabies immunization, for both PreEP and PEP, varies among health insurance plans. Options are available to persons in need of PEP who are uninsured or otherwise cannot afford treatment.

- a. Rabies vaccine (CPT Codes 90675/90676, and 90460/90461 or 90471/90472) and HRIG (CPT Codes 90375/90376 and 96372) are covered for Medi-Cal eligible persons. Eligibility may need to be determined by emergency certification request at the county welfare office.
- b. For individuals who are ineligible for Medi-Cal, have annual income at or below 200 percent of the federal poverty level, and reside in participating counties, the cost of

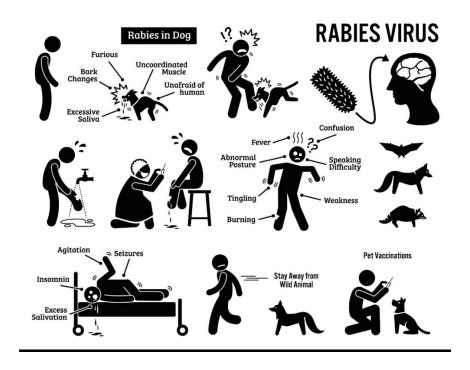
- rabies PEP may be covered through the California County Medical Services Program.
- c. Both rabies vaccine manufacturers have patient assistant programs that provide medications to uninsured or underinsured patients. To be eligible, patients must be indigent, uninsured, ineligible for Medicare or Medi-Cal, have household income below federal poverty level, and the attending physician must waive all fees associated with treatment. Eligibility requirements differ between companies and they should be contacted directly to discuss whether a patient is eligible for their program. Sanofi Pasteur's Indigent Patient Program (providing Imogam<sup>®</sup> Rabies-HT and Imovax<sup>®</sup> Rabies) is administered through the National Organization for Rare Disorders. Information is available by telephone (877-798-8716) or e-mail (nnadiq@ rarediseases.org). Information on Novartis Pharmaceuticals' Patient

  Assistance Program for RabAvert<sup>®</sup> is available at 800-277-2254 or http://www.patientassistancenow.com/info/programstoaccessmedicines/patientassistanceinformation.jsp.

#### References

- <sup>1</sup> <u>Human Rabies Prevention United States, 2008, Recommendations of the Advisory Committee on Immunization Practices.</u> MMWR 2008; 57(RR-1):1-28. http://www.cdc.gov/mmwr/preview/mmwrhtml/rr5703a1.htm
- <sup>2</sup> <u>Use of a Reduced (4-Dose) Vaccine Schedule for Postexposure Prophylaxis to Prevent Human Rabies Recommendations of the Advisory Committee on Immunization Practices.</u> MMWR 2010; 59(RR-2):1-9. http://www.cdc.gov/mmwr/preview/mmwrhtml/rr5902a1.htm
- <sup>3</sup> <u>Compendium of Animal Rabies Prevention and Control, 2011, National Association of State Public Health Veterinarians.</u> http://www.nasphv.org/documentsCompendia.html
- <sup>4</sup> Pappaioanou M, Fishbein DB, Dreesen DW, et al. Antibody response to pre-exposure human diploid cell rabies vaccine given concurrently with chloroquine. N Engl J Med 1986; 314:280–4.

# Want to learn more about RABIES in Los Angeles County?



Take the online training available here:

http://publichealth.lacounty.gov/vet/Shelter\_rabies\_training.htm

Take the VPH quiz afterwards and encourage your coworkers to do the same. Go to:

surveymonkey.com/r/VPHrabiesquiz

Certificates of completion can be printed out afterwards to verify that you passed!