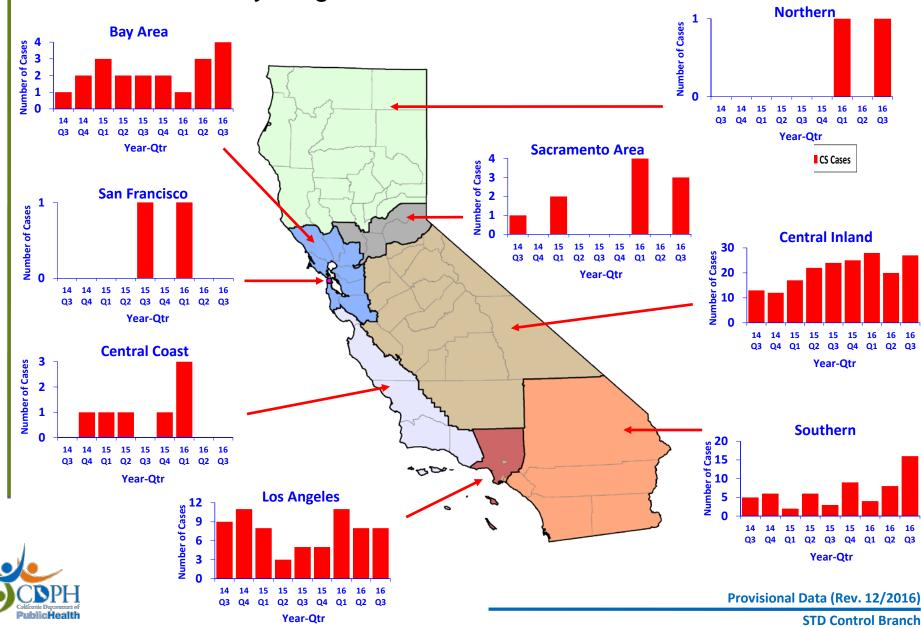
California's High Priority STD Cases: What does 2016 tell us?

Rilene A. Chew Ng, MPH, DrPH Nicole Burghardt, MPH, Joan Chow, DrPH California Department of Public Health, STD Control Branch California Syphilis Prevention Summit, Los Angeles Jan 10, 2017



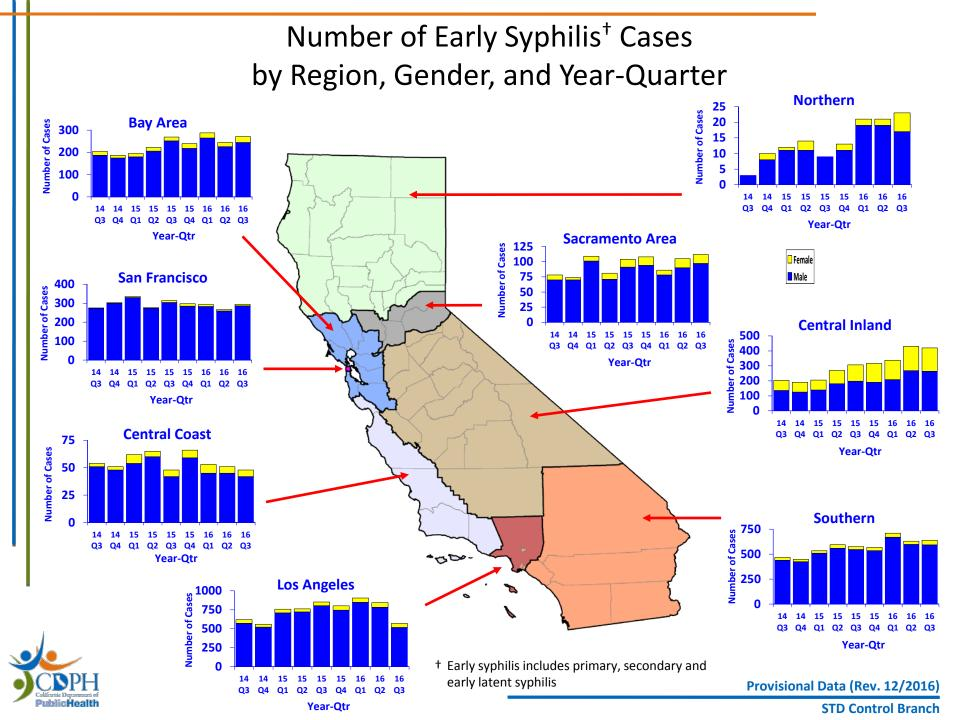
Number of Congenital Syphilis Cases by Region and Year-Quarter of Birth



ONE CS case is a sentinel event at the local level

CS case trends in 2016*	Local Health Jurisdictions
Zero to 1+ cases	Butte, Colusa, Contra Costa, Kings, Long Beach, Riverside, Sacramento, San Bernardino, Santa Barbara, Santa Clara, San Francisco, Tulare, Tuolumne, Ventura
High morbidity	Fresno, Kern, LA, San Joaquin
Decreases	Alameda, Imperial, Monterey, Pasadena, San Mateo, Sonoma, Stanislaus
1	O201 CS Cases Projected for 2016181201651(2016 to date)

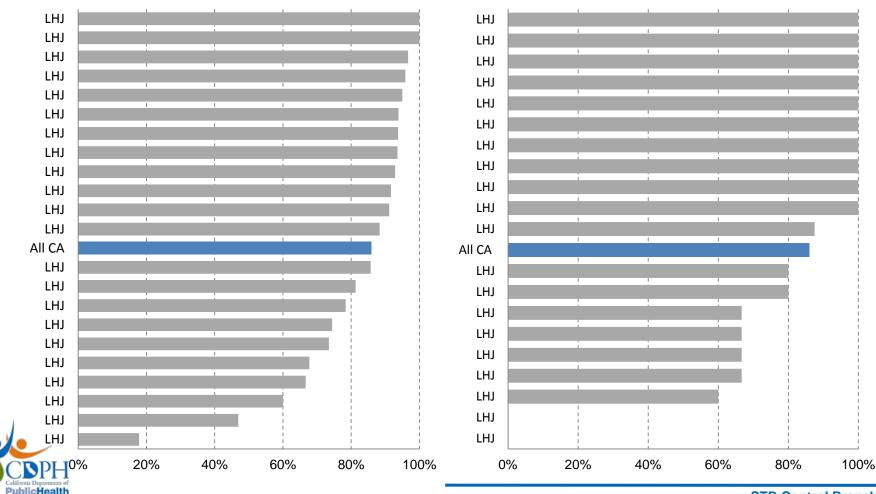
*As of case reports received January 4, 2017



Completeness of pregnancy status, Females of reproductive age (15-44) diagnosed with syphilis in California, Q1-Q3 2016

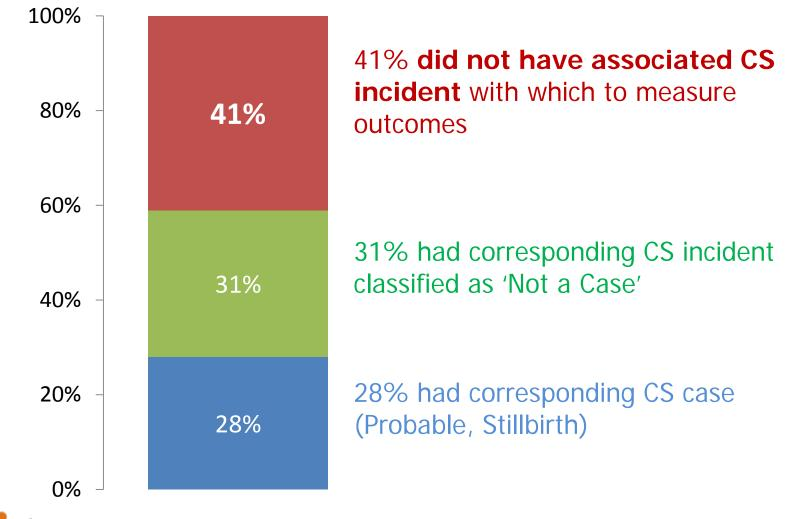
LHJs with ≥10 female cases (range 10-352 cases)

LHJs with <10 females cases (range 1-8 cases)



STD Control Branch

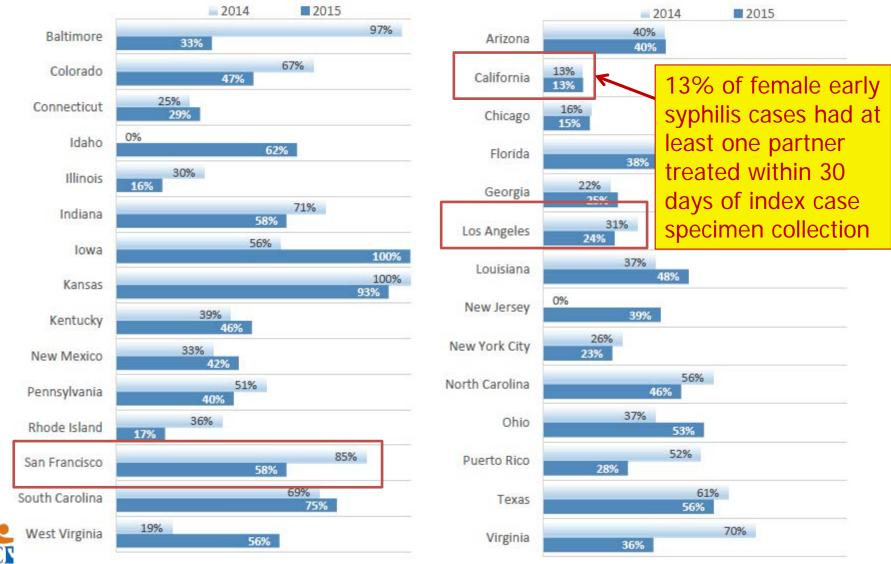
Birth outcomes for pregnant* female syphilis cases diagnosed in CPA, 2015 (n=399)





* 'Pregnant female' criteria: 1) PREGNANT=YES, or 2) female case with associated CS incident in CaIREDIE (regardless of pregnancy status)

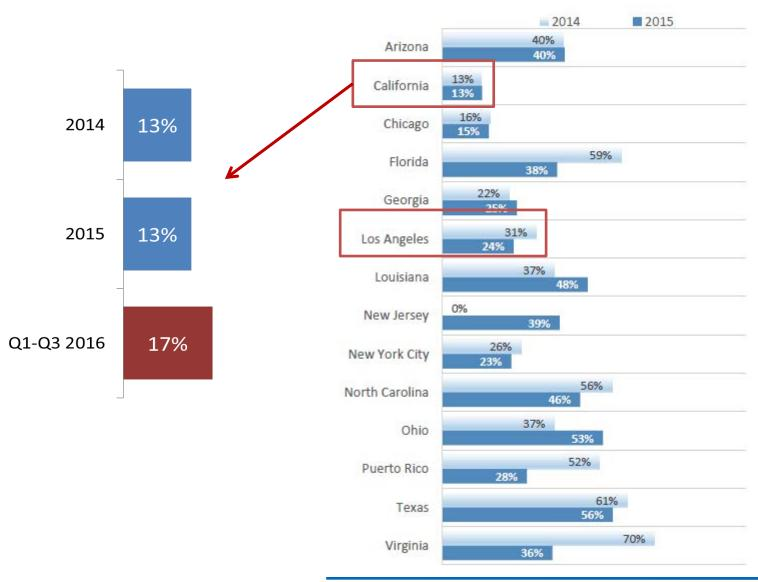
Partner treatment for female early syphilis cases, 2014-2015 How does California measure up?



PublicHealth

STD Control Branch

Partner treatment for female early syphilis cases, 2014-2016 Q1-3 How does California measure up?



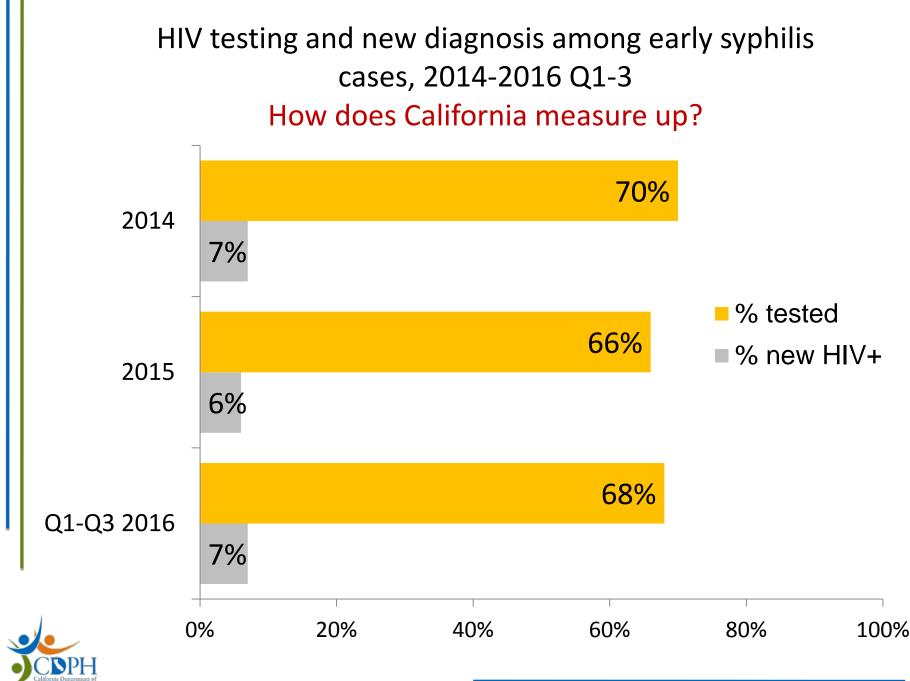


STD Control Branch

Program Outcome Measure: HIV testing among early syphilis cases, 2015 How does California measure up?

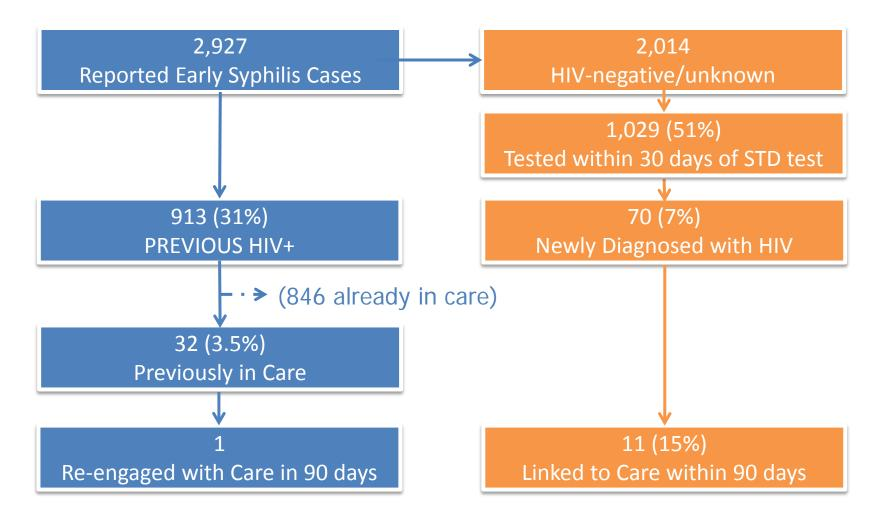
Alabama	89%	Los Angeles	78%
Washington	83%	Ohio	72%
Pennsylvania	67%	Arizona	70%
Massachusetts	63%	California	66%
Missouri	60%	Texas	63%
San Francisco	58%	Puerto Rico	60%
Virginia	51%	Tennessee	46%
Nevada	49%	Maryland	46%
Oregon	44%	, North Carolina	38%
Philadelphia	39%	Georgia	30%
New York State	36%	New York City	26%
Michigan	32%	Chicago	22%
Illinois	24%	-	
Mississippi	14%	Florida	21%
1		Louisiana	10%



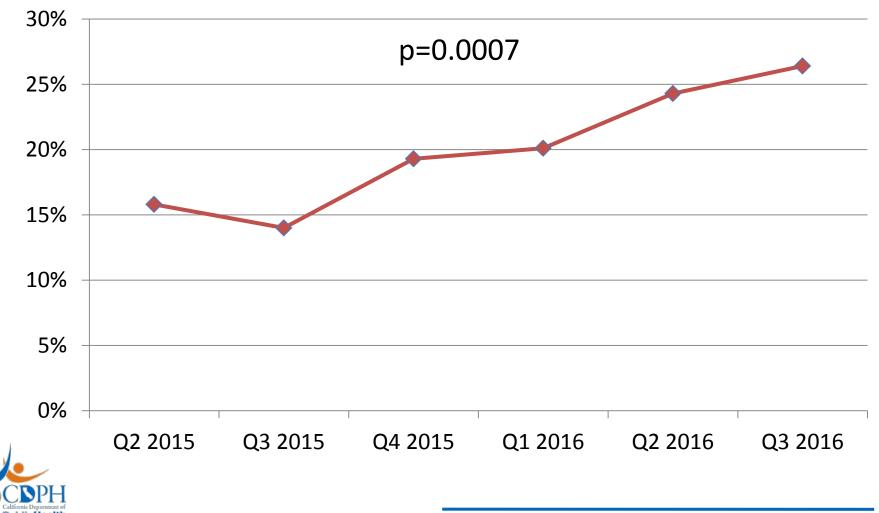


STD Control Branch

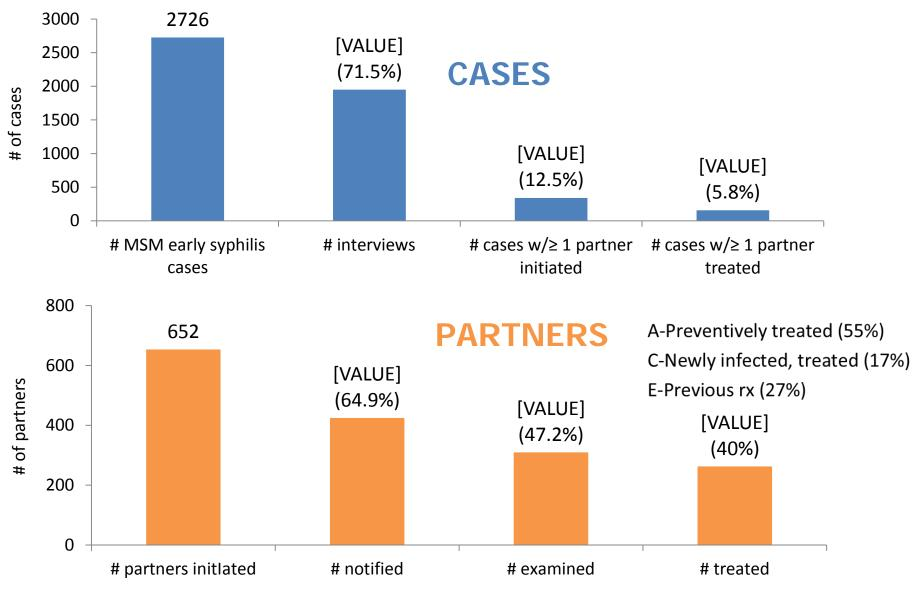
Early syphilis/HIV co-infected cases, CPA 2016 Q1-2: Linkage to care for previous/new HIV+



Increases in self-reported PrEP use among interviewed HIV-negative MSM with early syphilis, CPA



MSM partner services outcomes for early syphilis, CPA 2016 Q1-3



What are some **upstream** solutions to improvement?

- ELR flags for prenatal, labor/delivery reactors
- STD/HIV data integration for more rapid assessment of coinfection and care status
- Improve case management functionality

What are some **downstream** solutions to improvement?

- ensuring partners are linked/documented appropriately
- HIV testing, linkage to care on Health Dept. Follow-up Tab
- others?

