HIV Care and Treatment Service Utilization 2010 Year End Report

Juhua Wu
Office of Planning
County of Los Angeles Department of Public Health
Division of HIV and STD Programs

Commission on HIV May 10, 2012





HIV/AIDS in Los Angeles County

2010 Estimated number of PLWHA: ~62,000

Estimated number of diagnosed PLWHA*
 48,841

Estimated number of undiagnosed/unaware: ~13,000

PLWHA accessing DHSP-funded Services: 19,139

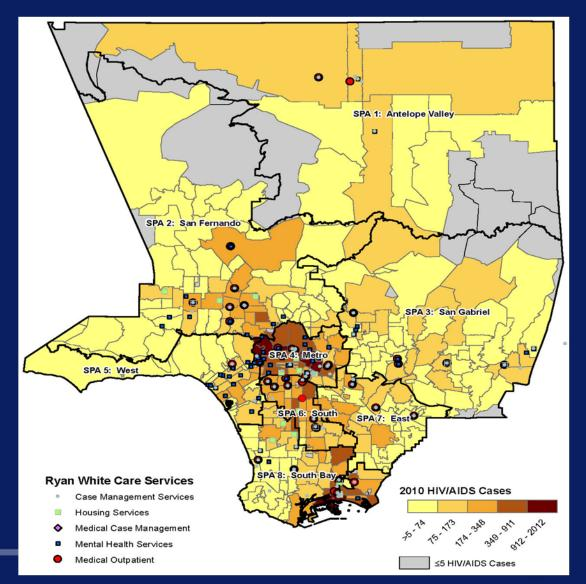
- 39% of diagnosed PLWHA in L.A. County
- 15,834 had at least 1 medical visit
- 1,731 were new clients
 - 79% accessed medical care
- 1,118 returned to the system of care

^{*}Los Angeles County eHARS, cases reported as of August 31, 2011, including named, coded, and pending cases.





Distribution of DHSP-funded Care Service Sites and HIV/AIDS Cases in LAC





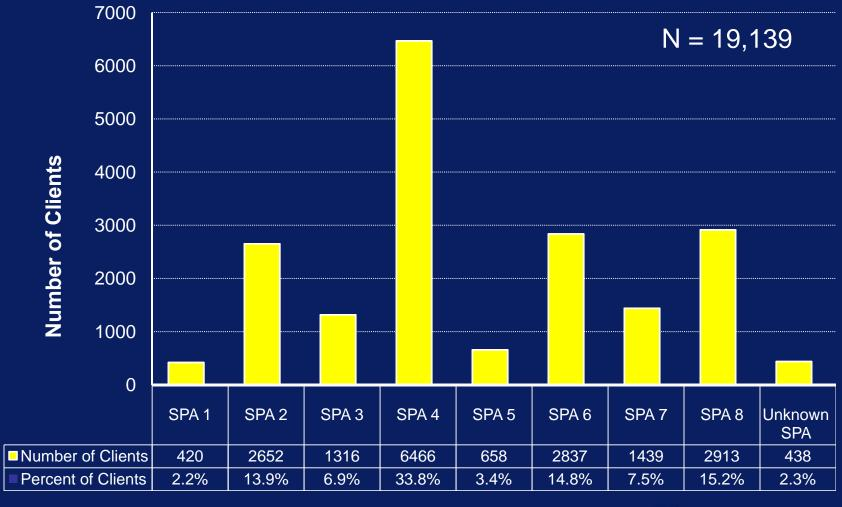
Total Clients Served in FY 2010

Total clients	19,139	
Clients who had at least one medical visit	15,834 (83%)	





Client Distribution by Residence SPA



Data Source: Casewatch FY 2010 (March 2010 – February 2011)



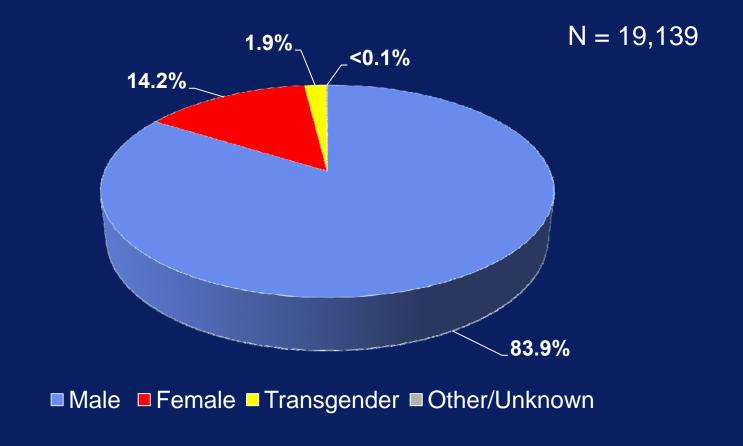


Client Summary





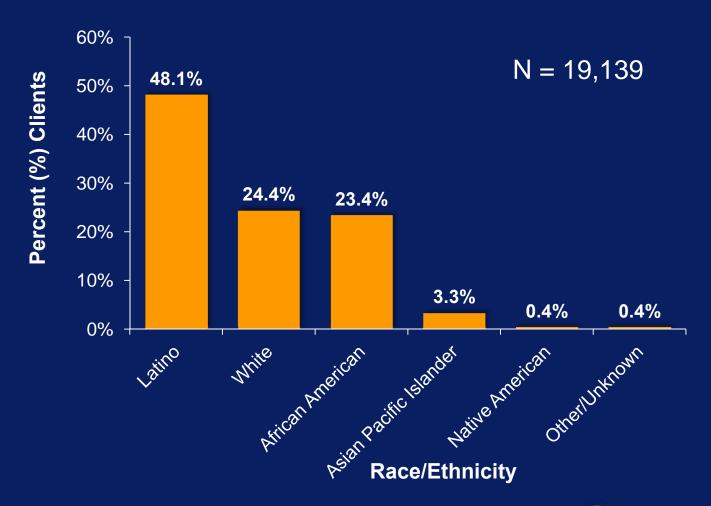
Gender Distribution of All Ryan White Clients, FY 2010







Race/Ethnicity of All Ryan White Clients FY 2010

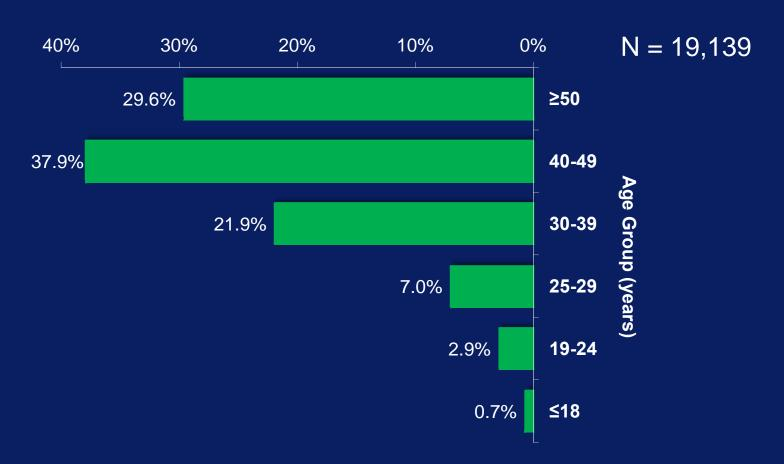






Age Group Distribution of All Ryan White Clients, FY 2010

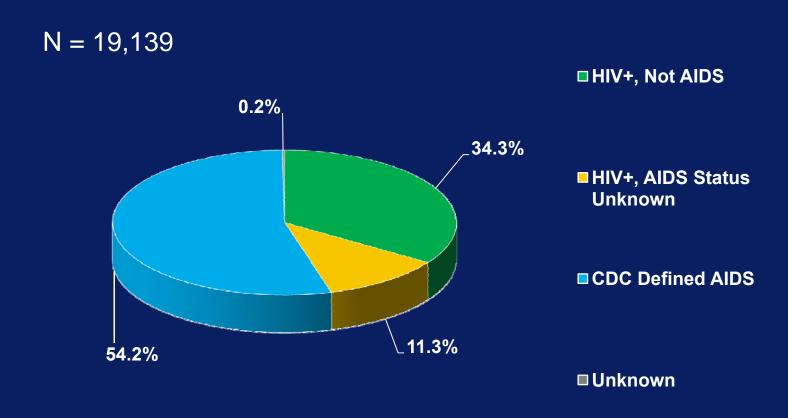
Percent (%) Clients







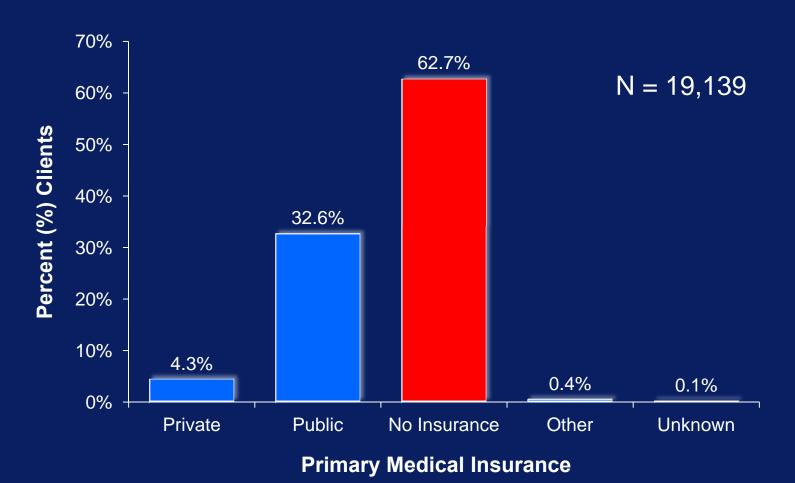
HIV/AIDS Status of All Ryan White Clients, FY 2010







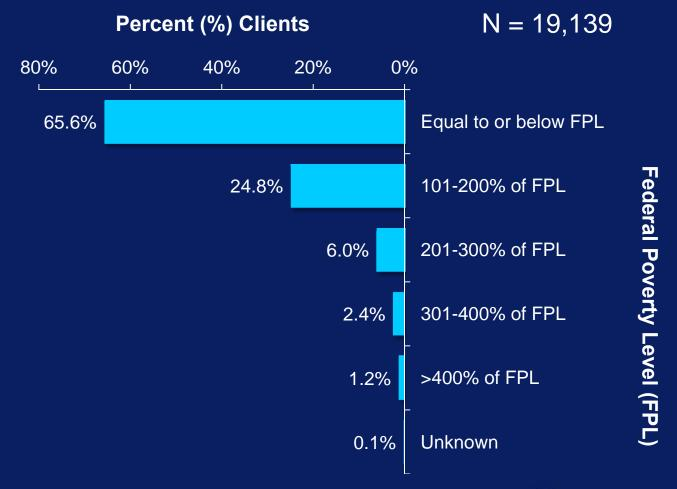
Primary Medical Insurance Status of All Ryan White Clients, FY 2010







Distribution of All Ryan White Clients by Federal Poverty Level, FY 2010







Patterns of Service Utilization





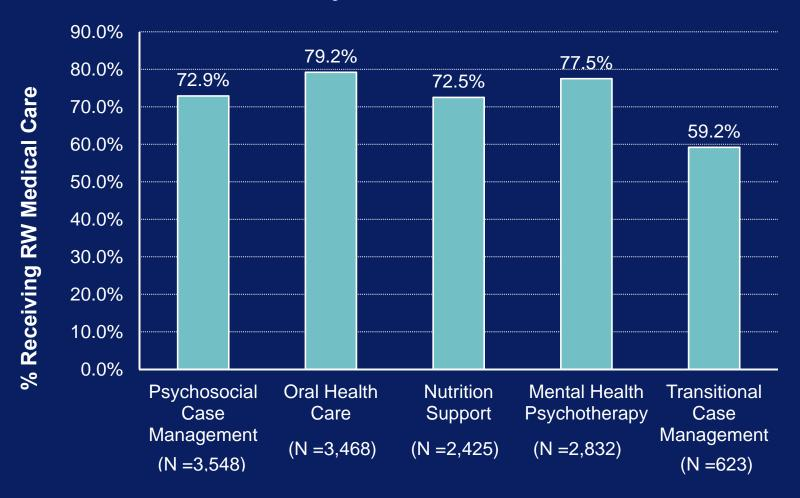
Service Utilization Summary

Service Category	No. Clients Served	% Clients Served
Medical Outpatient	15,834	82.7%
Psychosocial Case Management	3,548	18.5%
Oral Health Care	3,468	18.1%
Mental Health Psychotherapy	2,832	14.8%
Nutrition Support	2,425	12.7%
Medical Case Management	2,237	11.7%
Mental Health Psychiatry	1,920	10.0%
Medical Specialty	1,263	6.6%





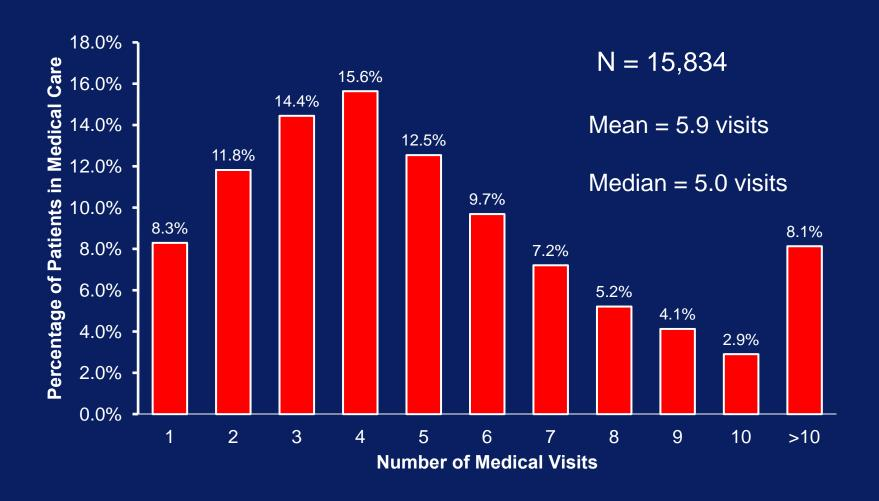
Utilization of Medical Care For Clients in Various Ryan White Services







Frequency of Medical Visits







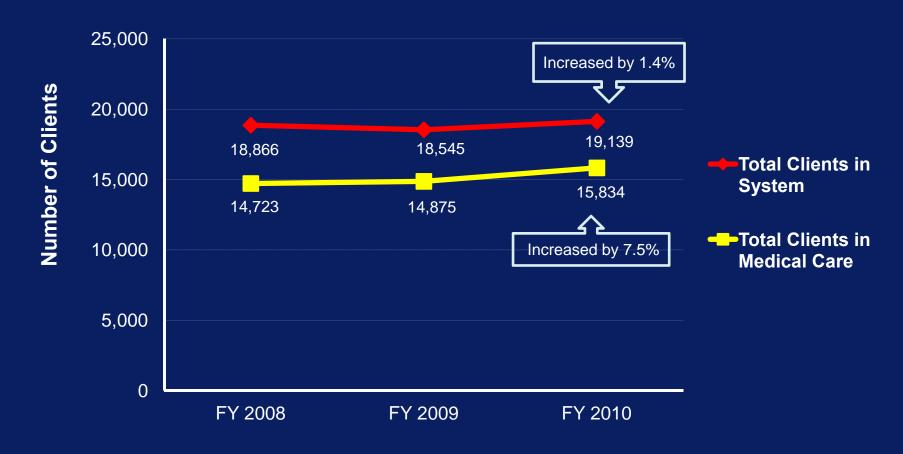
Comparisons

FY 2008 - FY 2010





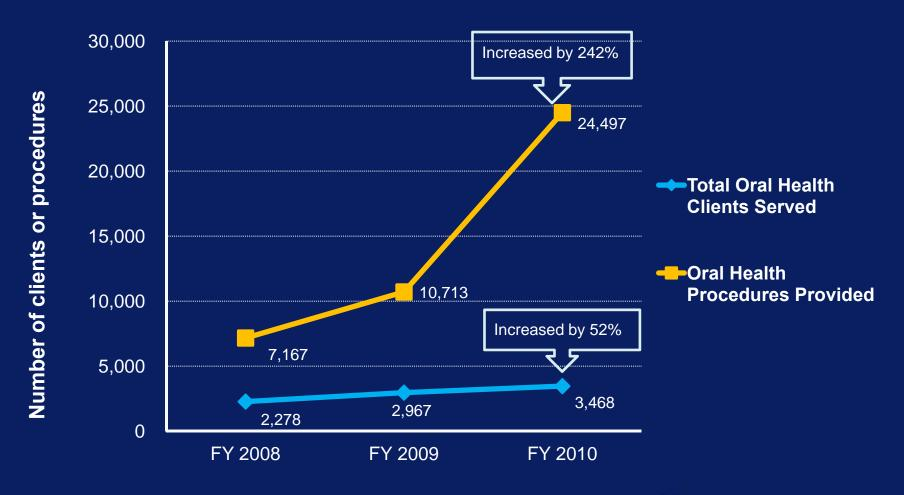
Ryan White Clients Receiving Medical Care, FY 2008-2010







Ryan White Clients Receiving Oral Health Care, FY 2008-2010















Poverty and Lack of Health Insurance among Ryan White Clients, FY 2008 - 2010



Data Source: Casewatch FY 2010 (March 2010 – February 2011)









Service Utilization Data Limitations

- Represent service utilization at a specific point in time (date of data extraction)
- Clients served and services delivered should be considered in the context of financial investment/expenditures
 - by DHSP
 - Outside of system (e.g., elimination of Denti-Cal)





Service Utilization Data Limitations

- Accuracy and completeness of data rely heavily on service providers data input
- Service units mean different things for different service categories
- Important clinical data via data transfer are still missing
- Lack a good way to identify clients who exit the care system





Division of HIV and STD Programs
600 South Commonwealth Ave., 10th Floor
Los Angeles, CA 90005
Phone (213) 351-8000
http://www.lapublichealth.org/aids/



