# Methamphetamine Investment Year Two Recommendations

Mario Pérez, Jane Rohde\* Dorothy de Leon, Joy Alumit\*\*

\*Office of AIDS Programs and Policy

\*\*Alcohol and Drug Program Administration

County of Los Angeles, Department of Public Health





All Agency Meeting February 13, 2009

#### **Overview of Year One Meth Investment Plan**

Treatment

Prevention

Community Level Prevention

Training

Evaluation

#### \$1,000,000 Treatment (Tx) Investment

MSM: 47.5% (\$475,000)

Young Women 47.5% (\$475,000)

Training/Education/TA 5% (\$50,000)



#### \$750,000 Education & Prevention Investment

3% (\$250,	UUU)
	3% (\$250,

- Young Women 33.3% (\$250,000)
- Community LevelPrevention 24.0% (\$180,000)
- Training/TA 6.7% (\$50,000)
- Evaluation Services 2.7% (\$20,000)

#### Prevention: MSM and Young Women

- MSM (OAPP)
- Friends Research Institute, Inc.
  - Post Exposure Prophylaxis/ Contingency Management Pilot Project
  - Bio-behavioral intervention targeting HIV- methusing MSM
- Young Women (ADPA)
  - 13 prevention providers



#### **Community Level Prevention Partners**

1 Antelope Valley Meth Task Force Tarzana Treatment Center

2 San Fernando Valley Meth Network CRI-Help Inc.

3 San Gabriel Valley Meth Task Force SSG- APAIT

4 Metro Crystal Meth Task Force Being Alive

5 Westside Crystal Meth Coalition Common Ground

6 SOLA CMT In The Meantime Men's Group

7 East LA Crystal Meth Task Force The Wall/Las Memorias

8 Long Beach Meth Task Force CSULB CBRS

Technical Assistance and Consultant

**Brad Leathers** 

#### Training/Education and Technical Assistance

- Investment Level: \$100,000
  - \$50,000 out of the \$750,000
  - \$50,000 out of the \$1,000,000

#### **Trainers Identified:**

- Dr. Steve Shoptaw, PhD (UCLA)
- Dr. Neva Chauppette, PsyD
- Gay and Lesbian Center (Mike Rizzo)



### Recommendations for Year Two Meth Investment Plan

Treatment

Prevention

Community Level Prevention

Training

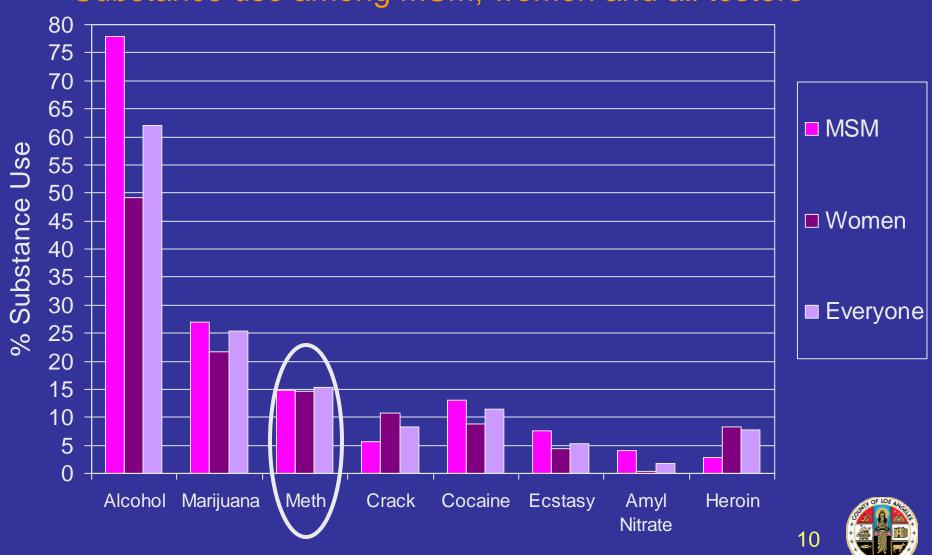
Evaluation

### **Treatment**



# Los Angeles County HIV Counseling and Testing Data, 2007

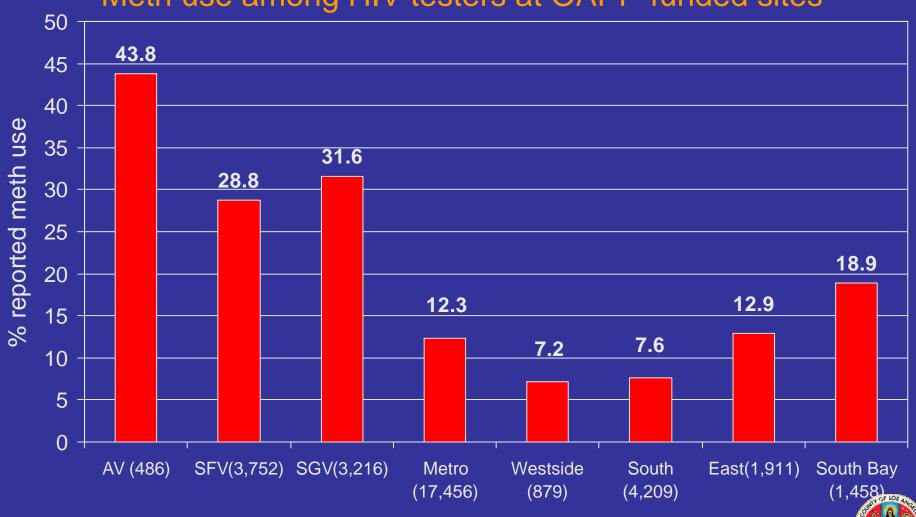
Substance use among MSM, women and all testers



Source: 2007 LAC HCT Data

# Los Angeles County HIV Counseling and Testing Data, 2007

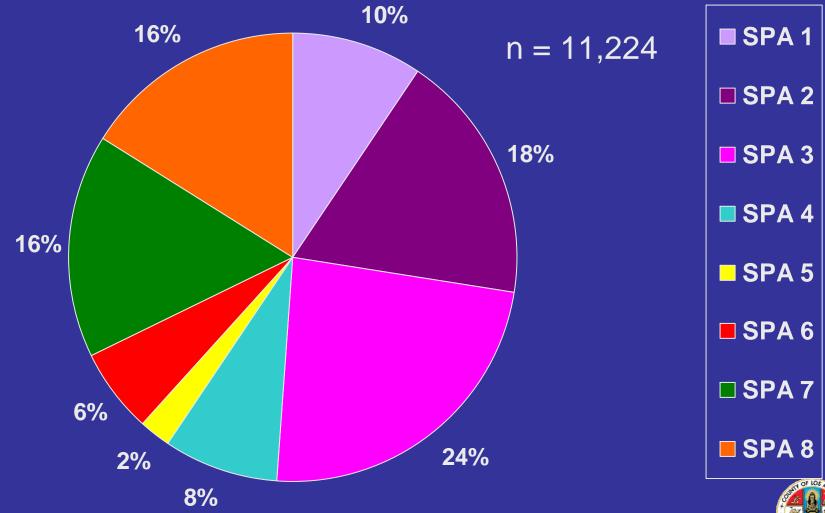
Meth use among HIV testers at OAPP-funded sites



Source: 2007 LAC HCT Data

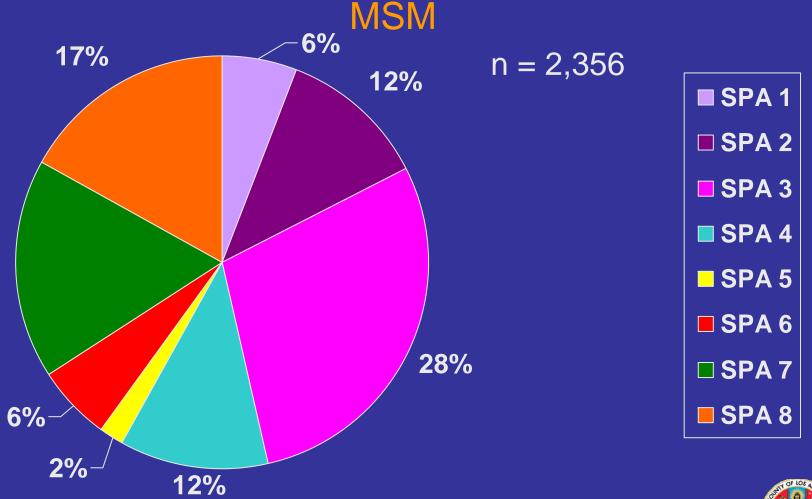
### Los Angeles County Treatment Admission Data, 2007/08

#### Meth admissions at ADPA treatment facilities by SPA



# Los Angeles County Treatment Admission Data, 2007

Meth admissions at ADPA treatment facilities among





#### \$475,000 Tx Investment (OAPP)

3 existing providers to deliver enhanced, specific services:

Rainbow Bridge

Van Ness Recovery House

Tarzana Treatment Centers

#### **OAPP Tx Investment: Data to Date**

	# of unduplicated clients	# seroconversions in treatment	Primary mode of administration	# injected meth (past 6 months)	Receptive unprotected sex under the influence of meth (past 12 months)*
RAINBOW BRIDGE	23	0	Injection: 3 Smoking: 8 No answer: 12	10	MSM: 3 IDU: 2 HIV+: 1 Male: 1 Drugs/\$: 0
TARZANA TREATMENT CENTERS	6	0	Injection: 1 Smoking: 4 Snorting: 1 No answer: 0	1	MSM: 1 IDU: 1 HIV+: 1 Male: 1 Drugs/\$: 1
VAN NESS RECOVERY HOUSE	21	0	Injection: 3 Smoking: 7 Snorting: 3 No answer: 8	9	MSM: 6 IDU: 4 HIV+: 4 Male: 7 Drugs/\$: 3

<sup>\*</sup>note: potential for overlap since client can have self-reported more than one risk behavior

#### **OAPP Tx Investment: Qualitative Data**

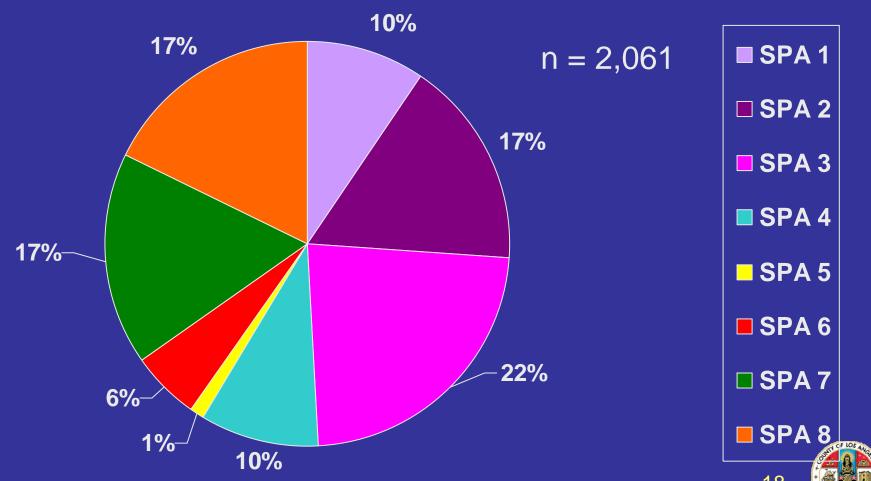
- Follow up data (to date)
  - 8 out of 9 clients at Van Ness upon 3 month follow up are still sober
  - They are also engaging in safe sex (ie: protected) and are HIV-
  - Most of them continue to be in therapy and address issues such as anger management and relationship challenges
  - 13 out of 17 discharged clients from Rainbow Bridge are still HIV- at 3 months (4 are unknown)
  - 9 are sober, 4 have relapsed and 4 are unknown
  - 4 identified as bisexual
  - Most of the HIV- "graduates" are volunteering and staying close to the house which is not the case with their HIV+ counterparts

### Program Responsiveness: what have we learned?

- A continued need for HIV- slots given agencies are working at full capacity
- 100% of clients contacted have remained negative to date upon follow up indicating treatment is prevention
- Technical assistance is a key component to ensure specific services are being implemented
- Given the complexities of this drug, linkages between department of mental health and substance agencies, including a licensed mental health clinician on site for assessment, is crucial,

### Los Angeles County Treatment Admission Data, 2007

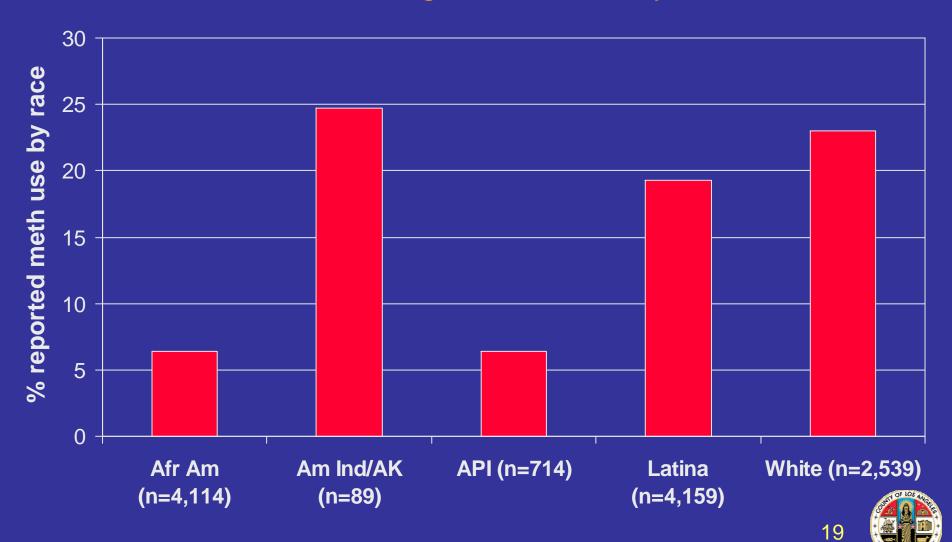
Meth admissions at ADPA treatment facilities among women >=26 years of age



Source: Los Angeles County Participant Reporting System (LACPRS), State Alcohol and Drug Programs Data Reporting System, 2004/5

# Los Angeles County HIV Counseling and Testing Data, 2007

Meth use among women tests by race



Source: 2007 LAC HCT Data Note: Other/Unknown category not included

#### \$475,000 Tx Investment (ADPA)

9 existing providers to deliver enhanced, specific services:

- Outpatient
  - Behavioral Health Services
  - Children's Hospital of Los Angeles
  - El Proyecto Del Barrio
  - National Council on Alcoholism and Drug Dependence of the San Fernando Valley
- Residential
  - CLARE Foundation
  - CRI-Help, Inc
  - Didi Hirsch
  - Tarzana Treatment Centers
  - Van Ness Recovery House



### Program Responsiveness: what have we learned?

- Providers have served approximately 130 women to date
- Meth continues to affect women at high rates in Los Angeles County, particularly White, Latina and Native American females
- Gender-responsive programs are needed to adequately assess the unique issues females present with upon treatment admission
  - Sexual risk
  - Rates of depression
  - Pregnancy risk
  - Weight loss issues
- Along with residential gender-responsive programs, need a link to an outpatient program to ensure success

### Prevention

# PEP/CM Prevention Pilot Intervention: Update

- Completed Institutional Review Board (IRB)
   Review at Friends Research Institute
- Completed FDA IRB
- Designed and distributing recruitment flyers

#### **Prevention Providers ADPA: Update**

- Served approx 3,422 women (Jan Dec 2008)
  - Includes single and recurring services
- Conducted assessments indicating main factor in all communities = availability and access to meth
  - Problem Locations Identified:
    - Parks or other open spaces (i.e., alleys, parking lots)(75%)
    - School campuses (50%)



#### Prevention Providers ADPA: Update (con't)

- July December 2008 developed work plans based on these findings
- Work Plans included:
  - Classroom and community-based education, outreach, problem identification and referral
  - Collaborations to develop comprehensive community and environmental strategies
    - School officials
    - Parents
    - Law enforcement



# Community Level Prevention

#### **Community Level Prevention (CLP)**

- Enhance current outreach and utilize a grassroots approach
- Community determines the need, target population and appropriate activities
- 8 lead agencies identified per SPA
- Groups will conduct meetings, trainings, outreach efforts and development of materials and resources for dissemination

#### **CLP: Activities to Date**

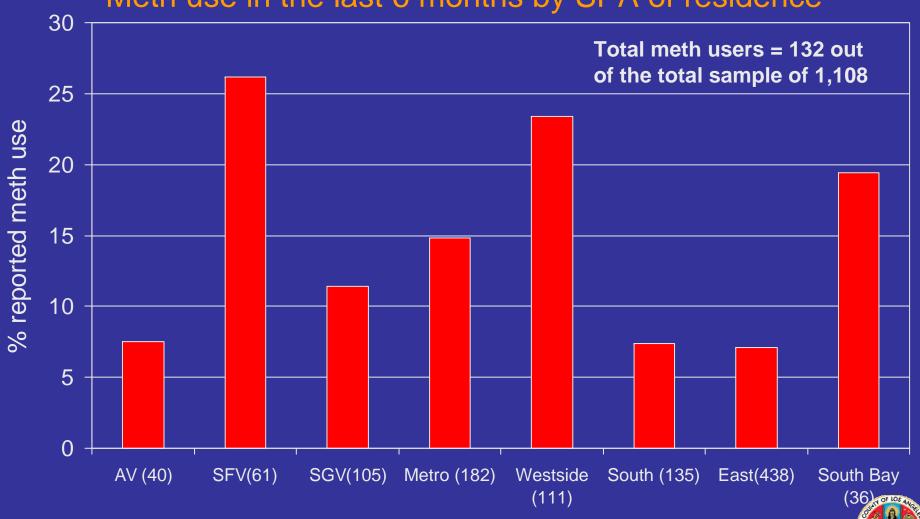
SPA	# meetings	target pop	brochure	#trainings
1	10	women/youth	yes	6
2	10	women/gay men	yes	4
3	9	API women/youth	yes	5
4	10	gay men	yes	4
5	11	women/youth	yes	4
6	7	AA MSM	yes	2
7	12	Latino women/yout	h yes	4
8	9	gay men	yes	4 28

### **Outreach Surveys**

Frequency of meth use...Have you ever used meth? Have you used meth in the past 6 months?

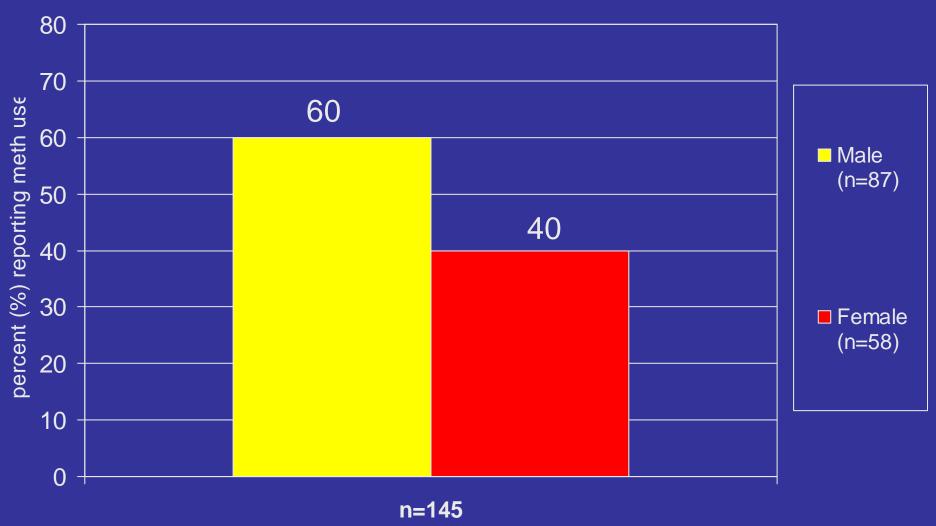






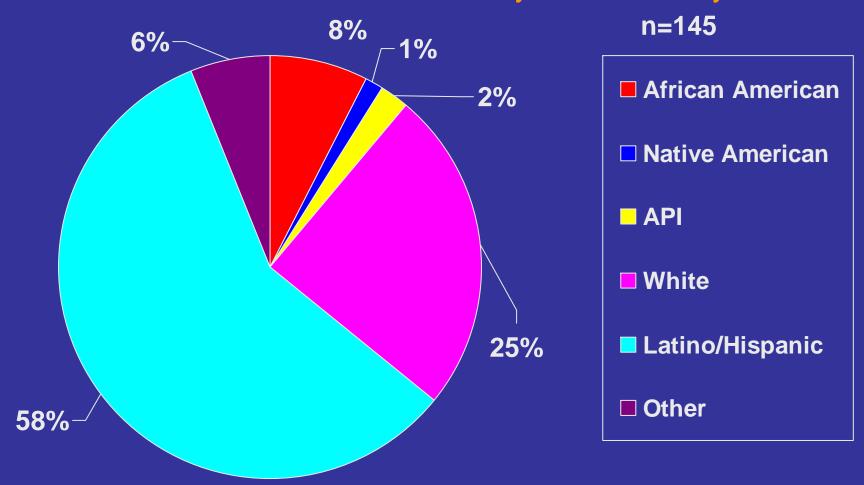
31

#### Meth use in the last 6 months by gender





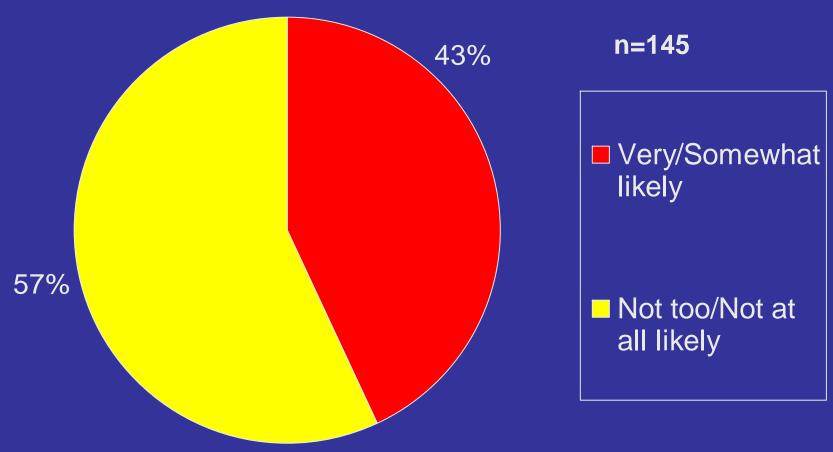
#### Meth use in the last 6 months by race/ethnicity



\*Note: People who marked more than one R/E were classified as other

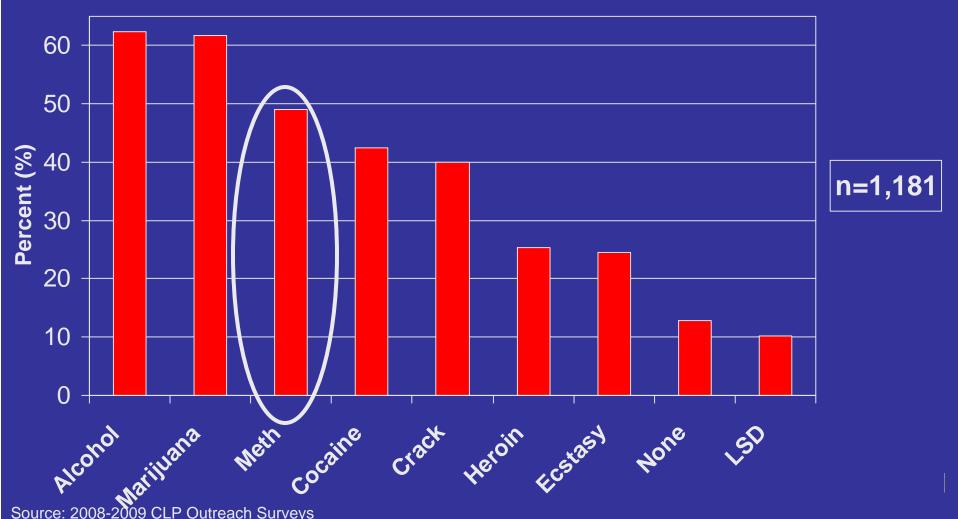


Among those who used meth in the past 6 months how likely are you to try meth in the future?



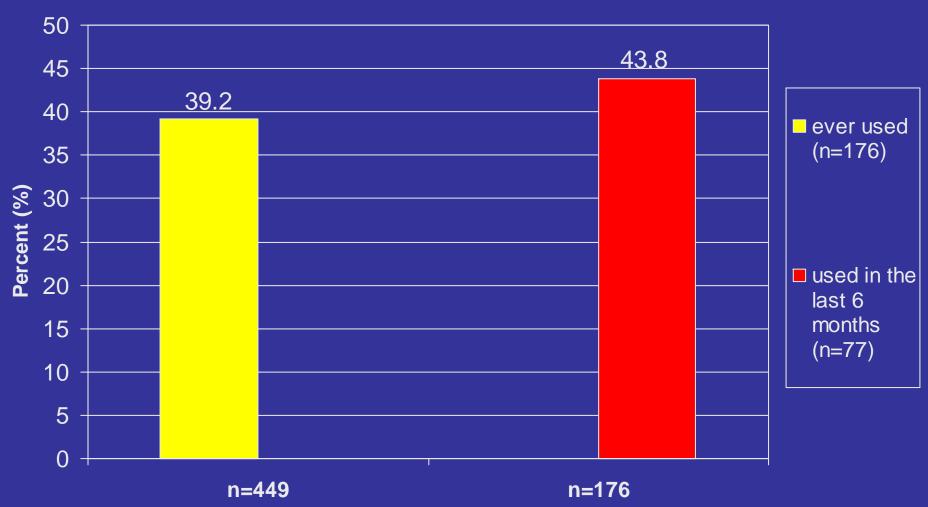


Which of the following drugs are a significant problem in your community?



### MSM Outreach Surveys

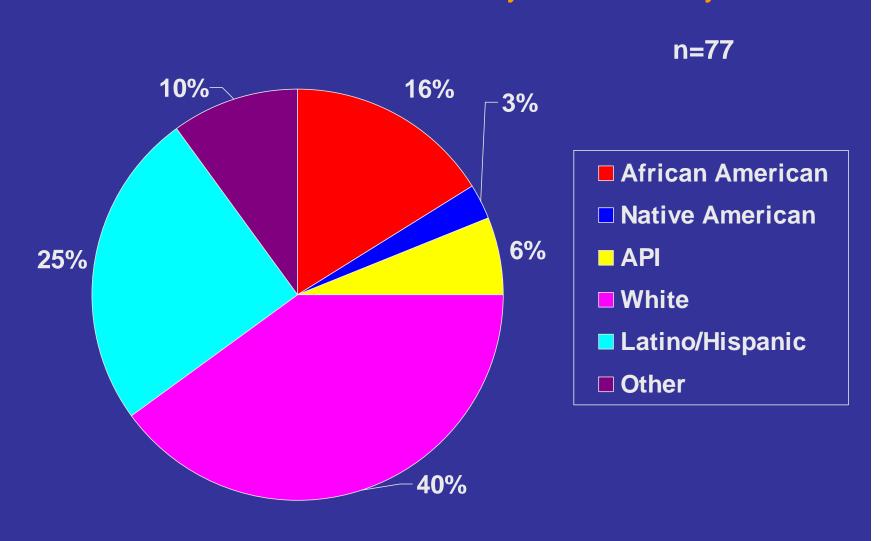
Frequency of meth use...Have you ever used meth? Have you used meth in the past 6 months?



Source: 2008-2009 CLP Outreach Surveys

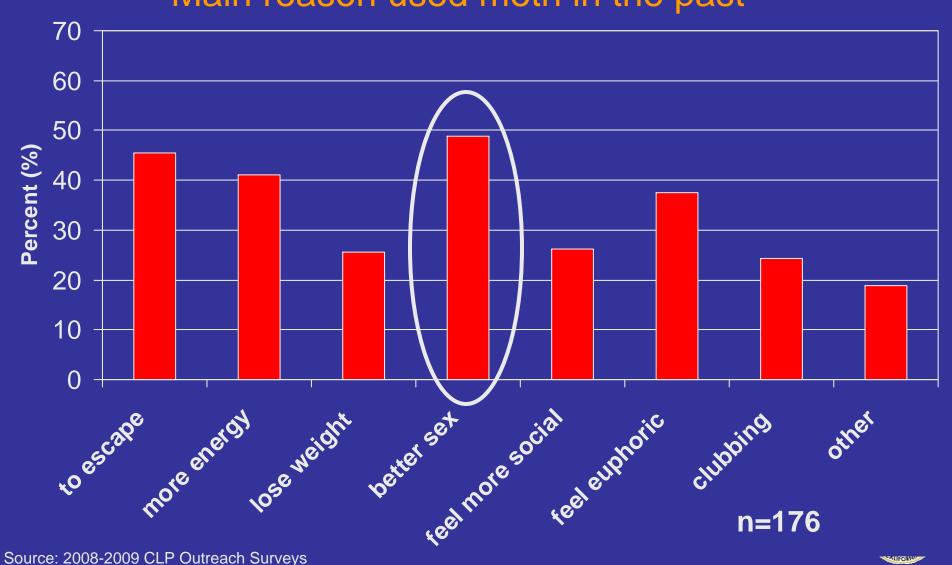


Meth use in the last 6 months by race/ethnicity

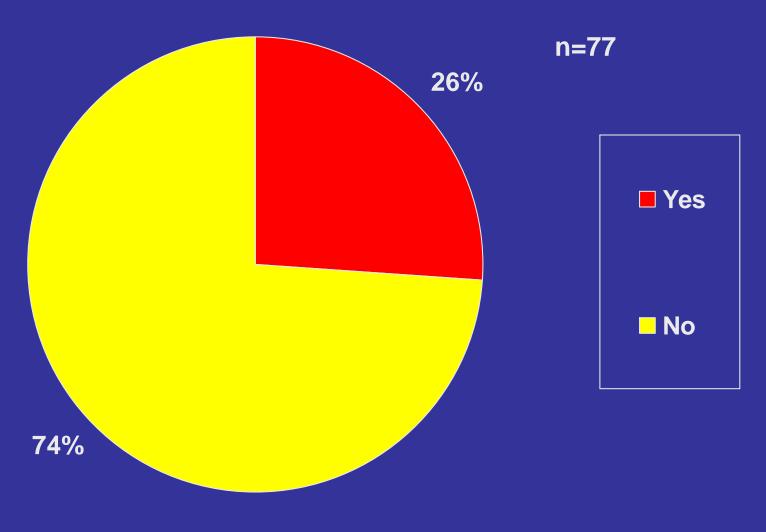


Source: 2008-2009 CLP Outreach Surveys

#### Main reason used meth in the past



If used meth in the past 6 months, did you inject?



Source: 2008-2009 CLP Outreach Surveys

## Summary: What are these data saying?

- Continued need for awareness and education around meth use, particularly among Latinos
  - 4 out 10 people in the sample used meth in the last 6 months
  - 58% of meth users were Latino, 25% were white
- Meth was identified only behind alcohol and marijuana as the most pressing problem in communities
- 43% of those who used, indicated they would likely use again

# Summary: What are these data saying? (con't)

- High use of meth among MSM (44%) indicates continued need for outreach and education to this population, especially with regards to sexual behaviors (main reason for using meth was to enhance sexual pleasure)
- Still primarily being used among white MSM (40%)
   with 25% of Latino MSM reporting use
- Over ¼ of MSM in this sample who use meth inject it, indicating high level of dependence and a need for education and testing around Hepatitis C

# Training

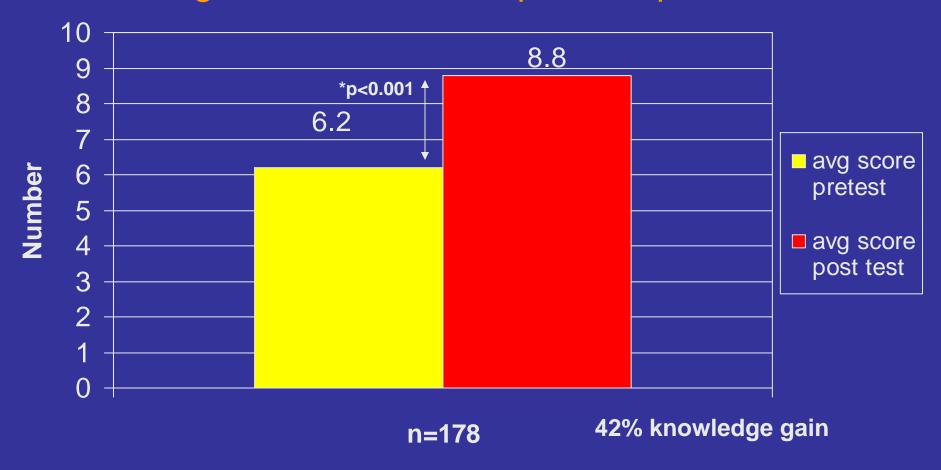
# **Training: Update**

- Community Trainings (n=26)
  - Diverse set of topics including: meth 101, meth use among distinct populations, resources for family/friends, consequences of meth on the brain
    - Future trainings: Train the Trainers, How to make a referral/do outreach and translation of materials
- Treatment providers serving women
  - 3 trainings: 3 hours in length
- Hours of Technical Assistance to date (ongoing)
  - MSM = 175 hours
  - Young women = 20 hours



## **Meth 101 Trainings**

#### Average scores between pre-and post-tests

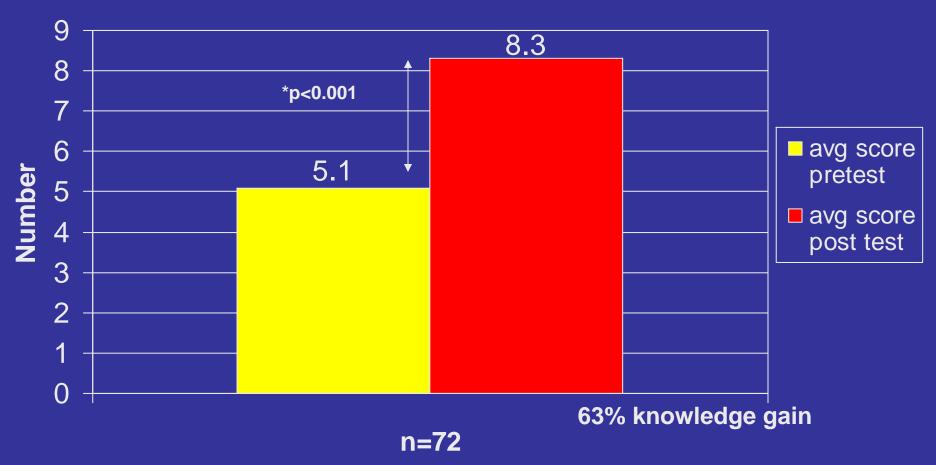


Note: Includes 8 Meth 101 trainings

CALIFORNIA CALIFORNIA

## Meth and Youth Trainings

#### Average scores between pre-and post-tests

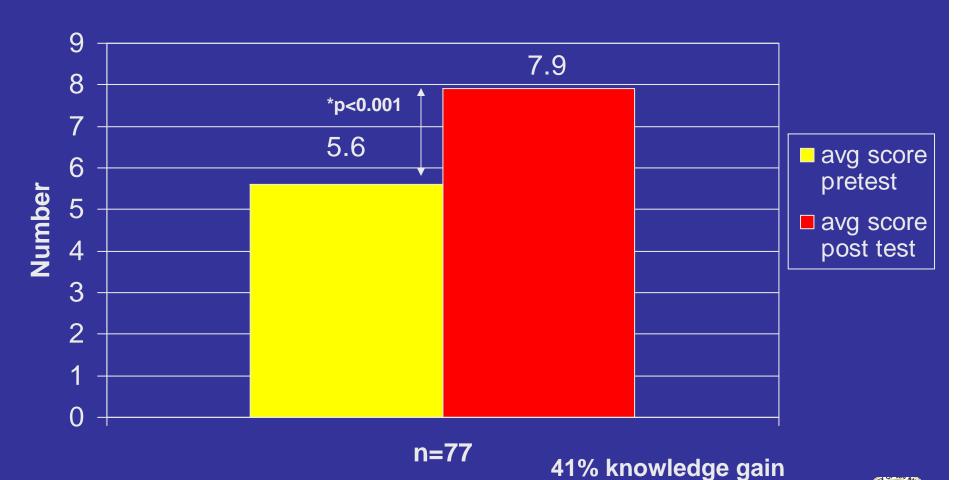


Note: Includes 8 Meth and Youth trainings

TO LOS AND A CONTROL OF LOS AN

#### **Meth Inside Out DVD**

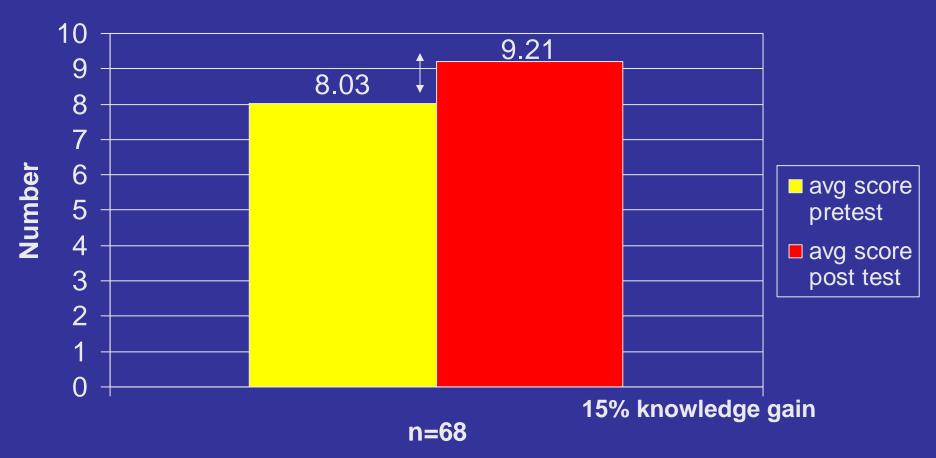
#### Average scores between pre-and post-tests



Note: Includes 7 DVD trainings

## **Meth and Women Trainings**

#### Average scores between pre-and post-tests



Note: Includes 2 Women and Meth trainings



#### **Summary: Pre/Post Tests**

- At sites conducting trainings, there was a significant knowledge gain among participants who attended both trainings
- Race/Ethnicity of participants at trainings tended to reflect target populations of each respective SPA

#### Training/Education and TA: What We Know

- Huge need for information on this unique drug for all groups including providers, front-line staff, community, users, friends and family
  - Mental health considerations (dual diagnosis)
  - Sexual compulsivity
  - Domestic violence
  - Sexual risk
  - Sexual abuse
  - Weight issues
- Technical assistance
  - Critical in order to ensure skills learned are being implemented in real time

# Evaluation

#### **Evaluation**

- UCLA Integrated Substance Abuse Program (ISAP) is conducting the evaluation component for young women which includes:
  - Total number of meth-specific admissions and level of service received
  - Days sober while in treatment (including outpatient)
- Pre and post assessments from the 3 ADPA trainings conducted with the women treatment providers (to be shared at next meeting)