# Community Convening on Crystal Meth

Mario J. Pérez, Director

### Office of AIDS Programs and Policy County of Los Angeles, Department of Public Health



Act Now Against Meth Coalition April 17, 2007

### Overview

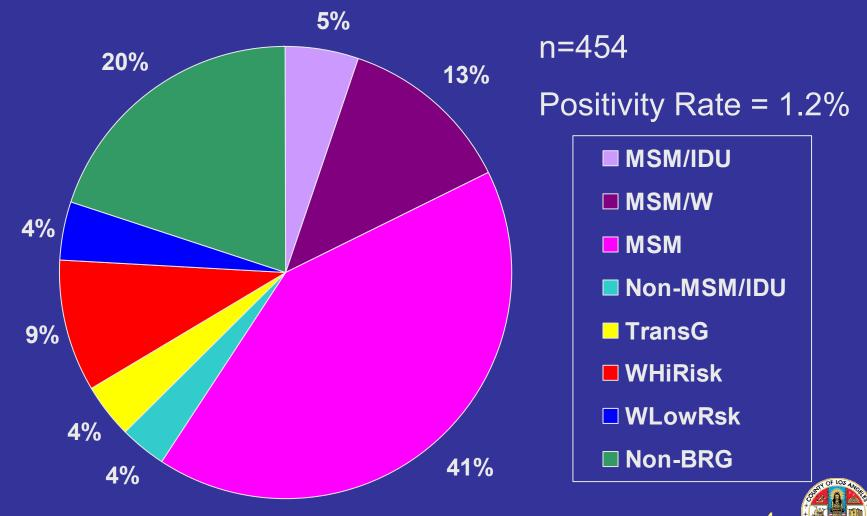
- Background on Meth & HIV
  HIV Counseling and Testing Data
  - HIV New Positives by Prioritized Behavioral Risk Groups (BRGs)
  - Meth Users by BRG
  - HIV New Positives by Meth Use
  - Meth Users by Race
  - Meth Users by Age
- Implications for an HIV Prevention Response
- OAPP's Response
- Next Steps
- Community Leadership



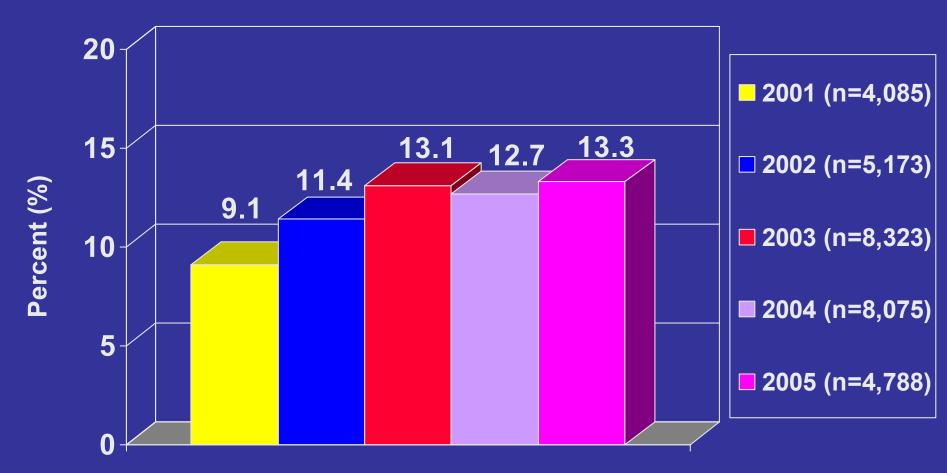
What We Know About Crystal Meth, Sex & HIV Among Men Who Have Sex with Men (MSM)

- Highly associated with risky sexual behaviors (decreased condom use, multiple sex partners)
- Poor adherence to HIV medication among HIV positive individuals compromises health
- Drug holidays and party lifestyle further destroys immune system and overall health
- 1 out of 10 gay men in LAC have used meth within the last 6 months
- Meth using MSM are between 2-3 times more likely to be HIV+ than MSM who don't use meth

All New HIV Positives by Behavioral Risk Group

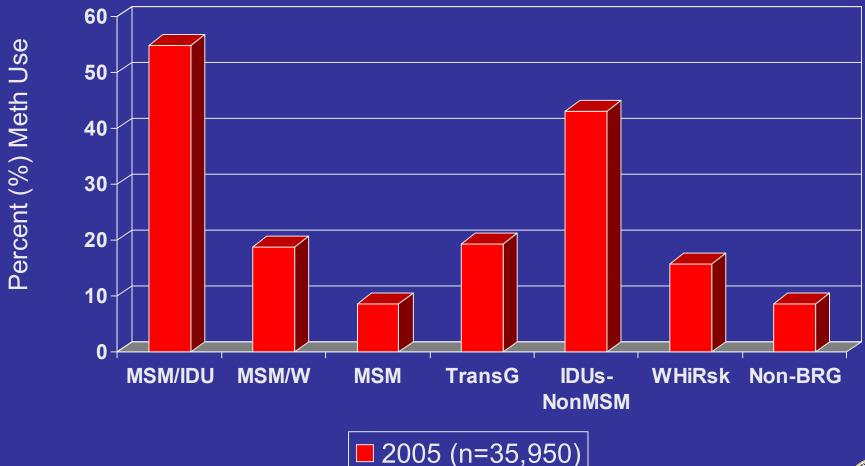


#### Meth Use Among all Tests



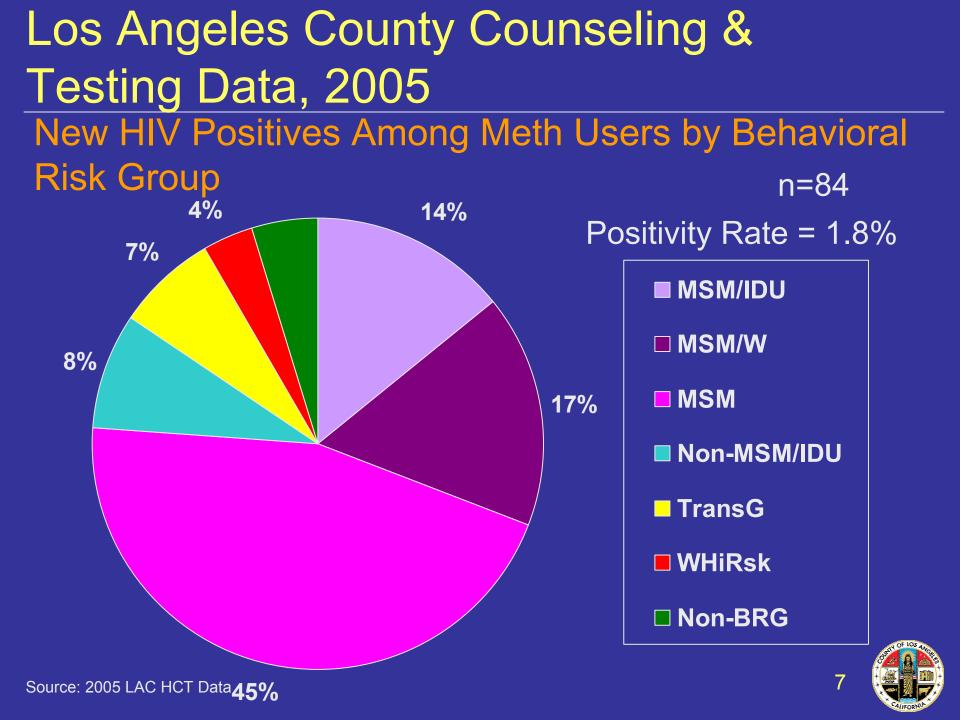


Meth Use Among Behavioral Risk Groups

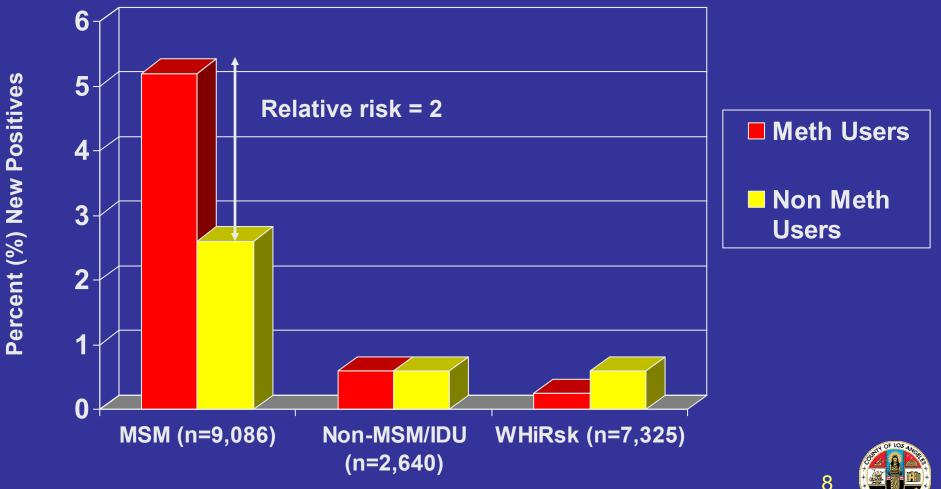




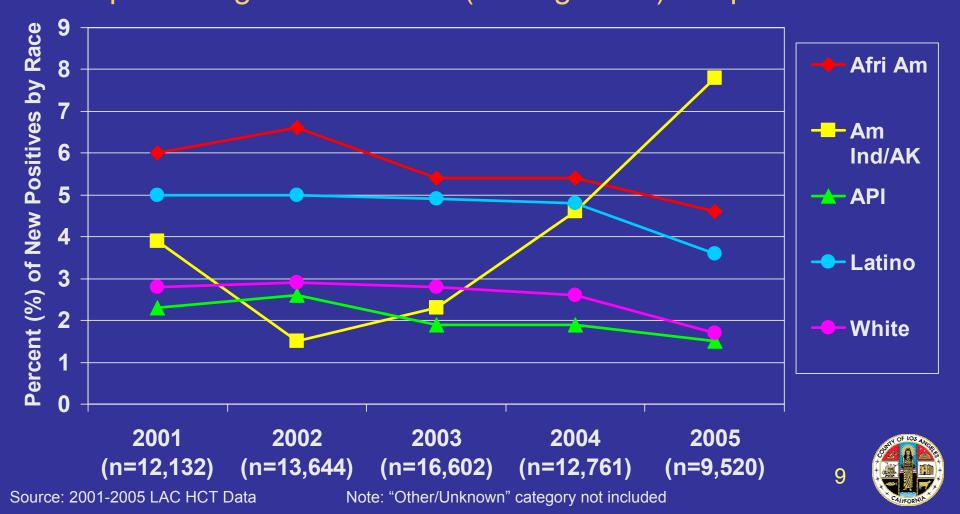
6



New HIV Positive Meth Users vs. New HIV Positive Non-Meth Users



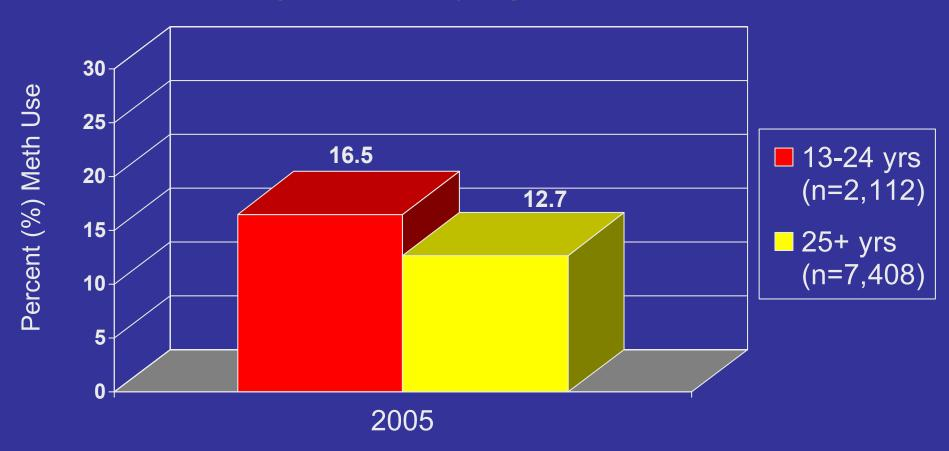
HIV prevalence Among MSM by Race What percentage of each race (among MSM) are positive?



#### Meth Use Among all MSM by Race What percentages of each race (among MSM) are using?

25 Percent (%) of Meth Use by Race Afr Am 20 ---- Am Ind/AK 15 10 5 White 0 2001 2003 2004 2002 2005 (n=12,132)(n=13,644) (n=16,602) (n=12,761) (n=9,520) 10 Note: "Other/Unknown" category not included Source: 2001-2005 LAC HCT Data

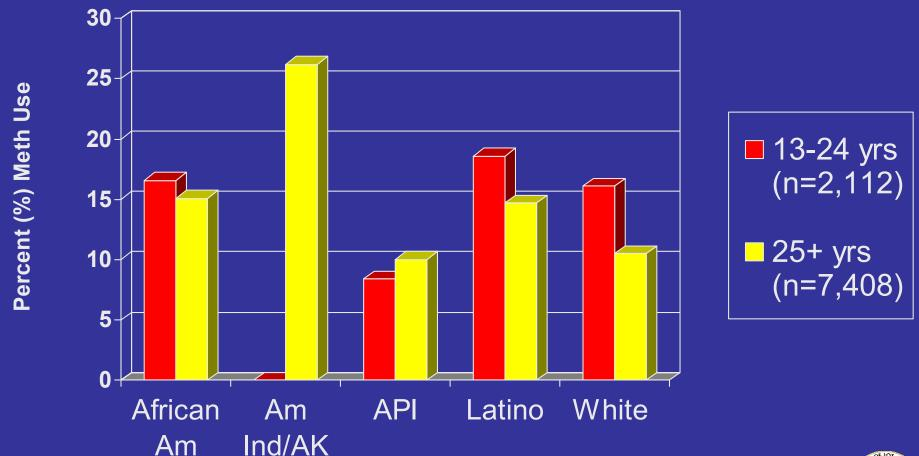
Meth Use Among all MSM by Age





11

Meth Use Among all MSM by Age and by Race





Source: 2005 LAC HCT Data

Note: "Unknown/Other" category not included

### Implications for an HIV Prevention Response

 HIV prevention efforts should specifically target MSM due to high HIV positivity rates among this population that are using meth

Any interaction that MSM have within the healthcare system should be used to discuss HIV risk and meth use

Understand overlapping risk factors for MSM

Prevention efforts should address use of internet partnering (PnP) by MSM



### **OAPP's Response**

 Conducted Crystal Meth Situational Assessment (2005) to gain a deeper understanding of the issues surrounding crystal meth use among MSM in LAC

- HIV Prevention Planning Committee
  - Convened Meth WorkGroup
  - Recommendations added to HIV Prevention Plan as Addendum
  - HIV Prevention Plan 2009-2013: Comprehensive section on meth



## OAPP's Response (con't)

 Funded 3 new HIV and Crystal Meth Prevention Programs (for MSM)

- LA Gay and Lesbian Center
- CA State Long Beach

 Van Ness Recovery House
 Increased funding to expand services of 2 current HIV and Crystal Meth Prevention Programs (for MSM and family/friends)

APLA

CA Drug Consultants



## OAPP's Response (con't)

 Collaboration/support for continuing research efforts examining evidence based prevention and treatment strategies

 Project Tech Support (research partnership with Van Ness Prevention Division/UCLA)

 CDC-funded grant targeting out-of-treatment meth-using MSM



## Next Steps (OAPP)

- Continue to monitor trends in populations at risk (e.g. YMSM of color) to best align services
  - Coordinated Joint Needs Assessment: Data will be available by August 2007
- Examine opportunities for programming for women & adolescents in context of HIV (PPC)
- Commitment to integration of County health services



### Community Leadership/Ownership

 Actively raise awareness in your community about meth use

 Be familiar with signs of use to identify problems among friends & family

Encourage users to seek help

 Work to change the community norm around acceptance of meth



For Additional Information:

Jane Rohde, Research Specialist

Office of AIDS Programs and Policy (OAPP) 600 South Commonwealth Ave., 6<sup>th</sup> Floor Los Angeles, California 90005

> Phone: (213) 351-8131 Fax: (213) 738-0825 jrohde@ph.lacounty.gov



