## HIV Care and Treatment Service Utilization 2011 Year End Report

Juhua Wu, MA *Grants Manager, Office of Planning* Carlos Vega-Matos, MPA *Chief, Care Services* 

County of Los Angeles Department of Public Health Division of HIV and STD Programs

Commission on HIV May 2, 2013



#### HIV/AIDS in Los Angeles County

•	2011 Estimated number of PLWHA:	~59,500
	<ul> <li>Number of diagnosed PLWHA*</li> </ul>	43,928
	<ul> <li>Number of cases pending investigation</li> </ul>	2,800
	<ul> <li>Estimated number of undiagnosed/unaware:</li> </ul>	~12,800

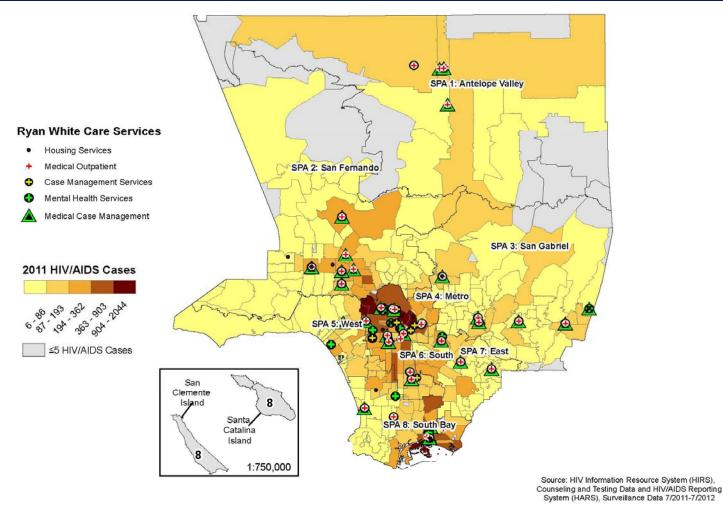
#### • PLWHA accessing DHSP-funded Services: 19,915

- 45% of diagnosed PLWHA in L.A. County
- 33% of estimated PLWHA in L.A. County

\*Los Angeles County eHARS, cases reported as of July 31, 2012, including named, coded, and pending cases.



#### Distribution of DHSP-funded Care Service Sites and HIV/AIDS Cases in LAC



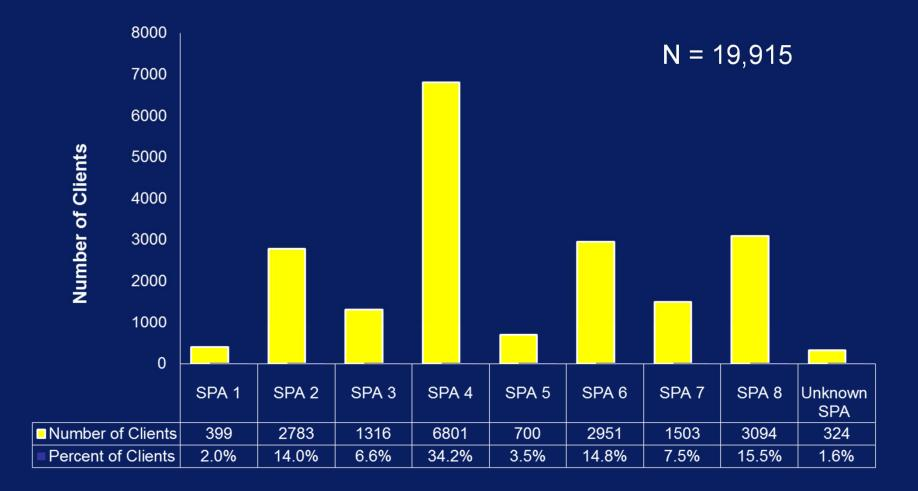
COUNTY OF LOS ANGELES Public Health

#### Total Clients Served in FY 2011

Total clients	19,915
Clients who had at least one medical visit	16,995 (85%)
New clients	2,019 (10%)



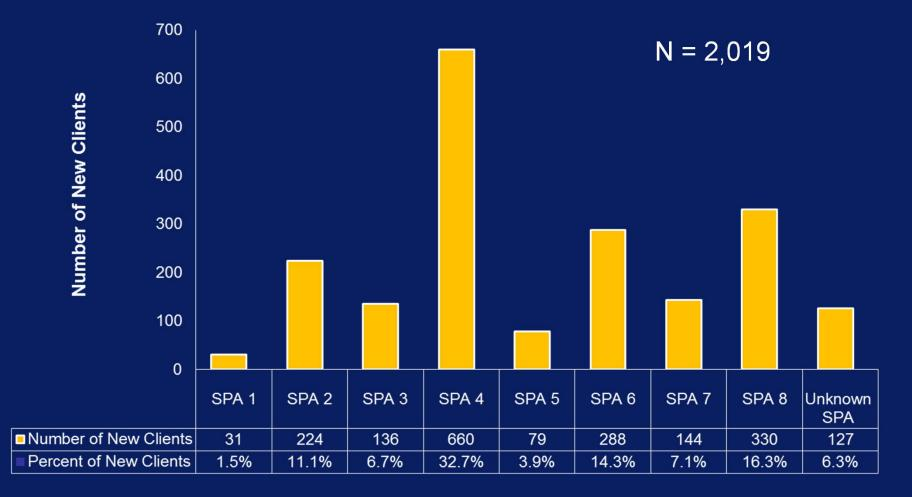
#### Client Distribution by Residence SPA



Data Source: Casewatch FY 2011 (March 2011 – February 2012)



#### Distribution of New Clients by SPA



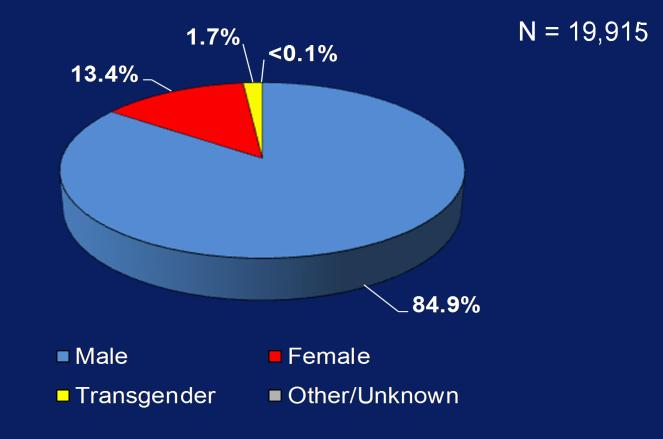
Data Source: Casewatch FY 2011 (March 2011 – February 2012)



## Client Summary



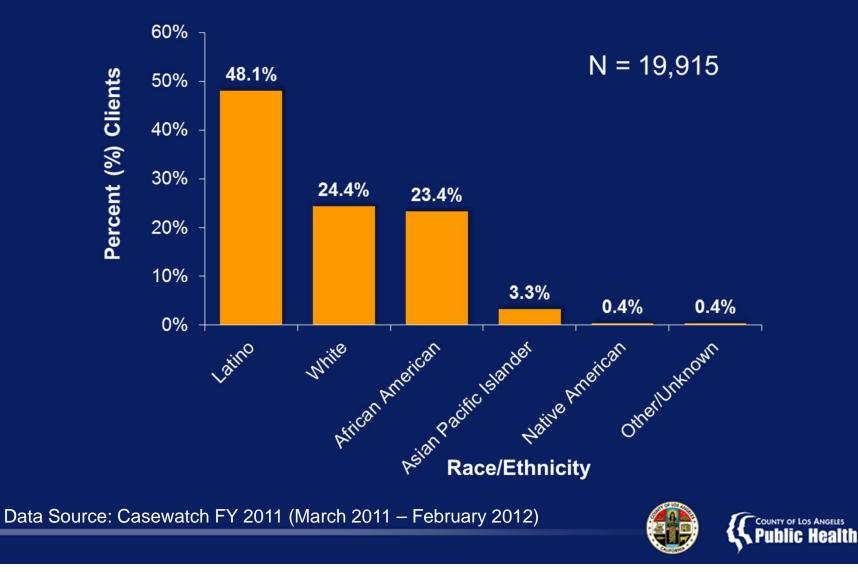
## Gender Distribution of All Ryan White Clients, FY 2011



Data Source: Casewatch FY 2011 (March 2011 – February 2012)



#### Race/Ethnicity of All Ryan White Clients FY 2011



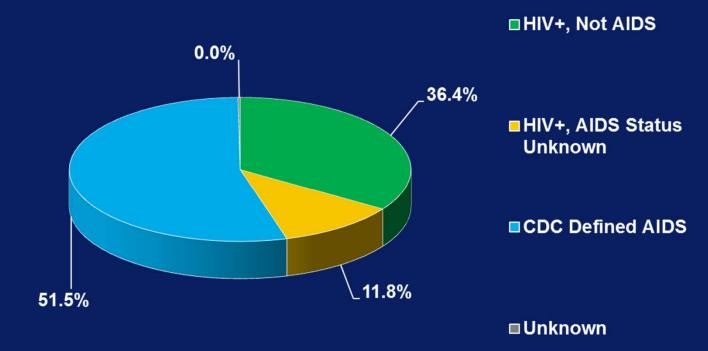
# Age Group Distribution of All Ryan White Clients, FY 2011





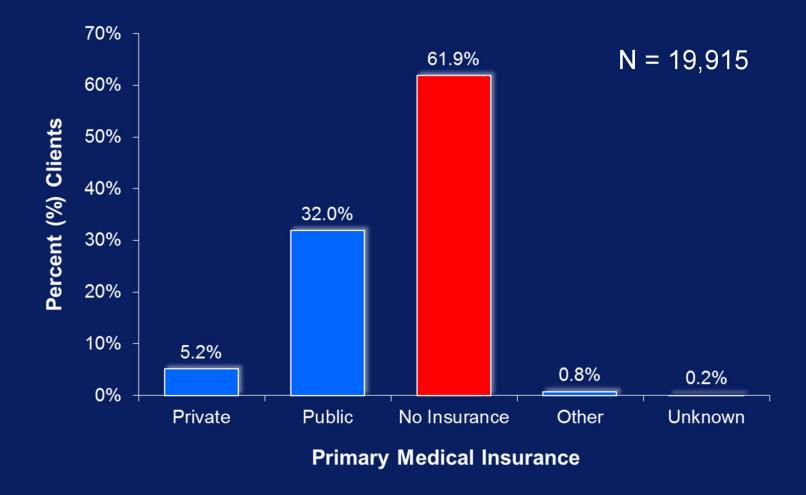
## HIV/AIDS Status of All Ryan White Clients, FY 2011

N = 19,915





## Primary Medical Insurance Status of All Ryan White Clients, FY 2011



Data Source: Casewatch FY 2011 (March 2011 – February 2012)



## Distribution of All Ryan White Clients by Federal Poverty Level, FY 2011





## Service Utilization

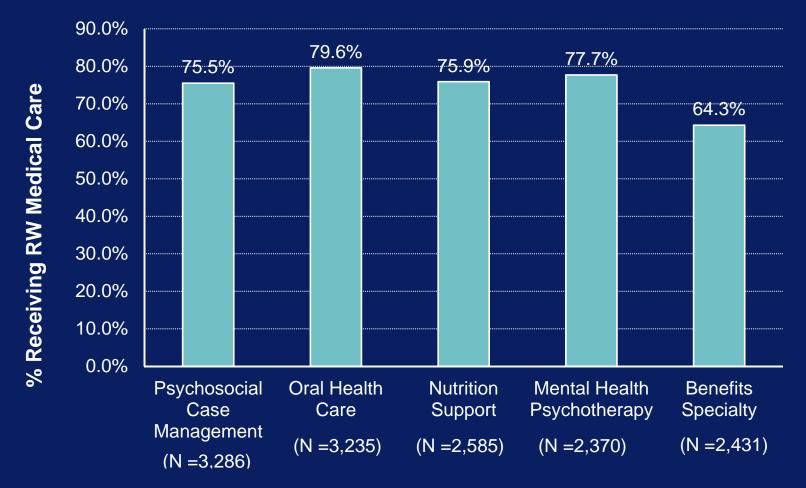


#### Service Utilization Summary

Service Category	No. Clients Served	% Clients Served
Medical Outpatient	16,995	85.3%
Psychosocial Case Management	3,286	16.5%
Oral Health Care	3,235	16.2%
Nutrition Support	2,585	13.0%
Benefits Specialty	2,431	12.2%
Mental Health Psychotherapy	2,370	11.9%
Mental Health Psychiatry	1,716	8.6%
Medical Case Management	1,248	6.3%

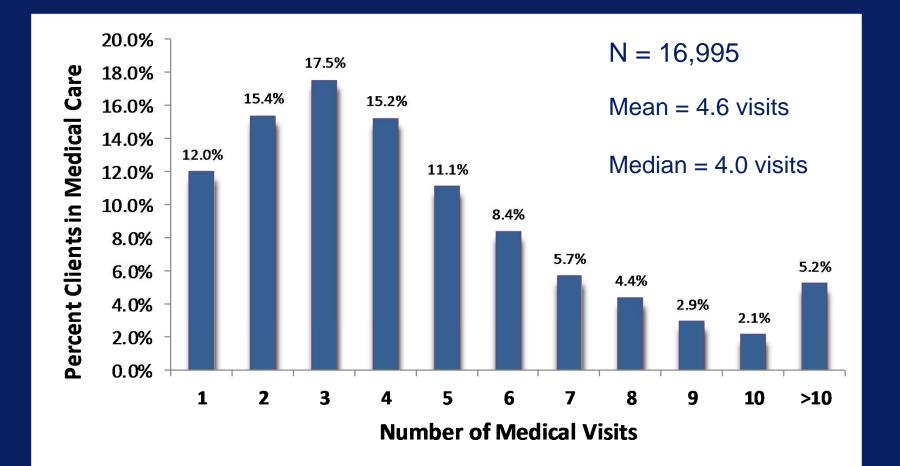


## Utilization of Medical Care For Clients in Various Ryan White Services





#### Frequency of Medical Visits





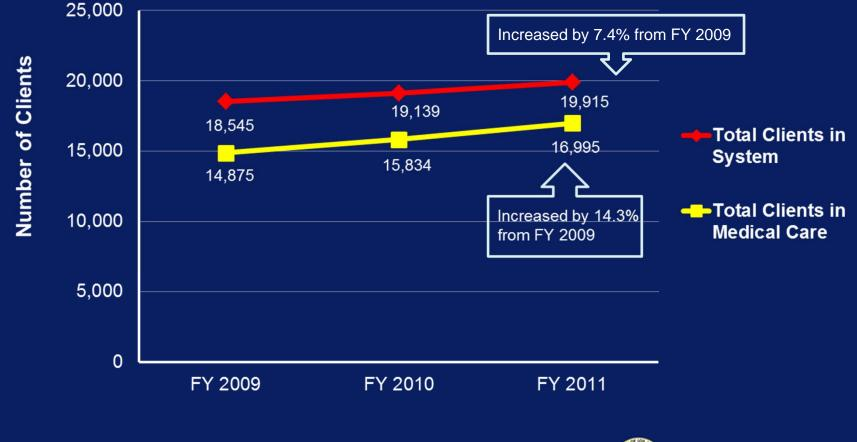
Comparisons

## FY 2009 - FY 2011



COUNTY OF LOS ANGELES Public Health

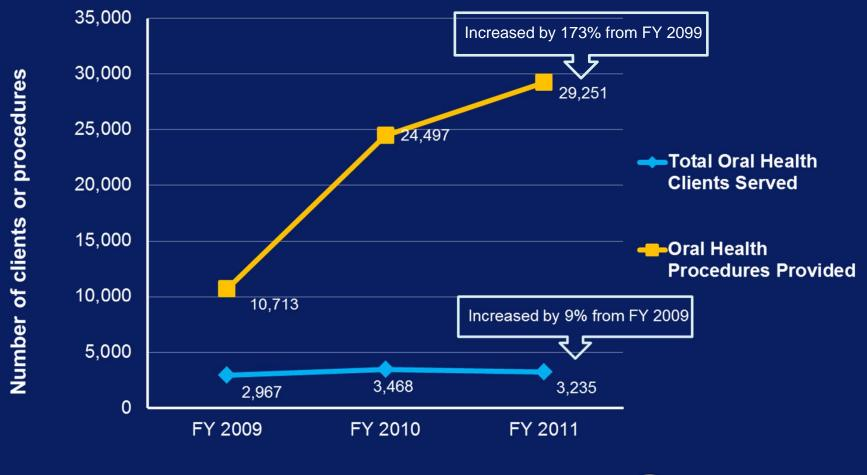
### Ryan White Clients Receiving Medical Care, FY 2009-2011



Data Source: Casewatch FY 2011 (March 2011 – February 2012)

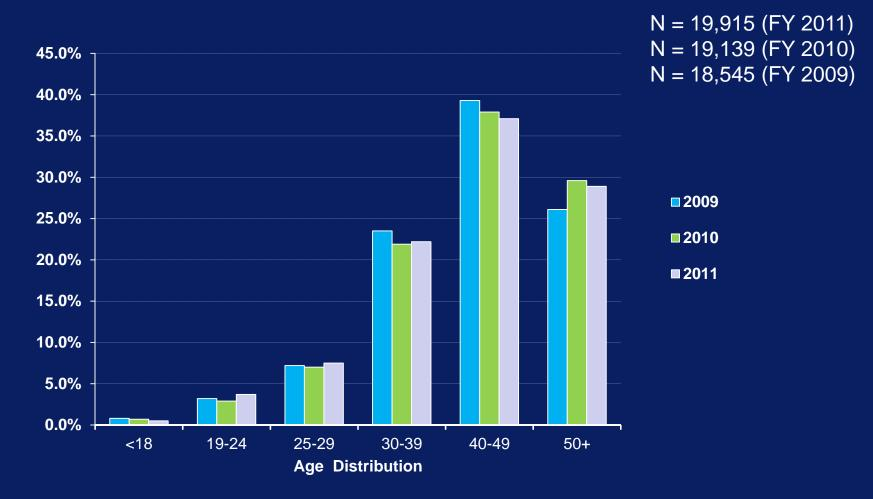


### Ryan White Clients Receiving Oral Health Care, FY 2009-2011





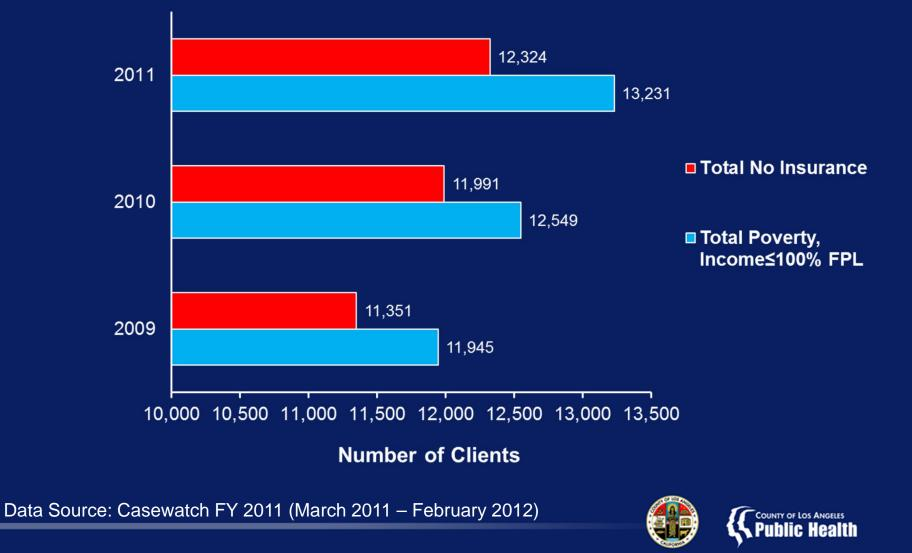
### Age Distribution of Ryan White Clients, FY 2009-2011



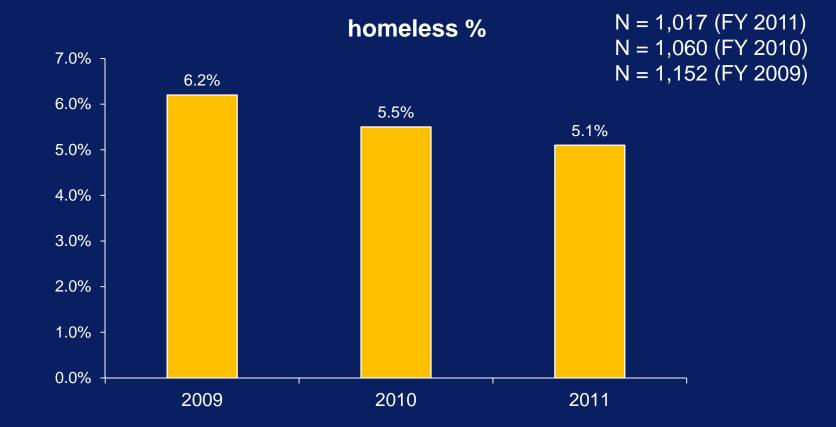
Data Source: Casewatch FY 2011 (March 2011 – February 2012)



#### Poverty and Lack of Health Insurance among Ryan White Clients, FY 2009 - 2011



### Ryan White Clients Who Were Homeless FY 2009-2011



\*Homelessness here does not include clients staying at residential, health care or correctional facilities. Data Source: Casewatch FY 2011 (March 2011 – February 2012)



#### Service Utilization Data Limitations

- Represent service utilization at a specific point in time (date of data extraction)
- Clients served and services delivered should be considered in the context of financial investment/expenditures
  - by DHSP
  - Outside of system
- Accuracy and completeness of data rely heavily on service providers data input



Division of HIV and STD Programs 600 South Commonwealth Ave., 10<sup>th</sup> Floor Los Angeles, CA 90005 Phone (213) 351-8000 http://www.lapublichealth.org/aids/

