# INFLUENZA WATCH

Influenza and Related Disease Updates for Los Angeles County

Updated: 10JAN2020 MMWR week: 1 Ending on: 1/4/2020 Season: 2019-2020

### This week at a glance

**Activity:** The rate of emergency-department visits for influenza-like illness (ED-ILI) decreased in week 1, but remains elevated (Page 2). The sharpest decrease in ED-ILI visits was in 5-17 year olds.

**Severity:** The percentage of deaths attributable to pneumonia and influenza (P&I) has increased since week 52, but remains below the percentage seen in previous seasons (Page 3).

*Virology:* The percentage of specimens testing positive for influenza continues to increase (Page 4). Influenza B continues to predominate, but an increasing proportion of positive specimens are influenza A. Nationally, influenza B/Victoria was the most commonly detected virus, followed by influenza A(H1N1)pdm09.

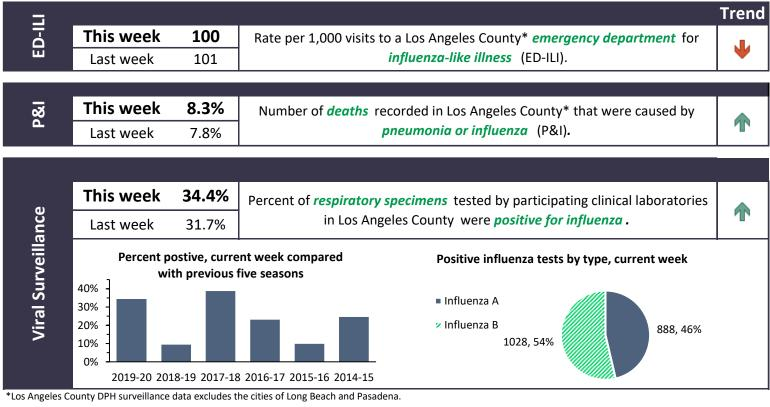
*Vaccine match and effectiveness:* Vaccine effectiveness data will not be available until mid-season. CDC conducts viral antigen testing to assess how similar circulating viral strains are to the strains included in the vaccine. To date, CDC reports the following:

100% of tested influenza A (H1N1) viruses are antigenically similar to the vaccine strain.

34% of tested influenza A (H3N2) viruses are antigenically similar to the vaccine strain.

58% of tested influenza B/Victoria viruses are antigenically similar to the vaccine strain.

100% of tested influenza B/Yamagata viruses are antigenically similar to the vaccine strain.



\*\*The influenza-surveillance period starts with MMWR week 40 and runs through week 39 of the following year. The 2019-20 season started on September 29, 2019.

Los Angeles County Department of Public Health (DPH) prepares this newsletter to summarize current influenza surveillance data in Los Angeles County. *Weekly surveillance data are preliminary and subject to change.* More information regarding methods can be found on the surveillance system specific pages of this report.

1



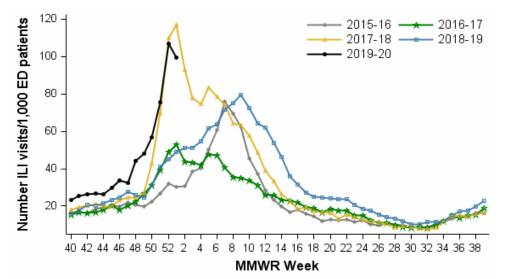
Influenza and Related Disease Updates for Los Angeles County

Updated: 10JAN2020 MMWR week: 1 Ending on: 1/4/2020 Season: 2019-2020

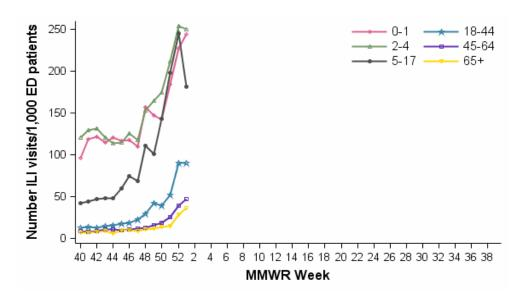
### Influenza-like illness

ACDC's Syndromic Surveillance Project monitors initial self-reported symptoms from patients presenting to participating emergency departments throughout Los Angeles County. These symptoms are categorized into different clinical syndromes according to specific code words. The syndrome of ILI includes symptoms such as: fever, congestion, sneezing, sore throat, runny nose, and cough. The proportion of ILI emergency department (ED) visits for all ages and by age group is analyzed weekly and is conducted year-round.

# Emergency department visits for influenza-like illness, per 1,000, Los Angeles County, 2015-16 through 2019-20 influenza seasons



Emergency department visits for influenza-like illness by age groups, Los Angeles County, 2019-20 influenza season



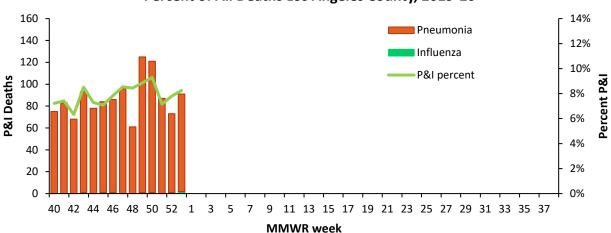


Influenza and Related Disease Updates for Los Angeles County

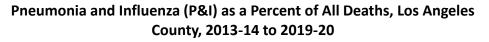
Updated: 10JAN2020 MMWR week: 1 Ending on: 1/4/2020 Season: 2019-2020

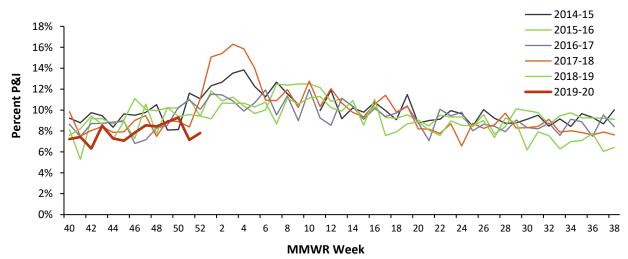
#### Pneumonia and Influenza

Each week, the Office of Health Assessment and Epidemiology at LACDPH reports the total number of death certificates received and the number of those for which pneumonia or influenza (P&I) was listed as the underlying or contributing cause of death by age group. The percentage of all deaths due to P & I is calculated and compared to previous season's data.



#### Pneumonia and Influenza (P&I) Listed As a Cause of Death, Number and Percent of All Deaths Los Angeles County, 2019-20





**Vital statistic data :**\*The reporting period is a 7-day week ending on Saturday. The number of deaths is the number of certificates received by the Office of Vital Records during the reporting period regardless of date of death. The count includes all certificates of deaths (excludes fetal deaths) occurring in the County of Los Angeles\* regardless of the residence of the deceased. As a result, many deaths included in this report are from out of county.\*Deaths that occurred in Long Beach and Pasadena are excluded. When confirmed, any influenza associated deaths are included in the death count above.

INFLUENZA WATCH

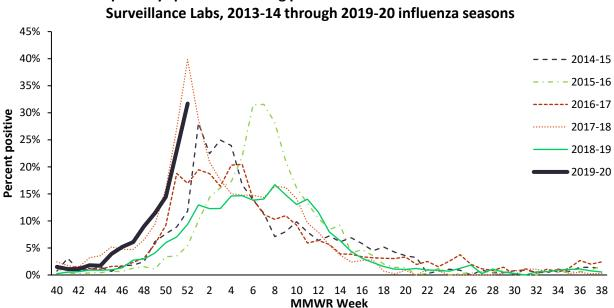
Influenza and Related Disease Updates for Los Angeles County

Updated: 10JAN2020

MMWR week: 1 Ending on: 1/4/2020 Season: 2019-2020

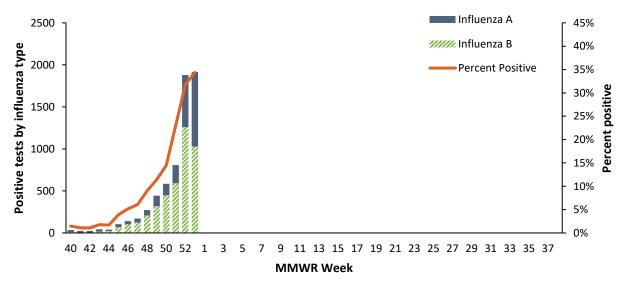
#### **Sentinel Laboratory Surveillance**

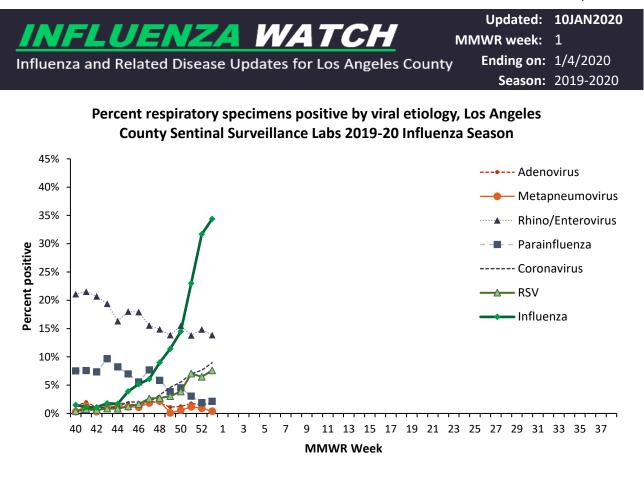
Viral surveillance data is provided by eight clinical laboratories serving hospitals and healthcare networks across Los Angeles County. Participating laboratories provide the number of positive tests and total number of specimens tested for influenza and respiratory syncytial virus. Data is reported on a weekly basis; weeks start on Sunday and end the following Saturday. Many participating laboratories also report data on other respiratory viruses.



### **Respiratory specimens testing positive for Influenza at LAC Sentinel**

**Respiratory Specimens Testing Positive for Influenza at LA County Sentinel** Surveillance Laboratories 2019-20 Season





Respiratory specimens testing positive for RSV at LA County Sentinel Laboratories, 2019-20 season

